IEC Appliance Inlet C8, Solder, PCB or Quick-connect Terminal







2570-1110

2570-2210

2570-1210

С8



70° C

See below:

Approvals and Compliances

Description

- Panel Mount :
- Splitpanel (sandwich) or snap-in version from front side
- Appliance Inlet , Pin temperature 70 °C , Protection class II
 Solder, Quick Connect or PCB Terminal

Unique Selling Proposition

- Complete approvals
- Well-priced product

Weblinks

pdf datasheet, html-datasheet, General Product Information, Distributor-Stock-Check, Accessories, Detailed request for product

Te	ch	nical	Data

Ratings IEC	2.5 A / 250 VAC; 50 Hz
Ratings UL/CSA	2.5 A / 250 VAC; 60 Hz
	7 A / 125 VAC; 60 Hz
Dielectric Strength	> 2.5 kVAC between L-N
	> 3 kVAC between L/N-PE
	(1 min/50 Hz)
Allowable Operation Tempe-	-25 °C to 70 °C
rature	
IP-Protection	from front side IP 20 acc. to IEC 60529
Insulation cover	Suitable for appliances with protection
	class II acc. to IEC 61140
Panel Thickness S	Snap-in: from 0.6 mm to 2.0 mm
	Sandwich: 1.5 mm
Material: Housing	PA6, black, UL 94V-0

appliance inlet/-outlet	C8 acc. to IEC 60320-1,
	UL 60320-1, CSA C22.2 no. 60320-1
	(for cold conditions) pin-temperature 70
	°C, 2.5 A, Protection Class II

Approvals and Compliances

Detailed information on product approvals, code requirements, usage instructions and detailed test conditions can be looked up in Details about Approvals

Approvals

The approval mark is used by the testing authorities to certify compliance with the safety requirements placed on electronic products. Approval Reference Type: 2570

Approval Logo	Certificates	Certification Body	Description
_DVE	VDE Approvals	VDE	VDE Certificate Number: 40044595
c SU °us	UL Approvals	UL	UL File Number: E96454
(W)	CQC Approvals	CQC	CCC Certificate Number: 2016180204001695

Product standards

Product standards that are referenced

Organization	Design	Standard	Description
<u>IEC</u>	Designed according to	IEC 60320-1	Appliance couplers for household and similar general purposes
(UL)	Designed according to	UL 60320-1	Standard for Attachment Plugs and Receptacles
CSA Group	Designed according to	CSA C22.2 no. 60320-1	General Use Receptacles, Attachment Plugs, and Similar Wiring Devices

Application standards

Application standards where the product can be used

Organization	Design	Standard	Description
<u>IEC</u>	Designed for applications acc.	IEC/UL 60950	IEC 60950-1 includes the basic requirements for the safety of information technologyequipment.

Compliances

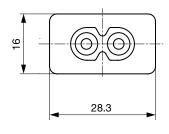
The product complies with following Guide Lines

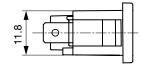
Identification	Details	Initiator	Description			
C€	CE declaration of conformity	SCHURTER AG	The CE marking declares that the product complies with the applicable requirements laid down in the harmonisation of Community legislation on its affixing in accordance with EU Regulation 765/2008.			
RoHS	RoHS	SCHURTER AG	EU Directive RoHS 2011/65/EU			
50)	China RoHS	SCHURTER AG	The law SJ / T 11363-2006 (China RoHS) has been in force since 1 March 2007. It is similar to the EU directive RoHS.			
Halogen Free #=	Halogen Free	SCHURTER AG	SCHURTER strives to offer our customers halogen free products.			
REACH	REACH	SCHURTER AG	On 1 June 2007, Regulation (EC) No 1907/2006 on the Registration, Evaluation, Authorization and Restriction of Chemicals 1 (abbreviated as "REACH") entered into force.			

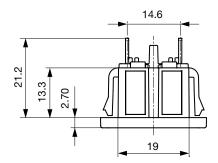
Dimensions [mm]

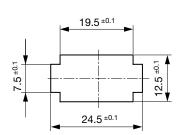
2570-1310

Snap-in mounting with quick connect terminal

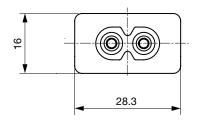


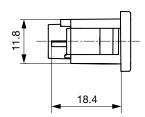


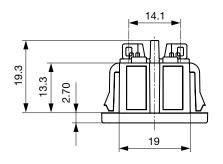


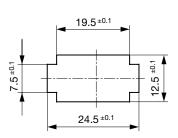


2570-1110 Snap-in mounting with quick solder terminal

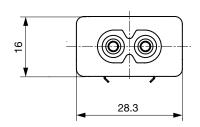


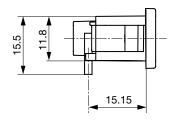


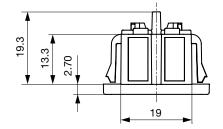


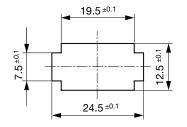


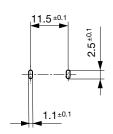
2570-1210 Snap-in mounting with PCB terminal



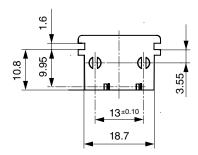


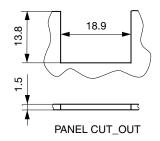


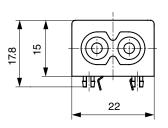


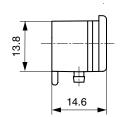


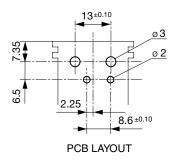
2570-2210 Sandwich mounting with PCB terminal











All Variants

Туре	Panel mounting	Panel Thickness s [mm]	Terminal	Order Number	
2570-1110	Snap-in	0.6 - 2.0	Solder terminals	4300.0102	
2570-1210	Snap-in	0.6 - 2.0	PCB terminals	4300.0103	
2570-1310	Snap-in	0.6 - 2.0	Quick connect 4.8 x 0.8 mm	4300.0105	
2570-2210	Sandwich	1.5	PCB terminals	4300.0104	

Most Popular.

Availability for all products can be searched real-time:https://www.schurter.com/en/Stock-Check/Stock-Check-SCHURTER

Packaging unit

100 Pcs

Mating Outlets/Connectors

Category / Description

Power Cord Overview complete



Cord Sets 2.5 A, IEC Connector, Black, 2.0 m, H03WH2-F 2x0.75mm2, Connector IEC C7, 001500 mm, H03WH2-F2G0.75, black

Cord Sets 2.5 A, IEC Connector, Black, 4.0 m, H03WH2-F2x0,75mm2, Connector IEC C7, 001500 mm, H05WH2-F260.75, black

Power Cord further types to 2570

6013.0474

6013.0478



Power Supply Cord Overview complete

Cord Sets 2.5 A, North America, Black, 2.0 m, SVT 2x18AWG, Connector IEC C7, 002500 mm, NISPT-2, black 6010.5274 Cord Sets 2.5 A, North America, Black, 4.0 m, SVT 2x18AWG, Connector IEC C7, 002500 mm, NISPT-2, black 6010.5278

Power Supply Cord further types to 2570

Connectors