QC7A Series

5x7 4-Pad SMD Quartz Crystal Unit

Features

- Low in height, suitable for thin equipment
- Ceramic package and metal lid assures high reliability
- Tight tolerance and stability available

Applications

- High density applications
- Modem, communication and test equipment
- PMCIA, wireless applications
- Automotive applications

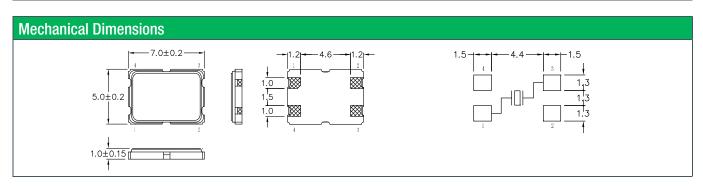




General Specifications				
Frequency Range		6.000 to 150.000MHz		
Mode of Oscillation Fundamental		6.000 to 48.000MHz		
	Third Overtone	40.000 to 150.000MHz		
Frenquency Tolerance at 25°C		±10 to ±30ppm (±30ppm standard)		
Frequency Stability over Temperature Range		See Stability vs. Temperature Table		
Storage Temperature		-55 to +125°C		
Aging per Year		±3ppm max.		
Load Capacitance C _L		10 to 32pF and Series Resonance		
Shunt Capacitance C ₀		7.0pF max.		
Equivalent Series Resistance (ESR)		See ESR Table		
Drive Level		100μW typ.		
Insulation Resistance (M Ω)		500 at 100Vdc ±15Vdc		

Equivalent Series Resistance (ESR)					
Frequency Range - MHz	Ω max.	Mode of Operation			
6.000 to 10.000	110	Fundamental			
10.100 to 12.000	60				
12.100 to 20.000	45				
20.100 to 48.000	30				
40.000 to 150.000	60	Third Overtone			

Frequency Stability vs. Temperature					
Operating Temperature	±10ppm	±20ppm	±30ppm	±50ppm	±100ppm
-20 to +70°C	0	0	0	0	0
-40 to +85°C	0*	0	•	0	0
-40 to +105°C	-	-	-	0	0
-40 to +125°C	-	-	-	-	0
*Operating Temperature -30 to +85°C • standard • available of the standard • available				standard O available	

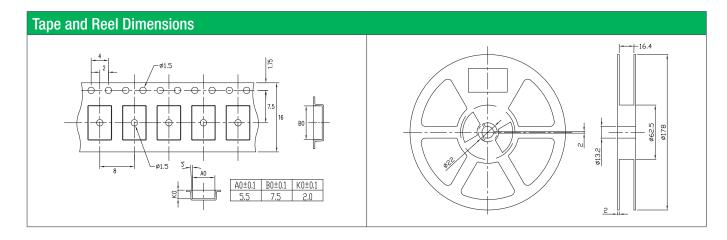


i di titu	Part Numbering Guide								
Qantek Code	Package	Nominal Frequency (in MHz)	Vibration Mode	Load Capacitance	Operating Temperature Range	Frequency Tolerance	Frequency Stability	Automotive Indicator	Packaging
Q = Qantek	C7A = 5x7 4-Pad SMD	7 digits including the decimal point (f.ie. 12.0000)	F = AT-Fund	S = Series 08 = 8pF 12 = 12pF 18 = 18pF 20 = 20pF etc.	A = -20 to +70°C B = -40 to +85°C C = -40 to +105°C D = -40 to +125°C	1 = ±10ppm 2 = ±20ppm 3 = ±30ppm 5 = ±50ppm 0 = ±100ppm	1 = ±10ppm 2 = ±20ppm 3 = ±30ppm 5 = ±50ppm 0 = ±100ppm	A = AEC-Q200	M = 250pcs Tape&Reel R = 1000pcs Tape&Reel



QANTEK Technology Corporation

Phone: +1 877-227-0440 (tollfree) www.qantek.com Fax: +1 877-227-0440 (tollfree) info@qantek.com



Marking Code Guide

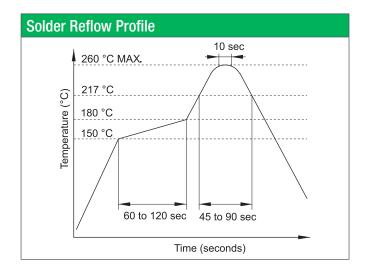
Contains frequency, Qantek manufacturing code, production code (month and year) and load capacitance.

Month Codes				
January	А	July	G	
February	В	August	Н	
March	С	September	1	
April	D	October	J	
May	Е	November	K	
June	F	December	L	

Year Codes					
2010	0	2011	1	2012	2
2013	3	2014	4	2015	5

Load Capacitance Code in pF					
pF	PN Code	pF	PN Code		
12	Α	20	F		
18	В	22	G		
8	С	30	Н		
10	D	32	I		
16	Е	S	S		

Example: First Line: 12.000 (Frequency) Second Line: QA1A (Qantek - January - 2011 - 12 pF)



Environmental Specifications			
Mechanical Shock	MIL-STD-202, Method 213, C		
Vibration	MIL-STD-202, Method 201 & 204		
Thermal Cycle	MIL-STD, Method 1010, B		
Gross Leak	MIL-STD-202, Method 112		
Fine Leak	MIL-STD-202, Method 112		

All specifications are subject to change without notice.



Phone: +1 877-227-0440 (tollfree) www.qantek.com Fax: +1 877-227-0440 (tollfree) info@qantek.com