multicomp PRO

RoHS

Compliant



Features:

- Low cost
- · Diffused junction
- Low leakage
- Low forward voltage drop
- High current capability
- Easily cleaned with Freon, Alcohol, Isopropanol and similar solvents

Mechanical Data:

Case	: JEDEC DO-41
Case Material	: Molded Plastic
Terminals	: Axial lead, solderable per MIL- STD-202, Method 208
Polarity	: Colour band denotes cathode
Weight	: 0.012 ounces, 0.34 grams
Mounting position	: Any

Max. Ratings and Electrical Characteristics @TA = 25°C unless otherwise specified

Single phase, half wave, 60Hz, resistive or inductive load. For capacitive load, derate current by 20%.

Characteristic	Symbol	1N4001	1N4002	1N4003	1N4004	1N4005	1N4006	1N4007	Unit
Max. Recurrent peak reverse voltage	Vrrm	50	100	200	400	600	800	1,000	V
Max. RMS voltage	VRMS	35	70	140	280	420	560	700	V
Max. DC blocking voltage	VDC	50	100	200	400	600	800	1,000	V
Max. average forward rectified current 9.5mm lead lengths, @ TA = 75°C	lf(AV)	1						А	
Peak forward surge current 8.3ms single half-sine-wave superimposed on rated load @ TJ = 125°C	IFSM				40				А
Max. instantaneous forward voltage @ 1.0 A	VF	1						V	
Max. reverse current @ T _A = 25°C at rated DC blocking voltage @ T _A = 100°C	lr				5 50				μA
Typical junction capacitance (Note1)	CJ	15					pF		
Typical junction capacitance (Note2)	Reja	50					°C/W		
Operating junction temperature range	TJ	-55 to +150						°C	
Storage temperature range	Тѕтс	-55 to +150						°C	

Note:

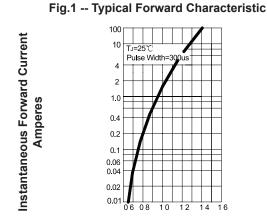
1. Measured at 1MHz and applied reverse voltage of 4V DC.

2. Thermal resistance from junction to ambient.

Newark.com/multicomp-pro Farnell.com/multicomp-pro Element14.com/multicomp-pro

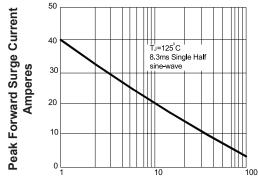


Ratings And Characteristic Curves



Instantaneous Forward Voltage, Volts





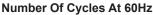
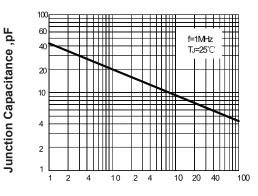
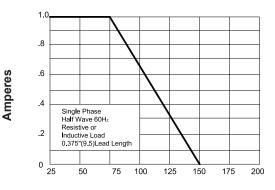


Fig.2 -- Typical Junction Capacitance



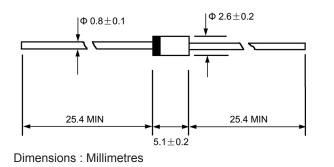
Reverse Voltage, Volts

Fig.4 -- Forward Derating Curve



Ambient Temperature, °C

DO - 41



Part Number Table

Description	Part Number		
Plastic Silicon Rectifiers	1N4001-1N4007		

Important Notice : This data sheet and its contents (the "Information") belong to the members of the AVNET group of companies (the "Group") or are licensed to it. No licence is granted for the use of it other than for information purposes in connection with the products to which it relates. No licence of any intellectual property rights is granted. The Information is subject to change without notice and replaces all data sheets previously supplied. The Information supplied is believed to be accurate but the Group assumes no responsibility for its accuracy or completeness. any error in or omission from it or for any use made of it. Users of this data sheet should check for themselves the Information and the suitability of the products for their purpose and not make any assumptions based on information included or omitted. Liability for loss or damage resulting from any reliance on the Information or use of it (including liability resulting from negligence or where the Group was aware of the possibility of such loss or damage arising) is excluded. This will not operate to limit or restrict the Group's liability for death or personal injury resulting from its negligence. Multicomp Pro is the registered trademark of Premier Farnell Limited 2019.

Average Forward Current

Newark.com/multicomp-pro Farnell.com/multicomp-pro Element14.com/multicomp-pro

