

SPECIFICATION

Part No. : **AP.25F.07.0078A**

Product Name : 25mm Two Stage GPS/GALILEO Active Patch

Antenna Module with front-end Saw Filter

Features : Industry leading GPS antenna performance

25mm*25mm*8mm (Ground Plane)

78mm Ø1.13 I-PEX MHFI (U.FL)

28dB LNA

Wide Input Voltage 1.8V to 5.5V

Low Power Consumption

ROHS Compliant



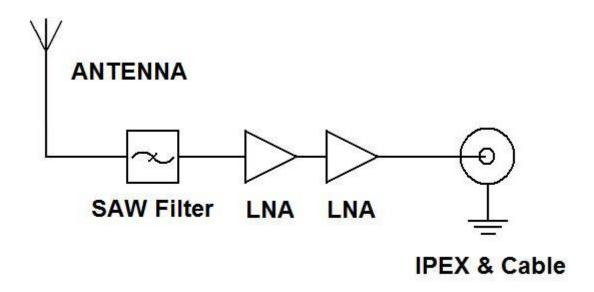


1. Introduction

The AP.25F has been designed specifically for embedded (inside device) integration with GPS /GALILEO receiver modules where there is a GSM transmitter nearby and risk of interference and saturation.

The AP.25F combines a 25*25*4mm advanced low profile ceramic patch antenna with a two stage LNA and a front-end SAW filter, with ultra thin coaxial cable.

Taoglas active antenna modules utilise XtremeGain[™] technology for the highest sensitivity in the industry. The AP.25F consists of 2 functional blocks – the LNA and also the patch antenna.



The AP.25F has a SAW filter on the front of it. The main use of the AP.25F would be for small devices where the GSM transmitter is close to the GPS/GALILEO antenna, it helps avoid burn-out of the LNA or the module due to interference from the GSM transmitter at out band frequencies.



2. Specification

2.1. Patch Antenna

Parameter	Specification
Frequency	1575.42 ± 1.023MHz
Gain @ Zenith	+2.0 dBic Typ. @ Zenith
Polarization	RHCP
Axial Ratio	3.0dB max. @Zenith
Patch Dimension	25*25*4mm

2.2. LNA

Parameter		Specification	
Frequency	1575.42 ± 1.023MHz		
	F0=1575.42MHz		
		F0±30MHz 5dB min.	
Outer Band		F0±50MHz 20dB min.	
Attenuation		F0±100MHz 25dB min.	
Output Impedance		50Ω	
Output VSWR		2.0 Max	
Pout at 1dB Gain	Typ2dBm		
Compression point	Min6dBm		
LNA Gain, Power Consumption and Noise Figure			
	LNA Gain	Power Consumptio (mA)	Noise Figure
Voltage	(Typ)	Тур	Тур
Min. 1.8V	23dB	Min. 3mA - Max. 10mA	2.7dB
Typ. 3.0V	28dB	Min. 8mA – Max. 20mA	3.0dB
Max. 5.5V	30dB	Min. 30mA - Max. 40mA	3.7dB
Min. 1.8V Typ. 3.0V	(Typ) 23dB 28dB	Typ Min. 3mA - Max. 10mA Min. 8mA - Max. 20mA	Typ 2.7dB 3.0dB



2.3. Cable* & Connector

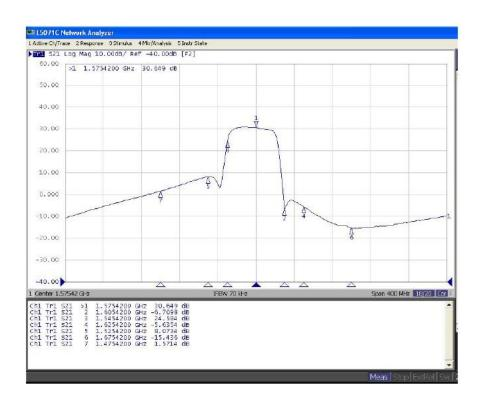
Parameter	Specification
RF Cable	Coaxial Cable \emptyset 1.13 \pm 0.1mm, length 80 \pm 2.0mm
Connector	IPEX MHFI (U.FL)

2.4. Total Specification (through Antenna, LNA, Cable and Connector)

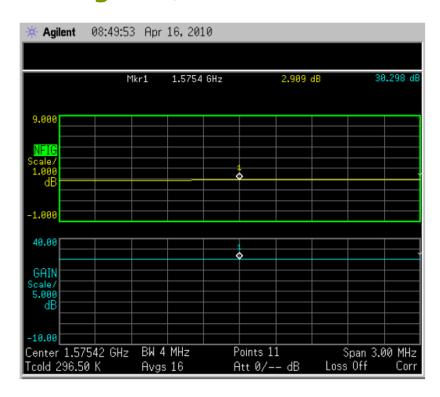
Parameter	Specification
Frequency	1575.42 ± 1.023MHz
Gain	At 3V: 30 ± 3dBi
Output Impedance	50Ω
Polarization	RHCP
Output VSWR	Max 2.0
Operation Temperature	-40°C to + 85°C
Storage Temperature	-40°C to + 85°C
Relative Humidity	40% to 95%
Input Voltage	Min:1.8V Typ. 3.0V Max:5V
Antenna	25*25*8mm



3. LNA Gain and Out Band Rejection @3.0V

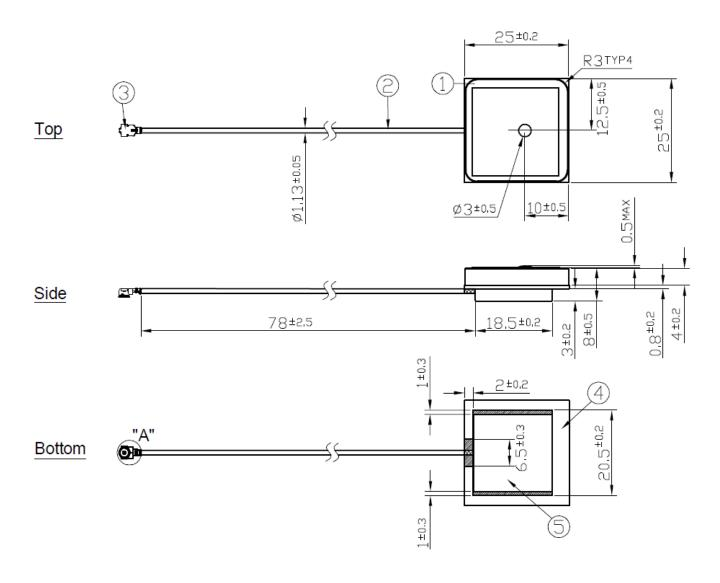


4. LNA Noise Figure @3.0V





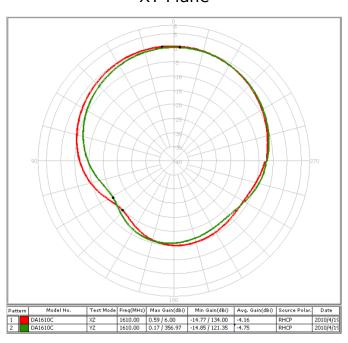
5. Mechanical Drawing (Unit: mm)



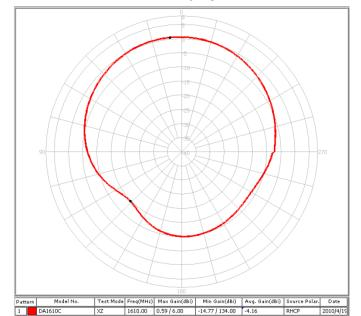


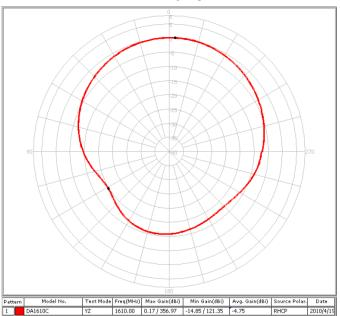
6. Radiation Patterns











Taoglas makes no warranties based on the accuracy or completeness of the contents of this document and reserves the right to make changes to specifications and product descriptions at any time without notice. Taoglas reserves all rights to this document and the information contained herein.

Reproduction, use or disclosure to third parties without express permission is strictly prohibited.

Copyright © Taoglas Ltd.