





## NRG: Solid state relays with real-time monitoring



# Solid state relays with a fieldbus interface

In order for machine builders to make informed decisions, solve urgent problems on short notice and develop machines that are more autonomous, data from the various components within the machine needs to be collected and analysed. The **NRG** has been developed to fit this purpose since data from each solid state relay is accessible through a fieldbus interface (Modbus RTU).

The RG series of solid state relays (SSRs) has evolved to integrate additional monitoring and a communciaton interface to allow read out of variables from each solid state relay in the machine. The communication between the machine controller or PLC and the RG solid state relays is facilitated by an NRG controller.





## Improves machine uptime and reduces maintenance costs

#### The NRG system

The NRG is a system consisting of one or more BUS chains that communicate with the machine controller (or PLC) through ModBus RTU over an RS485 interface.

- Maximum 247 BUS chains
- 1 BUS chain = minimum 1 NRG Controller maximum 48 NRG Solid State Relays

Through the NRG it is possible to read out variables such as current, voltage, frequency, power, energy consumption and SSR running hours. Diagnostic information is also accessible from each SSR. The SSRs in the NRG system are controlled with a DC voltage signal.



UR, CSA only for RGS..N (version without integrated heatsink)

## NRG BUS chain



Switches



## **Applications**

The NRG is the ideal solution for heating applications where realiability and precision maintenance of temperature is crucial to the quality of the end product.

- Plastic injection machines
- PET blow moulding machines
- Packaging machines
- Semiconductor manufacturing machinery
- Glass tempering machines



## **Benefits**

- Onboard fieldbus interface:
  Enables integration in Industry 4.0 machinery. Solid state relay parameters and diagnostic data are accessible through Modbus RTU over an RS485 interface
- Reduced maintenace costs and downtime: Real-time data can be utilised for prevention of machine stoppages during operation (preventive maintenance)

#### • High quality of end products:

Through real-time monitoring the machine controller can make timely decisions for optimal temperature process control thus ensuring low or no scrap

#### • Reduced efforts in troubleshooting:

A number of faults can be distinguished to facilitiate and reduce troubleshooting time

#### • Versatile:

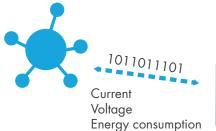
Easy integration in current machines and for retro fitting as the NRG solid state relay is switched in an identical manner to a solid state relay without a communication interface. The communication funtion and the switching function of the NRG solid state relay are independent

#### • Fast installation and set-up:

The solid state relays on the BUS are configured by an AutoConfiguration command for very fast set-up and prevention of incorrect settings

#### • Panel space savings:

The NRG solid state relays use the same compact platform of the slimline RG series. The product width is 17.8mm. For the versions with integrated heatsink this is valid up to 37 AAC @  $T_A$  40°C



Running hours







# Solid state relays with a fieldbus interface



The NRGC is the master of the BUS chain when performing actions on the respective BUS chain and a gateway for the communication between the PLC and the RG..Ns. The RG..Ns are the switching components in the NRG system. The RG..Ns integrate a communication interface to provide data of the monitored variables in real-time to the main controller (PLC). The internal BUS cables are proprietary cables that connect the NRGC to the first RG..N in the BUS chain and respective RG..Ns. The BUS terminator is plugged to the last RG..N in the BUS chain.

## Time savings in troubleshooting with the NRG series

Status registers give access to the general status of both the NRGC and RG..N. In case of an alarm condition, troubleshooting of the issue can be done very fast since the alarm type is identified.

Typical flashing sequence of the red LED for a 3 flash alarm. Example: COM error on the NRGC

## Identified alarms with the NRGC and RG..N

C	Us Us 11 12 14 - + COM NC NO	
	ALARM CONTRACT	

NRGC alarms	Flashes
Configuration error (Device mismatch, Device limit error)	2
COM error	3
BUS error	8
Internal error	9
Termination resistor error	10

Default setting for NRGC Auxiliary EMR (11, 12, 14) is in Alarm mode. This will change state when any NRGC alarm is present (unless configured otherwise).

### Flexibility with the NRG system to suit every need

\* It is possible to set a delta temperature as a pre-warning of an approaching over-temperature condition The alarm status is also indicated on each respective device by a red LED visible on the front facade. A flashing sequence is utilised to indicate the alarm type.



0.5 seconds ON, 0.5 seconds OFF with an interval of 3seconds OFF

SSR over-temperature* ON System fault 1 2 System fault 2 3 SSR short circuit 4	:5
System fault 2 3	
B	
SSR short circuit 4	
Frequency out of range**      5	
Current out of range** 6	
Voltage out of range** 7	
BUS error 8	
Internal error 9	

\*\* The default limits for frequnecy, voltage and current can be modified and adapted to the application specific needs

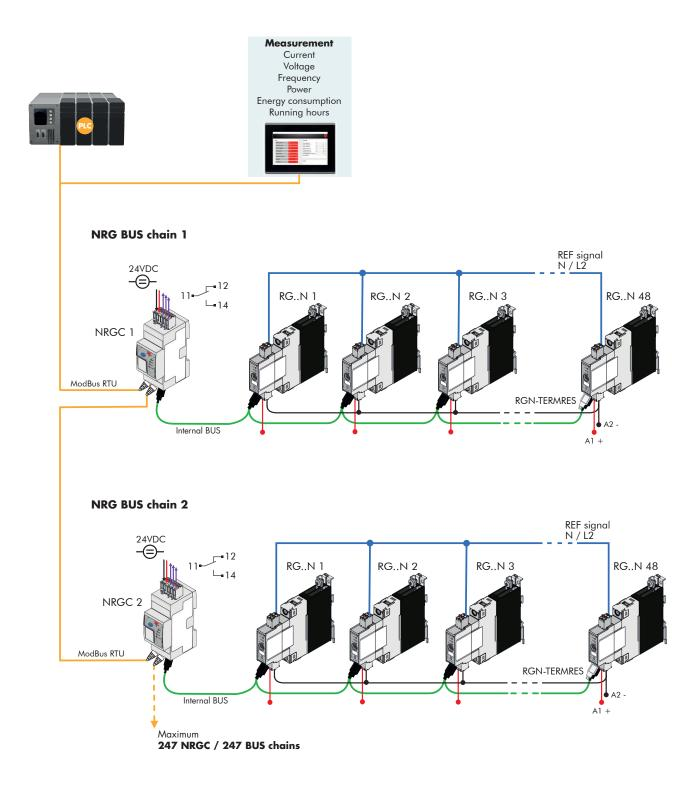




## Real-time monitoring via Modbus RTU over RS485

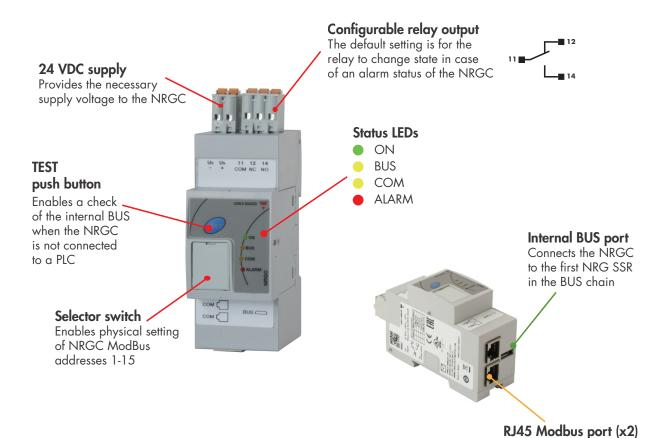
The figure below shows an illustration of a system setup for switching of heaters utilising the NRG.

The switching function is done by the RG..Ns that are controlled with a DC voltage applied to A1, A2. Communication with the solid state relays is done via the NRGC controller. The NRGC acts as a master of the system when it needs to take certain actions on the specific BUS chain, for example, when it needs to assign a valid ID to each RG..N in the BUS chain through an **AutoConfiguration**. Otherwise the NRGC is just a facilitator of the communication between the main controller and the RG..Ns.



The NRG system components

## The NRG controller - NRGC



#### **Main features**

- Modbus RTU over RS485
- Connects up to 48 RG..N solid state relays
- 24 VDC supply voltage
- 1x configurable auxiliary relay output
- Product width 35mm
- Selector switch for Modbus addresses 1-15
- TEST button for verification of the internal BUS

#### **Selection guide**

#### Reference NRGC

Note: The BUS chain terminator resistor is shipped with the NRGC.

## The NRG internal BUS cables - RCRGN..

- Proprietary cables of various lengths for the the internal BUS of the NRG
- The RCRGN connects the NRGC to the RG..Ns and respective RG..Ns
- Cables are terminated at both ends with a microUSB plug

## R

BUS connections between the NRGC and PLC or

between multiple NRGCs

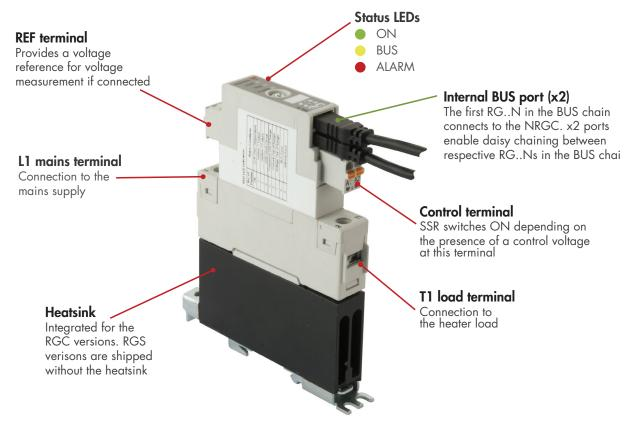
#### **Selection guide**

Length	10 cm	75 cm	150 cm	350 cm	500 cm
Cables per bag	4	1	1	1	1
Reference	RCRGN-010-2	RCRGN-075-2	RCRGN-150-2	RCRGN-350-2	RCRGN-500-2

CARLO GAVAZZI Automation Components. Specifications are subject to change without notice. Illustrations are for example only.



## The NRG solid state relay - RG..N



#### **Main features**

- 1-phase, AC zero cross switching with an RS485 interface
- Operational ratings for RGC: up to 660 VAC, 65 AAC
- Operational ratings for RGS: up to 660 VAC, 90 AAC\*
- DC control voltage range: 4-32 VDC
- $\bullet$  Product width 17.8mm up to 37 AAC, up to 70mm for 65 AAC @ T\_ 40°C
- Up to 18,000A<sup>2</sup>s for protection with Type B Miniature Circuit Breakers
- \* with external heatsink



RGC..N

## Selection guide - RGC..N

Reference	RGC1A60D25KEN	RGC1A60D32KEN	RGC1A60D32GEN	RGC1A60D42GEN	RGC1A60D62GEN
Output termination	Screw	Screw	Вох	Вох	Box
Product width	17.8 mm	17.8 mm	17.8 mm	35 mm	70 mm
<sup>2</sup> †	1800 A <sup>2</sup> s	18000 A²s	18000 A <sup>2</sup> s	18000 A²s	18000 A <sup>2</sup> s
Ratings @ T <sub>A</sub> 40°C	25 AAC	30 AAC	37 AAC	43 AAC	65 AAC

#### Selection guide - RGS..N

Ratings @ T <sub>A</sub> 40°C	50 AAC	90 AAC	90 AAC	
<sup>2</sup> t	1800 A²s	18000 A²s	18000 A <sup>2</sup> s	
Product width	17.8 mm	17.8 mm	17.8 mm	
Output termination	Screw	Screw	Box	
Reference	RGS1A60D50KEN	RGS1A60D92KEN	RGS1A60D92GEN	

Further details are available on online datasheets at www.gavazziautomation.com

CARLO GAVAZZI Automation Components. Specifications are subject to change without notice. Illustrations are for example only.

## **OUR SALES NETWORK IN EUROPE**

#### AUSTRIA

Carlo Gavazzi GmbH Ketzergasse 374, A-1230 Wien Tel: +43 1 888 4112 Fax: +43 1 889 10 53 office@carlogavazzi.at

#### BELGIUM

Carlo Gavazzi NV/SA Mechelsesteenweg 311, B-1800 Vilvoorde Tel: +32 2 257 4120 Fax: +32 2 257 41 25 sales@carlogavazzi.be

#### DENMARK

Carlo Gavazzi Handel A/S Over Hadstenvej 40, DK-8370 Hadsten Tel: +45 89 60 6100 Fax: +45 86 98 15 30 handel@gavazzi.dk

#### FINLAND

Carlo Gavazzi OY AB Ahventie, 4 B FI-02170 Espoo Tel: +358 9 756 2000 myynti@gavazzi.fi

FRANCE Carlo Gavazzi Sarl Zac de Paris Nord II, 69, rue de la Belle Etoile, F-95956 Roissy CDG Cedex

## french.team@carlogavazzi.fr

GERMANY Carlo Gavazzi GmbH Pfnorstr. 10-14 D-64293 Darmstadt Tel: +49 6151 81000 Fax: +49 6151 81 00 40 info@gavazzi.de

Tel: +33 1 49 38 98 60

Fax: +33 1 48 63 27 43

#### GREAT BRITAIN

Carlo Gavazzi UK Ltd 4.4 Frimley Business Park, Frimley, Camberley, Surrey GU16 7SG Tel: +44 1 276 854 110 Fax: +44 1 276 682 140 sales@carlogavazzi.co.uk

#### ITALY

Carlo Gavazzi SpA Via Milano 13, I-20020 Lainate Tel: +39 02 931 761 Fax: +39 02 931 763 01 info@gavazziacbu.it

#### NETHERLANDS

Carlo Gavazzi BV Wijkermeerweg 23, NL-1948 NT Beverwijk Tel: +31 251 22 9345 Fax: +31 251 22 60 55 info@carlogavazzi.nl

#### NORWAY

Carlo Gavazzi AS Melkeveien 13, N-3919 Porsgrunn Tel: +47 35 93 0800 Fax: +47 35 93 08 01 post@gavazzi.no

#### PORTUGAL

Carlo Gavazzi Lda Rua dos Jerónimos 38-B, P-1400-212 Lisboa Tel: +351 21 361 7060 Fax: +351 21 362 13 73 carlogavazzi@carlogavazzi.pt

#### SPAIN

Carlo Gavazzi SA Avda. Iparraguirre, 80-82, E-48940 Leioa (Bizkaia) Tel: +34 94 480 4037 Fax: +34 94 431 6081 gavazzi@gavazzi.es

#### SWEDEN

Carlo Gavazzi AB V:a Kyrkogatan 1, S-652 24 Karlstad Tel: +46 54 85 1125 Fax: +46 54 85 11 77 info@carlogavazzi.se

#### SWITZERLAND

Carlo Gavazzi AG Verkauf Schweiz/Vente Suisse Sumpfstrasse 3, CH-6312 Steinhausen Tel: +41 41 747 4535 Fax: +41 41 740 45 40 info@carlogavazzi.ch

## **OUR SALES NETWORK IN THE AMERICAS**

USA Carlo Gavazzi Inc. 750 Hastings Lane, Buffalo Grove, IL 60089, USA Tel: +1 847 465 6100 Fax: +1 847 465 7373 sales@carlogavazzi.com

CANADA Carlo Gavazzi Inc. 2660 Meadowvale Boulevard, Mississauga, ON L5N 6M6, Canada Tel: +1 905 542 0979

Fax: +1 905 542 22 48

gavazzi@carlogavazzi.com

#### MEXICO

Carlo Gavazzi Mexico S.A. de C.V. Calle La Montaña no. 28, Fracc. Los Pastores Naucalpan de Juárez, EDOMEX CP 53340 Tel & Fax: +52.55.5373.7042 mexicosales@carlogavazzi.com

#### BRAZIL

Carlo Gavazzi Automação Ltda Av. Francisco Matarazzo, 1752 Conj 2108 - Barra Funda - São Paulo/SP Tel: +55 11 3052 0832 Fax: +55 11 3057 1753 info@carlogavazzi.com.br

### **OUR SALES NETWORK IN ASIA AND PACIFIC**

#### SINGAPORE

Carlo Gavazzi Automation Singapore Pte. Ltd. 61 Tai Seng Avenue #05-06 Print Media Hub @ Paya Lebar iPark Singapore 534167 Tel: +65 67 466 990 Fax: +65 67 461 980 info@carlogavazzi.com.sg

MALAYSIA Carlo Gavazzi Automation (M) SDN. BHD. D12-06-G, Block D12, Pusat Perdagangan Dana 1, Jalan PJU 1A/46, 47301 Petaling Jaya, Selangor, Malaysia. Tel: +60 3 7842 7299 Fax: +60 3 7842 7399 sales@gavazzi-asia.com

#### CHINA

Carlo Gavazzi Automation (China) Co. Ltd. Unit 2308, 23/F. News Building, Block 1,1002 Middle Shennan Zhong Road, Shenzhen, China Tel: +86 755 83699500 Fax: +86 755 83699300 sales@carlogavazzi.cn

HONG KONG Carlo Gavazzi Automation Hong Kong Ltd. Unit 3 12/F Crown Industrial Bldg.,

106 How Ming St., Kwun Tong, Kowloon, Hong Kong Tel: +852 23041228 Fax: +852 23443689

## **OUR COMPETENCE CENTRES AND PRODUCTION SITES**

#### DENMARK

Carlo Gavazzi Industri A/S Hadsten

#### MALTA Carlo Gavazzi Ltd Zejtun

#### ITALY Carlo Gavazzi Controls SpA Belluno

#### LITHUANIA Uab Carlo Gavazzi Industri Kaunas Kaunas

CHINA Carlo Gavazzi Automation (Kunshan) Co., Ltd. Kunshan

## HEADQUARTERS

Carlo Gavazzi Automation SpA Via Milano, 13 I-20020 - Lainate (MI) - ITALY Tel: +39 02 931 761 info@gavazziautomation.com







www.gavazziautomation.com

**CARLO GAVAZZ** 



3822065100 - BRO NRG SERIES LONG ENG REV.01 07/18 Specifications are subject to change without notice. Illustrations are for example only