



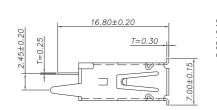
USB and IEEE 1394 connectors

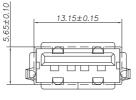


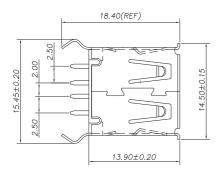
USB 2.0 chassis socket type A, upright version, for printed circuit boards

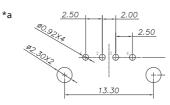


24 2410 11









Environmental conditions

Temperature range	-45 °C/+85 °C	
Materials		
Insulating body	PBT, V-0 according to UL94	
Contact spring	CuZn, gold-plated	
Housing	Steel, nickel-plated	
Mechanical data		
Mating cycles	1500	
Insertion force	≤ 35 N	
Withdrawal force	≥ 10 N	
Electrical data (at Tamb 20 °C)		
Contact resistance	≤ 30 mΩ	
Rated current	≤ 1.5 A	
Rated voltage	30 V DC	
Rated impulse voltage	500 V/60 s	
Insulation resistance	≥1GΩ	
Associated products		

 Counterparts
 C 2410 07
 C 2410 08
 C 2431

 C 2480
 C 2482
 C 2482
 C 2482

Accessories

*a printed circuit board layout





Designation	Pole Number	PU (Pieces)	MDQ (Pieces)
2410 11	4	100	500

Packaging:

in a tray