

24 24

2410 08

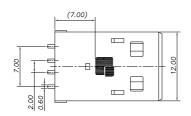
# USB and IEEE 1394 connectors

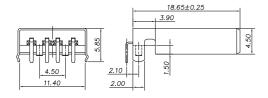


USB 2.0 chassis plug type A, angular version, for printed circuit boards

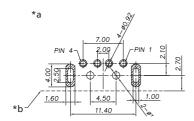


24 2410 08









- \*a printed circuit board layout, components side view
- \*b printed circuit board edge

### **Environmental conditions**

Temperature range -55 °C/+105 °C

### Materials

Insulating body

PBT GF, V-0 according to UL94

Contact spring

Cu alloy, pre-nickel and gold-plated, tin-plated in solder area

Housing steel, tin-plated

## Mechanical data

Mating cycles1500Insertion force≤ 35 NWithdrawal force≥ 18,6 N

# Electrical data (at Tamb 20 °C)

Contact resistance ≤ 30 m $\Omega$ Rated current 1 A Rated voltage 30 V AC Rated impulse voltage 500 V/60 s Insulation resistance ≥ 500 M $\Omega$ 

# Associated products

Counterparts

 © 2410 05
 © 2410 09
 © 2410 11

 © 2410 12
 © 2410 13
 © 2410 14

 © 2420 01
 © 2483 01
 © 4512

2 of 3 05/2023



24 2410 08

Designation	Pole Number	PU (Pieces)	MDQ (Pieces)
2410 08	4	100	500

# Packaging:

in a tray