

Features

- 95W to 800W at 25°C
- NF C 93-214
- RB 25 × 168, RB 30 × 250
- Rugged construction for use in severe environmental conditions

RoHS

Compliant

Mechanical Specifications:

Mechanical Protection	: Vitreous enamel
Resistive Element	: Ni-Cr wire
Connections	: CS supporting collars
AN Collar or B	: On Request
Average Unit Weight	: 225g to 2,200g

Environmental Specifications:

Temperature Limits	: - 55°C + 450°C
Climatic Category	: - 55°C/+ 200°C/56 days

Electrical Specifications:

Resistance Range	: 2.7Ω to 4
Resistance Tolerance Standard	: ± 5%
Power Rating	: 95W to 8
Temperature Coefficient	: 75ppm/°
Shelf Life	: 0.1% yea

2.7Ω to 430kΩ E12-E24 preferred series values
± 5%
95W to 800W at 25°C
75ppm/°C (typical)
0.1% year (typical)

RWST Style	25 × 138	25 × 168	30 × 250	40 × 370	50 × 373
Connections	AN-B CS type 1	AN-B CS type 1	AN-B CS type 1	AN CS type 2	AN CS type 2
A ± 2	138	168	250	370	373
Ø B max.	28	28	33	45	53
Ø C min.	12	12	17	22	27.1
D	50 ± 1.5	50 ± 1.5	60 ± 1.5	69 max.	80 max.
E	27 ± 1	27 ± 1	30 ± 1	45 ± 1.5	51 ± 1.5
F ± 0.5	24	24	25	30	30
G - 4/+ 0	199	229	317	432	432
H - 4/+ 0	169	199	287	405	405
J ± 0.5	6.5	6.5	9	9	9
К	28.5 ± 1	28.5 ± 1	31 ± 1	45 ± 1.5	51 ± 1.5
L - 0/+ 0.5	9	9	13	18	18

Dimensions: Millimetres



RWST Style	25 × 138	25 × 168	30 × 250	40 × 370	50 × 373
Ν	117 ± 2	147 ± 2	227 ± 2	332 ± 3	332 ± 3
Р	51 ± 1.5	51 ± 1.5	55 ± 1.5	81.5 max.	92.5 max.
Q - 0/+ 0.5	15	15	18	-	-
R - 0.3/+ 0.9	26	26	31	-	-
S max.	38.5	38.5	43.5	-	-
T ± 1	23.5	23.5	26	-	-
ØU	5.7	5.7	5.7	9.2	9.2
V	33.5 ± 1	33.5 ± 1	36 ± 1	57 ± 1.5	63 ± 1.5
Z	6	6	5	10	11.5
Average unit weight in g (CS collars)	225	250	445	1,400	2,200

Dimensions: Millimetres

Performance

Tests	Tests Conditions Requirements		Typical Values And Drifts	
Short Time Overload	10 Pr during 5s Voltage limited at < 5,000V	2% or 0.05Ω	0.5%	
Climatic Sequence	- 55°C + 200°C	$2\%~or~0.05\Omega$ Insulation resistance 100 $M\Omega$	0.5%	
Humidity (Steady State)	56 days 95% relative humidity	3% or 0.05Ω Insulation resistance 100 $M\Omega$	0.5%	
Thermal Shock	Load at 100% Pr followed by cold temperature exposure at - 55°C/15'	2% or 0.05Ω	0.5%	
Shock	Severity 50A 9 shocks/each side	1% or 0.05Ω	0.25%	
Vibration	Severity 55B	1% or 0.05Ω	0.25%	
Terminal Strength AN B	Traction 40Ncm Torque 60Ncm	1% or 0.05Ω 0.5%		
Load Life	90'/30' cycle	5%	1,000h 1%	
	1,000h at Pr 25°C		5,000h 2%	



Special Features

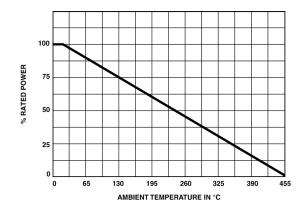
RWST STYLE	25 × 138	25 × 168	30 × 250	40 × 370	50 × 373
Designation NF C 93-214	-	RB 25 × 168	RB 30 × 250	-	-
Power Rating at 25 °C	95W	160W	280W	500W	700W
Maximum Power Rating at 25 °C P max.	110W	180W	320W	600W	800W
Ohmic Range (E12, E24 series)	2.7Ω 82kΩ	2.7Ω 100kΩ	4.7Ω 220kΩ	8.2Ω 360kΩ	12Ω 430kΩ
Limiting Element Voltage	1,400V	1,900V	3,000V	4,500V	5,000V
Critical Resistance	18kΩ	20kΩ	30kΩ	36kΩ	30kΩ

Non Inductive Winding

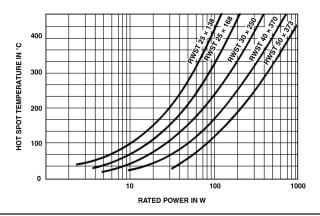
For high frequencies, low self induction resistors are available with special windings. RWSTNI designation.

Model And Style	RWSTNI	RWSTNI	RWSTNI	RWSTNI	RWSTNI
	25 × 138	25 × 168	30 × 250	40 × 370	50 × 373
OHMIC RANGE	22Ω	22Ω	120Ω	120Ω	150Ω
(E12 SERIES)	2.5kΩ	4kΩ	6.8kΩ	8.2kΩ	8.2kΩ

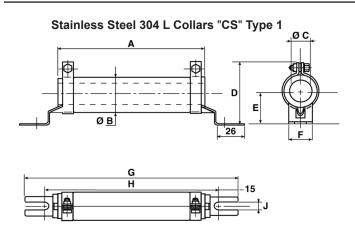
Power Rating Chart

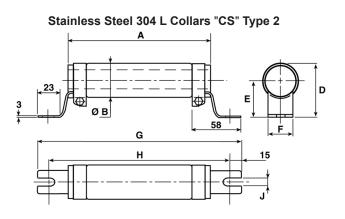


Temperature Rise

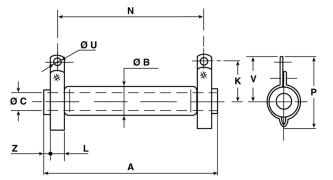






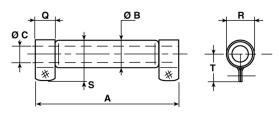


Welded Stainless Steel 304 L Collars "An"



Dimensions: Millimetres

Welded Stainless Steel 304 L Band "B"



Part Number Table

Description	Part number
Resistor, 50Ω 25W	MC14657
Resistor, 5Ω 25W	MC14658
Resistor, 100Ω 25W	MC14659
Resistor, 1kΩ 25W	MC14660
Resistor, 1Ω 50W	MC14661
Resistor, 5Ω 50W	MC14662
Resistor, 10Ω 50W	MC14663
Resistor, 50Ω 50W	MC14665
Resistor, 100Ω 50W	MC14666
Resistor, 1kΩ 50W	MC14667

Important Notice : This data sheet and its contents (the "Information") belong to the members of the Premier Farnell group of companies (the "Group") or are licensed to it. No licence is granted for the use of it other than for information purposes in connection with the products to which it relates. No licence of any intellectual property rights is granted. The Information is subject to change without notice and replaces all data sheets previously supplied. The Information supplied is believed to be accurate but the Group assumes no responsibility for its accuracy or completeness, any error in or omission from it or for any use made of it. Users of this data sheet should check for themselves the Information or use of it (including liability resulting from negligence or where the Group was aware of the possibility of such loss or damage arising) is excluded. This will not operate to limit or restrict the Group's liability for death or personal injury resulting from its negligence. Multicomp is the registered trademark of the Group. © Premier Farnell plc 2012.

