
# CREE 🜩

# Cree® XLamp® CMA2550 LED



### **PRODUCT DESCRIPTION**

Cree's XLamp<sup>®</sup> High-Current LED Array family is optimized for best-in-class lumen output, efficacy and reliability at high drive currents. XLamp CMA LEDs share the same package design and LES sizes as Cree's industry-leading CXA2 Standard Density LEDs, enabling lighting manufacturers to address a range of performance requirements for applications such as track, downlight and outdoor lighting using a single easy-to-use platform. XLamp High-Current LED Arrays are available in 2-step, 3-step and 5-step EasyWhite® bins.

# **FEATURES**

- 19-mm optical source
- Mechanical and optical design consistent with CXA25 and CXB25 LEDs
- Available in 70-, 80- and 90- and 95-minimum CRI options
- Cree EasyWhite<sup>®</sup> 2-, 3- and 5-step binning
- Premium Color 2- and 3-step binning Forward voltage option: 36-V class
- 85 °C binning and characterization
- Maximum drive current: 3300 mA
- 115° viewing angle, uniform chromaticity profile
- Top-side solder connections
- RoHS compliant
- UL<sup>®</sup> recognized component (E349212)

### **TABLE OF CONTENTS**

Characteristics	2
Operating Limits	2
Flux Characteristics, EasyWhite® Order	
Codes and Bins	3
Flux Characteristics, Premium Color	
Order Codes and Bins	4
Relative Spectral Power Distribution	5
Electrical Characteristics	5
Relative Luminous Flux	6
Typical Spatial Distribution	6
Performance Groups - Chromaticity	7
Premium Color Performance Groups -	
Chromaticity	8
Cree's EasyWhite® Bins Plotted on the	
1931 CIE Color Space	9
Cree Premium Color Bins Plotted on the	
1931 CIE Color Space	10
Bin and Order Code Formats	12
Mechanical Dimensions	13
Thermal Design	14
Notes	15
Packaging	16



### **CHARACTERISTICS**

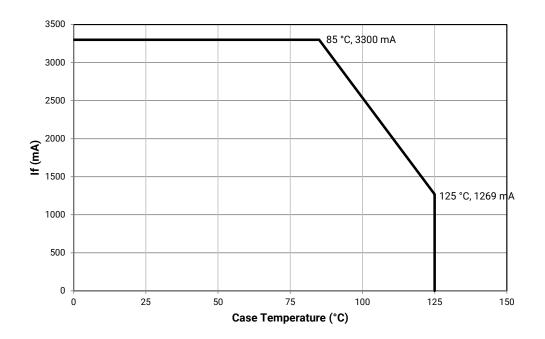
Characteristics	Unit	Minimum	Typical	Maximum
Viewing angle (FWHM)	degrees		115	
ESD withstand voltage (JEDEC JS-001-2012)	V		Class 3A	
DC forward current	mA			3300*
Reverse current	mA			0.1
Forward voltage (@ 1400 mA, $T_j = 85 °C$ )	V		34.0	37.4

Refer to the Operating Limits section.

### **OPERATING LIMITS**

The maximum current rating of the CMA2550 depends on the case temperature (Tc) when the LED has reached thermal equilibrium under steady-state operation. The graph shown below assumes that the system design employs good thermal management (thermal interface material and heat sink) and may vary when poor thermal management is employed. Either solder pad shown in the Mechanical Dimensions section on page 13 can be used as the Tc measurement point.

Another important factor in good thermal management is the temperature of the Light Emitting Surface (LES). Cree recommends a maximum LES temperature of 140 °C to ensure optimal LED lifetime. Please refer to the Thermal Design section on page 14 for more information on LES temperature measurement.





# FLUX CHARACTERISTICS, EASYWHITE® ORDER CODES AND BINS (I<sub>F</sub> = 1400 mA, T<sub>J</sub> = 85 °C)

The following table provides order codes for XLamp CMA2550 LEDs. For a complete description of the order code nomenclature, please see the Bin and Order Code Formats section (page 12).

Nominal	C	RI	Minimum	Typical		2-Step		3-Step		5-Step
ССТ	Min.	Тур	Luminous Flux (lm)	Luminous Flux (Im)	Group	Order Code	Group	Order Code	Group	Order Code
6500 K	70	73	7349	7902					65E	CMA2550-0000- 000N0B0A65E
0000 K	80	82	6865	7382					65E	CMA2550-0000- 000N0H0A65E
	70	73	7499	8063					57E	CMA2550-0000- 000N0B0A57E
5700 K	80	82	7005	7533					57E	CMA2550-0000- 000N0H0A57E
	90	92	5959	6407			57G	CMA2550-0000- 000N0U0A57G		
	70	73	7281	7829					50E	CMA2550-0000- 000N0B0A50E
5000 K	80	82	6802	7314			50G	CMA2550-0000- 000N0H0A50G		
	90	92	5959	6407			50G	CMA2550-0000- 000N0U0A50G		
	70	73	7226	7770					40E	CMA2550-0000- 000N0B0A40E
4000 K	80	82	6725	7231	40H	CMA2550-0000- 000N0H0A40H	40G	CMA2550-0000- 000N0H0A40G		
	90	92	5790	6226	40H	CMA2550-0000- 000N0U0A40H	40G	CMA2550-0000- 000N0U0A40G		
3500 K	80	82	6561	7054	35H	CMA2550-0000- 000N0H0A35H	35G	CMA2550-0000- 000N0H0A35G		
3300 K	90	92	5631	6055	35H	CMA2550-0000- 000N0U0A35H	35G	CMA2550-0000- 000N0U0A35G		
	70	73	6725	7231					30E	CMA2550-0000- 000N0BY430E
3000 K	80	82	6371	6850	30H	CMA2550-0000- 000N0H0A30H	30G	CMA2550-0000- 000N0H0A30G		
	90	92	5386	5792	30H	CMA2550-0000- 000N0U0A30H	30G	CMA2550-0000- 000N0U0A30G		
2700 K	80	82	6113	6573	27H	CMA2550-0000- 000N0H0A27H	27G	CMA2550-0000- 000N0H0A27G		
2700 K	90	92	5143	5530	27H	CMA2550-0000- 000N0U0A27H	27G	CMA2550-0000- 000N0U0A27G		

Notes

- Cree maintains a tolerance of ±7% on flux and power measurements, ±0.005 on chromaticity (CCx, CCy) measurements and a tolerance of ±2 on CRI measurements. See the Measurements section (page 15).
- For 80 CRI minimum LEDs, CRI R9 minimum is 0 with a ±2 tolerance. For 90 CRI minimum LEDs, CRI R9 typical is 60.

# FLUX CHARACTERISTICS, PREMIUM COLOR ORDER CODES AND BINS (I<sub>F</sub> = 1400 mA, T<sub>J</sub> = 85 °C)

### Fidelity

Nominal	CF	<b>{ </b> *	Minimum	Typical		2-Step		
CCT	Min.							Order Code
4000 K	95	98	5186	5576	L5A	CMA2550-0000-000N0Z0AL5A		
3500 K	95	98	5047	5427	35H	CMA2550-0000-000N0Z0A35H		
3000 K	95	98	4719	5075	30H	CMA2550-0000-000N0Z0A30H		
2700 K	95	98	4468	4805	27H	CMA2550-0000-000N0Z0A27H		

### Specialty

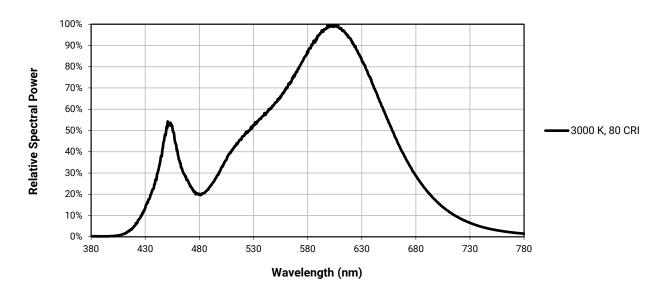
Nominal	CRI		Minimum Typical 2-Step		Minimum Typical			3-Si	tep	
CCT	Min.	Тур	Luminous Flux (lm)	Luminous Flux (lm)	Group	Order Code	Group	Order Code	Group	Order Code
3100 K	90	92	5386	5792			31Q	CMA2550-0000- 000N0U0A31Q		
	80	82	6371	6850	L7B	CMA2550-0000- 000N0H0AL7B				
3000 K	90	92	5386	5792			30Q	CMA2550-0000- 000N0U0A30Q	30U	CMA2550-0000- 000N0U0A30U
	95	98	4719	5075	L7C	CMA2550-0000- 000N0Z0AL7C				

Notes

For 80 CRI minimum LEDs, CRI R9 minimum is 0 with a ±2 tolerance. For 90 CRI minimum LEDs, CRI R9 typical is 60.

Cree maintains a tolerance of ±7% on flux and power measurements, ±0.005 on chromaticity (CCx, CCy) measurements and a tolerance of ±2 on CRI measurements. See the Measurements section (page 15).

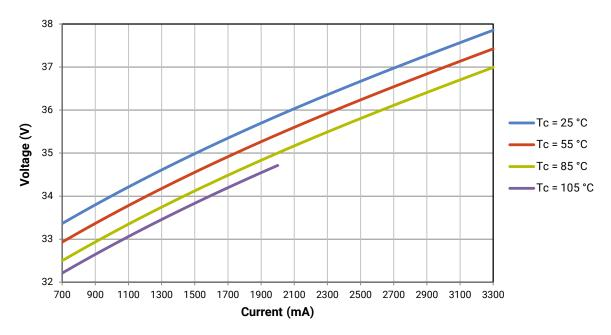
# **RELATIVE SPECTRAL POWER DISTRIBUTION**



The following graph is the result of a series of pulsed measurements at 1400 mA and T<sub>1</sub> = 85 °C.

### **ELECTRICAL CHARACTERISTICS**

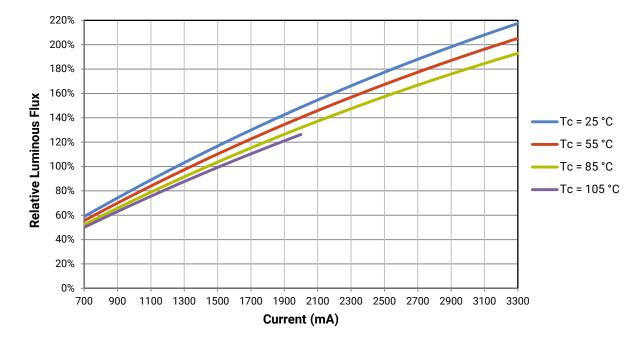
The following graph is the result of a series of steady-state measurements.



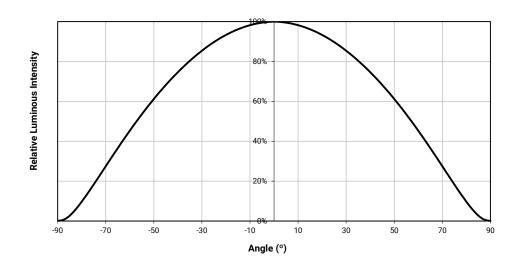
# **RELATIVE LUMINOUS FLUX**

The relative luminous flux values provided below are the ratio of measurements of the CMA2550 LED at steady-state operation at the given conditions, divided by the flux measured during binning, which is a pulsed measurement at 1400 mA at T<sub>1</sub> = 85 °C.

For example, at steady-state operation of Tc = 55 °C,  $I_F$  = 1700 mA, the relative luminous flux ratio is 120% in the chart below. A CMA2550 LED that measures 6850 Im during binning will deliver 8220 Im (6850 \* 1.2) at steady-state operation of Tc = 55 °C,  $I_F$  = 1700 mA.



### **TYPICAL SPATIAL DISTRIBUTION**



Copyright © 2017 Cree, Inc. All rights reserved. The information in this document is subject to change without notice. Cree®, XLamp® and EasyWhite® are registered trademarks and the Cree logo is a trademark of Cree, Inc. UL® and the UR logo are registered trademarks of UL LLC.



# **PERFORMANCE GROUPS - CHROMATICITY (T<sub>J</sub> = 85 °C)**

XLamp CMA2550 LEDs are tested for chromaticity and placed into one of the regions defined by the following bounding coordinates.

EasyV	EasyWhite Color Temperatures – 2-Step							
Code	ССТ	x	у					
		0.3777	0.3739					
40H	4000 K	0.3797	0.3816					
401	4000 K	0.3861	0.3855					
		0.3838	0.3777					
		0.4022	0.3858					
35H	3500 K	0.4053	0.3942					
300		0.4125	0.3977					
		0.4091	0.3891					
		0.4287	0.3975					
30H	3000 K	0.4328	0.4064					
300	3000 K	0.4390	0.4086					
		0.4347	0.3996					
		0.4524	0.4048					
27H	2700 K	0.4574	0.4140					
2/П	2700 K	0.4633	0.4154					
		0.4581	0.4062					

	EasyWhite Color Temperatures – 3-Step Ellipse								
Bin Code	сст	Center	Point	Major Axis	Minor Axis	Rotation Angle			
Bill Code		x	У	а	b	(°)			
57G	5700 K	0.3287	0.3417	0.00738	0.00360	72.0			
50G	5000 K	0.3447	0.3553	0.00840	0.00312	65.0			
40G	4000 K	0.3818	0.3797	0.00939	0.00402	53.7			
35G	3500 K	0.4073	0.3917	0.00927	0.00414	54.0			
30G	3000 K	0.4338	0.4030	0.00834	0.00408	53.2			
27G	2700 K	0.4577	0.4099	0.00834	0.00420	48.5			

	EasyWhite Color Temperatures - 5-Step Ellipse								
Din Codo	ССТ	Center Point		Major Axis	Minor Axis	Rotation Angle			
Bin Code	CCI	x	У	а	b	(°)			
65E	6500 K	0.3123	0.3282	0.01110	0.00550	61.0			
57E	5700 K	0.3287	0.3417	0.01230	0.00600	72.0			
50E	5000 K	0.3447	0.3553	0.01400	0.00520	65.0			
40E	4000 K	0.3818	0.3797	0.01565	0.00670	53.7			
30E	3000 K	0.4338	0.4030	0.01390	0.00680	53.2			

# PREMIUM COLOR PERFORMANCE GROUPS - CHROMATICITY (T<sub>J</sub> = 85 °C)

XLamp CMA2550 LEDs are tested for chromaticity and placed into one of the regions defined by the following bounding coordinates.

### Fidelity

EasyV	EasyWhite Color Temperatures – 2-Step						
Code	ССТ	x	у				
		0.3764	0.3711				
1.5A	4000 K	0.3784	0.3787				
LJA	4000 K	0.3847	0.3826				
		0.3825	0.3748				
		0.4022	0.3858				
35H	3500 K	0.4053	0.3942				
300		0.4125	0.3977				
		0.4091	0.3891				
		0.4287	0.3975				
30H	3000 K	0.4328	0.4064				
300	3000 K	0.4390	0.4086				
		0.4347	0.3996				
		0.4524	0.4048				
27H	2700 K	0.4574	0.4140				
2/11	2700 K	0.4633	0.4154				
		0.4581	0.4062				

### Specialty

EasyWhite Color Temperatures – 2-Step							
Code	Code CCT		у				
		0.4263	0.3848				
L7B	3000 K	0.4296	0.3916				
L/B		0.4361	0.3938				
		0.4326	0.3868				
		0.4192	0.3754				
L7C	3000 K	0.4224	0.3823				
L/C		0.4291	0.3847				
		0.4257	0.3777				

	EasyWhite Color Temperatures – 3-Step Ellipse								
Bin Code CCT	0.07	Center Point		Major Axis	Minor Axis	Rotation Angle			
	UC I	x	у	а	b	(°)			
31Q	3100 K	0.4236	0.3888	0.00848	0.00455	50.3			
30Q	3000 K	0.4305	0.3935	0.00834	0.00408	53.2			
30U	3000 K	0.4274	0.3837	0.00834	0.00408	53.2			

Copyright © 2017 Cree, Inc. All rights reserved. The information in this document is subject to change without notice. Cree®, XLamp® and EasyWhite® are registered trademarks and the Cree logo is a trademark of Cree, Inc. UL® and the UR logo are registered trademarks of UL LLC.

XLAMP<sup>®</sup> CMA2550 LED



#### 0.44 2700 K - - ANSI C78.377 Quadrangle 3000 K 0.43 - EasyWhite 5-step EasyWhite 3-step 0.42 3500 K EasyWhite 2-step 0.41 4000 K 1 0.40 4500 K 0.39 5000 K 0.38 ŝ 0.37 5700 K Л I 0.36 6500 K 0.35 A 0.34 0.33 0.32 0.31 0.32 0.33 0.35 0.36 0.38 0.39 0.40 0.42 0.43 0.45 0.46 0.47 0.48 0.30 0.34 0.37 0.41 0.44 0.29 0.31

# CREE'S EASYWHITE® BINS PLOTTED ON THE 1931 CIE COLOR SPACE (T, = 85 °C)

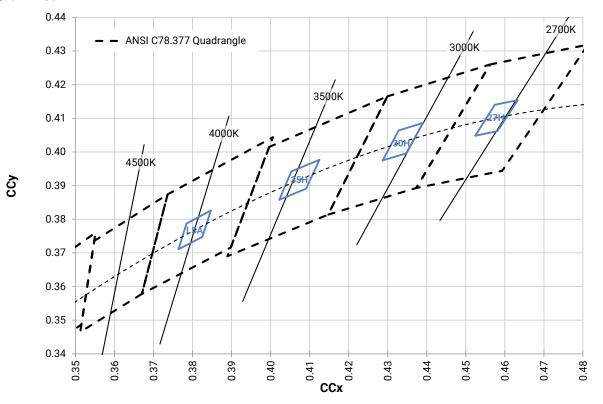
CCx

XLAMP<sup>®</sup> CMA2550 LED



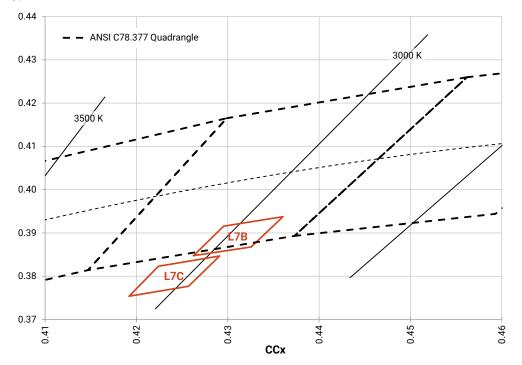
# CREE PREMIUM COLOR BINS PLOTTED ON THE 1931 CIE COLOR SPACE (T\_ = 85 °C)

### Fidelity (2-step)

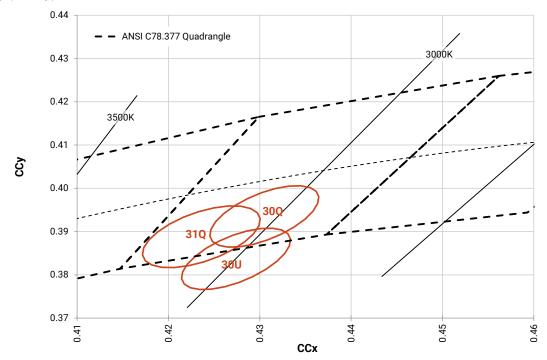


# CREE PREMIUM COLOR BINS PLOTTED ON THE 1931 CIE COLOR SPACE (T<sub>1</sub> = 85 °C) - CONTINUED

Speciality (2-step)



Speciality (3-step)

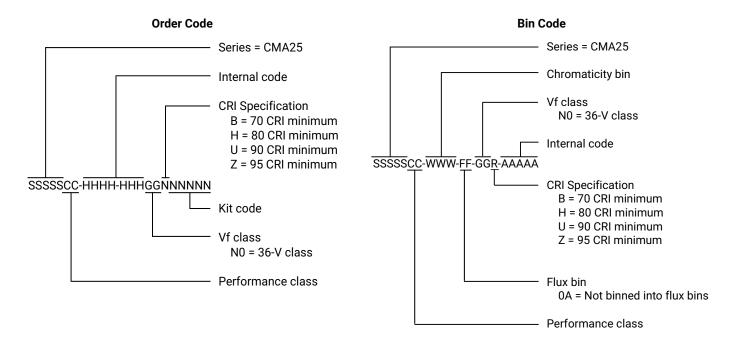


Copyright © 2017 Cree, Inc. All rights reserved. The information in this document is subject to change without notice. Cree®, XLamp® and EasyWhite® are registered trademarks and the Cree logo is a trademark of Cree, Inc. UL® and the UR logo are registered trademarks of UL LLC.

CREE 🚖

### **BIN AND ORDER CODE FORMATS**

Bin codes and order codes are configured as follows:



### **MECHANICAL DIMENSIONS**

Dimensions are in mm. Tolerances unless otherwise specified:  $\pm$ .13 x°  $\pm$  1°

M2550N = 36-V CMA2550

#### X1 X2 X3 X4 X5

X1 CCT 1 = 6500 K :

8 = 2700 K

### X2

- M = EasyWhite or Fidelity LED on the black-body line
- Q = Specialty LED below the black-body line
- U = Specialty LED below the black-body line

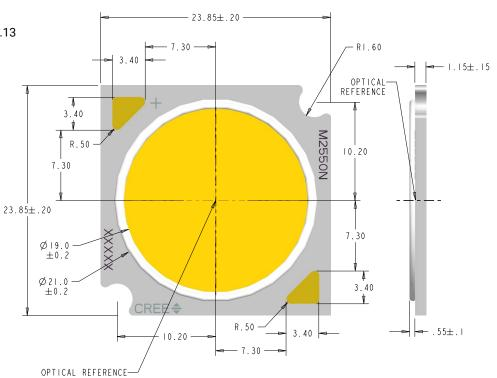
### X3 X4 Flux bin

0A = Not binned into flux bins

# X5 CRI

B = 70 CRI min

- H = 80 CRI min
- U = 90 CRI min
- Z = 95 CRI min

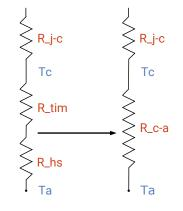


### THERMAL DESIGN

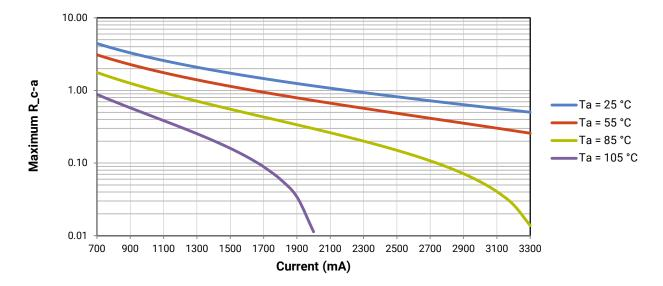
The CMA family of LED arrays can include over a hundred different LED die inside one package, and thus over a hundred different junction temperatures ( $T_j$ ). Cree has intentionally removed junction-temperature-based operating limits and replaced the commonplace maximum  $T_j$  calculations with maximum ratings based on forward current ( $I_F$ ) and case temperature (Tc). No additional calculations are required to ensure that the CMA LED is being operated within its designed limits. LES temperature measurement provides additional verification of good thermal design. Please refer to page 2 for the Operating Limit specification.

There is no need to calculate for  $T_J$  inside the package, as the thermal management design process, specifically from solder point ( $T_{sp}$ ) to ambient ( $T_a$ ), remains identical to any other LED component. For more information on thermal management of Cree XLamp LEDs, please refer to the Thermal Management application note. For CMA soldering recommendations and information on thermal interface materials (TIM), LES temperature measurement, and connection methods, please refer to the Cree XLamp CM Family LEDs soldering and handling document.

To keep the CMA2550 LED at or below the maximum rated Tc, the case to ambient temperature thermal resistance (R\_c-a) must be at or below the maximum R\_c-a value shown on the following graph, depending on the operating environment. The y-axis in the graph is a base 10 logarithmic scale.



As the figure at right shows, the R\_c-a value is the sum of the thermal resistance of the TIM (R\_tim) plus the thermal resistance of the heat sink (R\_hs).



### **NOTES**

### Measurements

The luminous flux, radiant power, chromaticity, forward voltage and CRI measurements in this document are binning specifications only and solely represent product measurements as of the date of shipment. These measurements will change over time based on a number of factors that are not within Cree's control and are not intended or provided as operational specifications for the products. Calculated values are provided for informational purposes only and are not intended or provided as specifications.

### **Pre-Release Qualification Testing**

Please read the LED Reliability Overview for details of the qualification process Cree applies to ensure long-term reliability for XLamp LEDs and details of Cree's pre-release qualification testing for XLamp LEDs. Cree did not perform Room Temperature Operating Life (RTOL) testing on the CMA2550 LED.

### Lumen Maintenance

Cree now uses standardized IES LM-80-08 and TM-21-11 methods for collecting long-term data and extrapolating LED lumen maintenance. For information on the specific LM-80 data sets available for this LED, refer to the public LM-80 results document.

Please read the Long-Term Lumen Maintenance application note for more details on Cree's lumen maintenance testing and forecasting. Please read the Thermal Management application note for details on how thermal design, ambient temperature, and drive current affect the LED junction temperature.

### **RoHS Compliance**

The levels of RoHS restricted materials in this product are below the maximum concentration values (also referred to as the threshold limits) permitted for such substances, or are used in an exempted application, in accordance with EU Directive 2011/65/EC (RoHS2), as implemented January 2, 2013. RoHS Declarations for this product can be obtained from your Cree representative or from the Product Ecology section of the Cree website.

### **UL® Recognized Component**

This product meets the requirements to be considered a UL Recognized Component with Level 4 enclosure consideration. The LED package or a portion thereof has been investigated as a fire and electrical enclosure per ANSI/UL 8750.

#### Vision Advisory

WARNING: Do not look at an exposed lamp in operation. Eye injury can result. For more information about LEDs and eye safety, please refer to the LED Eye Safety application note.

# PACKAGING

Cree CMA2550 LEDs are packaged in trays of 20. Five trays are sealed in an anti-static bag and placed inside a carton, for a total of 100 LEDs per carton. Each carton contains 100 LEDs from the same performance bin.

