



AT/ATP Series Panel | Mate™

2, 3, 4, 6, 8 and 12 Position / Size 16, 13A 13 Position / Size 12, 25A; Size 16, 13A















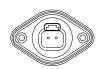
The Amphenol Panel | Mate[™] series combines flange mounting options with the proven reliability of the AT/ATP Series[™] environmentally-sealed thermoplastic connection system. Engineered with a one-piece sealed flange design for rapid and secure mounting, its durable high temperature silicone facial seal provides a barrier of protection from lubricating oils, hydraulic fluids and fossil fuels to withstand the challenges and complexities of harsh environment applications.

Wire Range	Size 12 contacts will accept wire ranges of 12-14AWG; Size 16 contacts will accept 14-20AWG.		
Temperature	Operating temperature range: -55°C to +125°C at rated current		
Housing/Latch	Thermoplastic/Integrated latch for mating		
Dielectric Value	Meets or exceeds 1500 volts minimum		
Drop Test	Shall not become detached or loosened when placed at 750mm and dropped to concrete eight times		
Shock	No latch disengagement or discontinuity shall be the result when subjected to 50 g's in each of three axis (X, Y & Z)		
Vibration	Continued continuity without degradation to mechanical or physical attributes following vibration. (max acceleration 20 g's at Sine sweep of 10-2000Hz)		
Connector Terminal Retention	When subjected to a direct pull, contacts achieve a minimum pull-out force of 25 lbs.		
Connector Retention	A mated connector subjected to a pulling force by the exiting wire bundle at 25 lbs. times the number of contacts to a maximum of 100 lbs. applying load for 30 seconds		
Thermal Shock	Subjected to 10 cycles at -55°C to +125°C with no cracking, chipping or other damage detrimental to the normal operation of the connector		
Insulation Resistance	1000 megohms minimum at 25°C		
Mating Cycle Durability	Following 100 cycles of connection engagement and disengagement, degradation either mechanical or electrical is no evident		
Contact Millivolt Drop	Size 16 contacts with 16AWG conductor - 100 mV drop max at 13A test current		
Water Immersion	A mated connection, properly wired, placed in an oven at +125°C for 1 hour, then placed immediately in a depth of wate of 1 meter without loss of electronic performance		

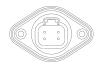
AT/ATP Series Panel | Mate™ meets all the performance criteria and specifications of the AT Series™, and is also available in a wide variety of custom colors. Consult factory for complete specifications.



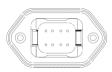
Amphenol Sine Systems















Part Number	Style	Description	Contact Size	Amperage
AT04-2P-PM11	AT AT	2 Pos. Recep., Pin, Panel Mount, Self-Threading	16	13
AT04-2P-PM12		2 Pos. Recep., Pin, Panel Mount, Self-Threading, RD01 Seal	16	13
AT04-2P-PM13		2 Pos. Recep., Pin, Panel Mount, Self-Threading, Cap	16	13
AT04-2P-PM14		2 Pos. Recep., Pin, Panel Mount, Self-Threading, RD01 Seal, Cap	16	13
AT04-3P-PM11		3 Pos. Recep., Pin, Panel Mount, Self-Threading	16	13
AT04-3P-PM12		3 Pos. Recep., Pin, Panel Mount, Self-Threading, RD01 Seal	16	13
AT04-3P-PM13		3 Pos. Recep., Pin, Panel Mount, Self-Threading, Cap	16	13
AT04-3P-PM14		3 Pos. Recep., Pin, Panel Mount, Self-Threading, RD01 Seal, Cap	16	13
AT04-4P-PM11		4 Pos. Recep., Pin, Panel Mount, Self-Threading	16	13
AT04-4P-PM12		4 Pos. Recep., Pin, Panel Mount, Self-Threading,, RD01 Seal	16	13
AT04-4P-PM13		4 Pos. Recep., Pin, Panel Mount, Self-Threading,, Self-Threading, Cap	16	13
AT04-4P-PM14		4 Pos. Recep., Pin, Panel Mount, Self-Threading, RD01 Seal, Cap	16	13
AT04-6P-PM11		6 Pos. Recep., Pin, Panel Mount, Self-Threading	16	13
AT04-6P-PM12	AT	6 Pos. Recep., Pin, Panel Mount, Self-Threading, RD01 Seal	16	13
AT04-6P-PM13		6 Pos. Recep., Pin, Panel Mount, Self-Threading, Root Seal	16	13
AT04-6P-PM14		6 Pos. Recep., Pin, Panel Mount, Self-Threading, RD01 Seal, Cap	16	13
AT04-08PA-PM11		8 Pos. Recep., Pin, Panel Mount, Self-Threading, Keyed A	16	13
AT04-08PA-PM12		8 Pos. Recep., Pin, Panel Mount, Self-Threading, RD01 Seal, Keyed A	16	13
AT04-08PA-PM13		8 Pos. Recep., Pin, Panel Mount, Self-Threading, Cap, Keyed A	16	13
AT04-08PA-PM14		8 Pos. Recep., Pin, Panel Mount, Self-Threading, RD01 Seal, Cap, Keyed A	16	13
AT04-08PB-PM11		8 Pos. Recep., Pin, Panel Mount, Self-Threading, Keyed B	16	13
AT04-08PB-PM12		8 Pos. Recep., Pin, Panel Mount, Self-Threading, RD01 Seal, Keyed B	16	13
AT04-08PB-PM13		8 Pos. Recep., Pin, Panel Mount, Self-Threading, Cap, Keyed B	16	13
AT04-08PB-PM14	ΑT	8 Pos. Recep., Pin, Panel Mount, Self-Threading, RD01 Seal, Cap, Keyed B	16	13
AT04-08PC-PM11	ΛI	8 Pos. Recep., Pin, Panel Mount, Self-Threading, Keyed C	16	13
AT04-08PC-PM12		8 Pos. Recep., Pin, Panel Mount, Self-Threading, RD01 Seal, Keyed C	16	13
AT04-08PC-PM13		8 Pos. Recep., Pin, Panel Mount, Self-Threading, Cap, Keyed C	16	13
AT04-08PC-PM14		8 Pos. Recep., Pin, Panel Mount, Self-Threading, RD01 Seal, Cap, Keyed C	16	13
AT04-08PD-PM11		8 Pos. Recep., Pin, Panel Mount, Self-Threading, Keyed D	16	13
AT04-08PD-PM12		8 Pos. Recep., Pin, Panel Mount, Self-Threading, RD01 Seal, Keyed D	16	13
AT04-08PD-PM13		8 Pos. Recep., Pin, Panel Mount, Self-Threading, Cap, Keyed D	16	13
AT04-08PD-PM14		8 Pos. Recep., Pin, Panel Mount, Self-Threading, RD01 Seal, Cap, Keyed D	16	13
AT04-12PA-PM11		12 Pos. Recep., Pin, Panel Mount, Self-Threading, Keyed A	16	13
AT04-12PA-PM12		12 Pos. Recep., Pin, Panel Mount, Self-Threading, RD01 Seal, Keyed A	16	13
AT04-12PA-PM13		12 Pos. Recep., Pin, Panel Mount, Self-Threading, Cap, Keyed A	16	13
AT04-12PA-PM14		12 Pos. Recep., Pin, Panel Mount, Self-Threading, RD01 Seal, Cap, Keyed A	16	13
AT04-12PB-PM11		12 Pos. Recep., Pin, Panel Mount, Self-Threading, Keyed B	16	13
AT04-12PB-PM12		12 Pos. Recep., Pin, Panel Mount, Self-Threading, RD01 Seal, Keyed B	16	13
AT04-12PB-PM13		12 Pos. Recep., Pin, Panel Mount, Self-Threading, Cap, Keyed B	16	13
AT04-12PB-PM14		12 Pos. Recep., Pin, Panel Mount, Self-Threading, RD01 Seal, Cap, Keyed B	16	13
AT04-12PC-PM11	ΑT		16	13
AT04-12PC-PM11		12 Pos. Recep., Pin, Panel Mount, Self-Threading, Keyed C	16	13
		12 Pos. Recep., Pin, Panel Mount, Self-Threading, RD01 Seal, Keyed C		
AT04-12PC-PM13		12 Pos. Recep., Pin, Panel Mount, Self-Threading, Cap, Keyed C	16	13
AT04-12PC-PM14		12 Pos. Recep., Pin, Panel Mount, Self-Threading, RD01 Seal, Cap, Keyed C	16	13
AT04-12PD-PM11		12 Pos. Recep., Pin, Panel Mount, Self-Threading, Keyed D	16	13
AT04-12PD-PM12		12 Pos. Recep., Pin, Panel Mount, Self-Threading, RD01 Seal, Keyed D	16	13
AT04-12PD-PM13		12 Pos. Recep., Pin, Panel Mount, Self-Threading, Cap, Keyed D	16	13
AT04-12PD-PM14		12 Pos. Recep., Pin, Panel Mount, Self-Threading, RD01 Seal, Cap, Keyed D	16	13
AT1612-13PB-RDG	AT/ATP	13 Pos., Recep., Pin, Panel Mount, Self Threading, RD01 Seal, Cap, Keyed B	16-12	13-25
AT1612-13PB-G		13 Pos., Recep., Pin, Panel Mount, Self Threading, Standard Seal, Cap, Keyed B	16-12	13-25
ATP04-2P-PM07G		2 Pos. Recep., Pin, Panel Mount, w Gasket, Black	12	25
ATP04-2P-PM07GEC	ATP	2 Pos. Recep., Pin, Panel Mount, w Gasket, End Cap, Black	12	25
ATP04-2P-PM08G	/ \	2 Pos. Recep., Pin, Panel Mount, w Gasket, Grey	12	25
ATP04-2P-PM08GEC		2 Pos. Recep., Pin, Panel Mount, w Gasket, End Cap, Grey	12	25
ATP04-4P-PM07G		4 Pos. Recep., Pin, Panel Mount, w Gasket , Black	12	25
ATP04-4P-PM07GEC	4.70	4 Pos. Recep., Pin, Panel Mount, w Gasket, End Cap, Black	12	25
ATP04-4P-PM08G	ATP	4 Pos. Recep., Pin, Panel Mount, w Gasket, Grey	12	25
ATP04-4P-PM08GEC		4 Pos. Recep., Pin, Panel Mount, w Gasket, End Cap, Grey	12	25

For more information, contact:

Don Hunsucker, Product Manager, +1 586 913 8638, dhunsucker@amphenol-sine.com Eric Schwegman, Market Manager, +1 937 242 6212, eschwegman@amphenol-sine.com

ΑT

© 2015 Amphenol Sine Systems Corporation. Every effort has been made to ensure that the information contained in this document is accurate at the time of publication. Specifications or information stated in this document are subject to change without notice.

Gasket for 8 Position Receptacle

Gasket for 12, 13 Position Receptacle

AT04-XP-PM1X-G7

AT04-08PB-G7

AT1612-PB-G7

Gasket for 2, 3, 4, 6 Position Receptacles (AT Size 16 receptacles only)