

2.0x1.25mm SMD CHIP LED LAMP

Part Number: KP-2012YD Yellow

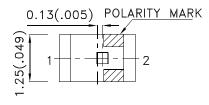
Features

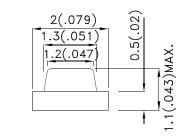
- 2.0mmx1.25mm SMT LED,1.1mm thickness.
- Low power consumption.
- Wide viewing angle.
- Ideal for backlight and indicator.
- Various colors and lens types available.
- Package: 2000pcs / reel.
- Moisture sensitivity level : level 3.
- RoHS compliant.

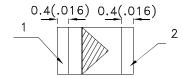
Description

The Yellow source color devices are made with Gallium Arsenide Phosphide on Gallium Phosphide Yellow Light Emitting Diode.

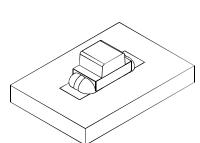
Package Dimensions











Notes:

- All dimensions are in millimeters (inches).
 Tolerance is ±0.1(0.004") unless otherwise noted.
- 3. The specifications, characteristics and technical data described in the datasheet are subject to change without prior notice.

 4. The device has a single mounting surface. The device must be mounted according to the specifications.

DATE: APR/07/2012 SPEC NO: DSAA6822 **REV NO: V.11B** PAGE: 1 OF 5 CHECKED: Allen Liu APPROVED: WYNEC DRAWN: F.Cui ERP: 1203000214

Selection Guide

Part No.	Dice	Lens Type	lv (mcd) [2] @ 20mA		Viewing Angle [1]
		,	Min.	Тур.	201/2
KP-2012YD	Yellow (GaAsP/GaP)	Yellow Diffused	5	7	120°

- 1. θ 1/2 is the angle from optical centerline where the luminous intensity is 1/2 of the optical peak value.
- Luminous intensity/ luminous Flux: +/-15%.
 Luminous intensity value is traceable to the CIE127-2007 compliant national standards.

Electrical / Optical Characteristics at TA=25°C

Symbol	Parameter	Device	Тур.	Max.	Units	Test Conditions
λpeak	Peak Wavelength	Yellow	590		nm	IF=20mA
λD [1]	Dominant Wavelength	Yellow	588		nm	IF=20mA
Δλ1/2	Spectral Line Half-width	Yellow	35		nm	IF=20mA
С	Capacitance	Yellow	20		pF	VF=0V;f=1MHz
VF [2]	Forward Voltage	Yellow	2.1	2.5	V	IF=20mA
lR	Reverse Current	Yellow		10	uA	V _R =5V

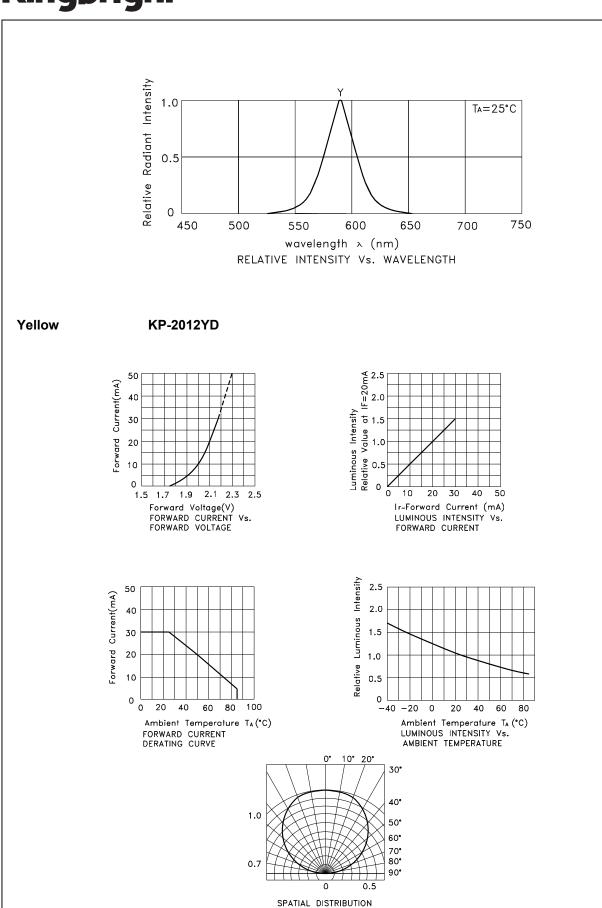
- 1.Wavelength: +/-1nm.
- Forward Voltage: +/-0.1V.
 Wavelength value is traceable to the CIE127-2007 compliant national standards.

Absolute Maximum Ratings at TA=25°C

Absolute maximum ratings at 1A-20 0					
Parameter	Yellow				
Power dissipation	75	mW			
DC Forward Current	30	mA			
Peak Forward Current [1]	140	mA			
Reverse Voltage	5	V			
Operating Temperature	-40°C To +85°C				
Storage Temperature	-40°C To +85°C				

1. 1/10 Duty Cycle, 0.1ms Pulse Width.

SPEC NO: DSAA6822 REV NO: V.11B DATE: APR/07/2012 PAGE: 2 OF 5 APPROVED: WYNEC **CHECKED: Allen Liu** DRAWN: F.Cui ERP: 1203000214



 SPEC NO: DSAA6822
 REV NO: V.11B
 DATE: APR/07/2012
 PAGE: 3 OF 5

 APPROVED: WYNEC
 CHECKED: Allen Liu
 DRAWN: F.Cui
 ERP: 1203000214

KP-2012YD

Reflow soldering is recommended and the soldering profile is shown below. Other soldering methods are not recommended as they might cause damage to the product.

Reflow Soldering Profile For Lead-free SMT Process.




- NOTES:

 1.We recommend the reflow temperature 245°C(+/-5°C). The maximum soldering temperature should be limited to 260°C.

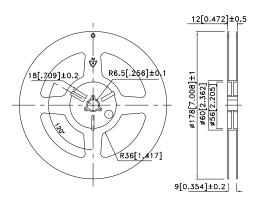
 2.Don't cause stress to the epoxy resin while it is exposed to high temperature.

 3.Number of reflow process shall be 2 times or less.

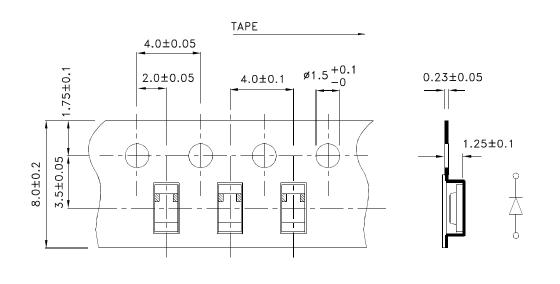
Recommended Soldering Pattern (Units: mm; Tolerance: ± 0.1)



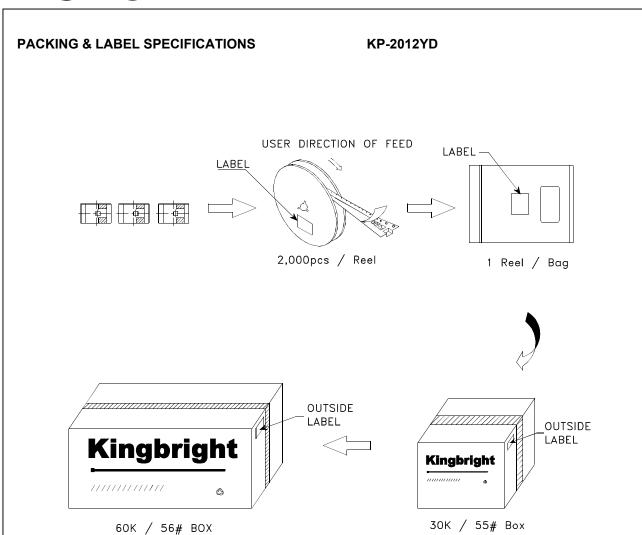
Reel Dimension

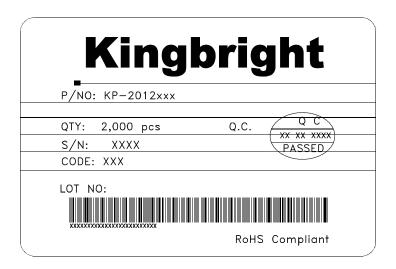


Tape Dimensions (Units: mm)



PAGE: 4 OF 5 SPEC NO: DSAA6822 **REV NO: V.11B** DATE: APR/07/2012 APPROVED: WYNEC **CHECKED: Allen Liu** DRAWN: F.Cui ERP: 1203000214





SPEC NO: DSAA6822 APPROVED: WYNEC REV NO: V.11B CHECKED: Allen Liu DATE: APR/07/2012 DRAWN: F.Cui PAGE: 5 OF 5 ERP: 1203000214