

Note: This datasheet may be out of date.

Please download the latest datasheet of GCM31CL81H105KA55# from the official website of Murata Manufacturing Co., Ltd.

http://www.murata.com/en-US/products/productdetail?partno=GCM31CL81H105KA55%2

GCM31CL81H105KA55#

"#" indicates a package specification code.













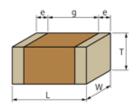


< List of part numbers with package codes > GCM31CL81H105KA55L GCM31CL81H105KA55K



Appearance & Shape







References

Packaging	Specifications	Minimum Order Quantity
L	180Embossed Tape	2000
K	330Embossed Tape	6000

Mass (typ.)		
1 piece	52mg	
φ180mm Reel	144g	

1 of 4

Attention

1. This datasheet is downloaded from the website of Murata Manufacturing Co., Ltd. Therefore, it's specifications are subject to change or our products in it may be discontinued without advance notice. Please check with our sales representatives or product engineers before ordering.

2. This datasheet has only typical specifications because there is no space for detailed specifications.

Therefore, please review our product specifications or consult the approval sheet for product specifications before ordering.





Note: This datasheet may be out of date. ${\it Please \ download \ the \ latest \ data sheet \ of \ GCM31CL81H105KA55\# \ from \ the \ official \ website \ of \ Murata}$ Manufacturing Co., Ltd.

GCM31CL81H105KA55#

"#" indicates a package specification code.



Length	3.2±0.2mm
Width	1.6±0.2mm
Thickness	1.6±0.2mm
Capacitance	1.0µF ±10%
Distance between external terminals g	1.5mm min.
External terminal size e	0.3 to 0.8mm
Operating Temperature Range	-55°C to 150°C
Rated Voltage	50Vdc
Size code in inch(mm)	1206 (3216M)
Capacitance change rate	+15.0/-40.0%
Temperature characteristics (complied standard)	X8L(Murata)
Temperature range of temperature characteristics	-55°C to 150°C

2 of 4

1. This datasheet is downloaded from the website of Murata Manufacturing Co., Ltd. Therefore, it's specifications are subject to change or our products in it may be discontinued without advance notice. Please check with our sales representatives or product engineers before ordering. 2.This datasheet has only typical specifications because there is no space for detailed specifications.

Therefore, please review our product specifications or consult the approval sheet for product specifications before ordering.

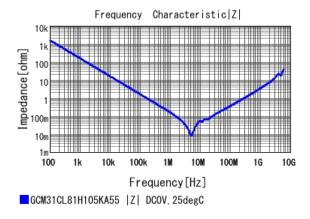


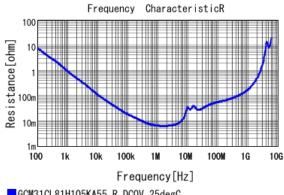
GCM31CL81H105KA55#

"#" indicates a package specification code.



The charts below may show another part number which shares its characteristics.

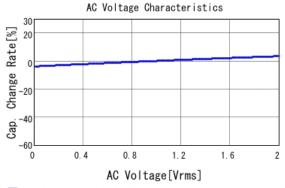




GCM31CL81H105KA55 R DCOV, 25degC



GCM31CL81H105KA55 C-DC bias capchange, 25.0degC, AC1.



GCM31CL81H105KA55 C-AC Voltage capchange, DCOV, 25.0d

3 of 4

Attention

1. This datasheet is downloaded from the website of Murata Manufacturing Co., Ltd. Therefore, it's specifications are subject to change or our products in it may be discontinued without advance notice. Please check with our sales representatives or product engineers before ordering.

2. This datasheet has only typical specifications because there is no space for detailed specifications.

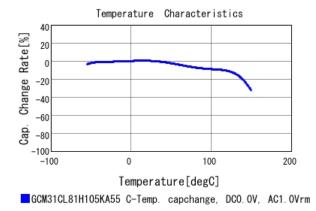
Therefore, please review our product specifications or consult the approval sheet for product specifications before ordering

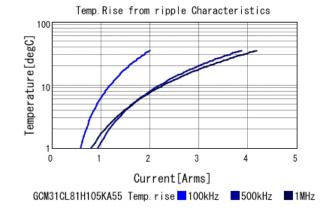


Note: This datasheet may be out of date. $Please \ download \ the \ latest \ data sheet \ of \ GCM31CL81H105KA55\# \ from \ the \ of \ ficial \ website \ of \ Murata$ Manufacturing Co., Ltd.

GCM31CL81H105KA55#

"#" indicates a package specification code.





4 of 4

1. This datasheet is downloaded from the website of Murata Manufacturing Co., Ltd. Therefore, it's specifications are subject to change or our products in it may be discontinued without advance notice. Please check with our sales representatives or product engineers before ordering. 2.This datasheet has only typical specifications because there is no space for detailed specifications.

Therefore, please review our product specifications or consult the approval sheet for product specifications before ordering.

