


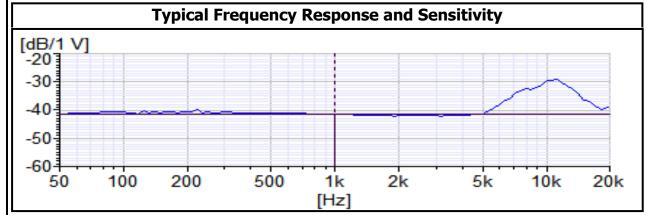
POM-2242P-C33-R Omni-Directional Microphone

3541 Stop Eight Road • Dayton, Ohio 45414



Product Overview


- 6mm overall diameter and 2.2mm height with pin terminals
- -42 dB sensitivity for use in most environments
- Wide 2 to 10 VDC operating voltage and 50-16,000 Hz frequency response
- >60 dB signal-to-noise ratio and 2.2 kOhm impedance
- Omni-directional polar pattern for great off-axis response
- Internal 33 pF capacitor filters out GSM TDMA noise





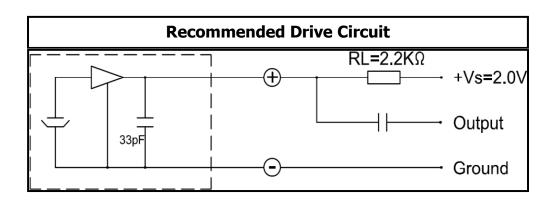


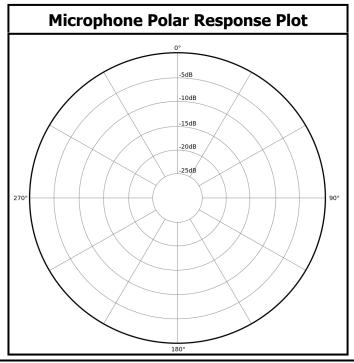




POM-2242P-C33-R Omni-Directional Microphone

Mechanical and Environment Testing					
Test Description	Test Condition				
High Temperature	70°C with random humidity for 200 hours				
Low Temperature	-40°C with random humidity for 200 hours				
Humidity	40°C with 90% relative humidity for 200 hours				
Vibration	3 mm movement for 3 minutes in each of 3 axis				
Drop Test	70 cm free fall onto 20 mm thick board, two directions				
Temperature Cycle Test	-10°C to 50°C, 5 cycles				

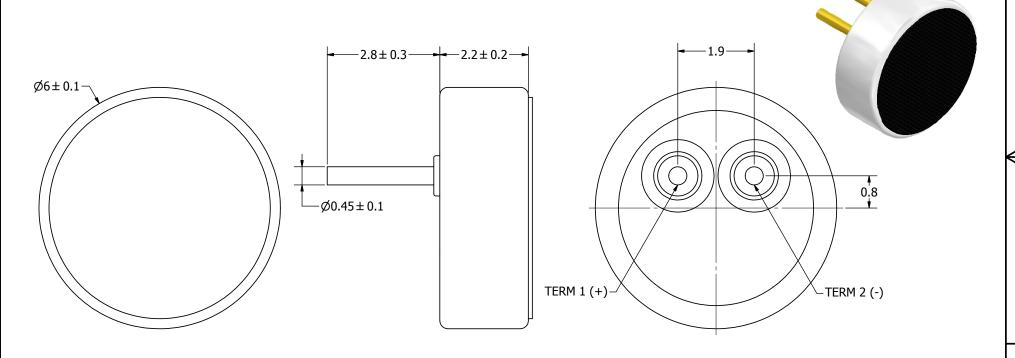




SPECIFICATIONS							
PARAMETERS	VALUES	UNIT					
DIRECTIVITY	OMINI	-					
SENSITIVTY	-42 ± 3	dB					
STANDARD OPERATING VOLTAGE	2	Vdc					
MAX OPERATING VOLTAGE	10	Vdc					
CURRENT CONSUMPTION (MAX)	0.5	mA					
IMPEDANCE	2.2	KOhm					
SIGNAL TO NOISE RATIO (MIN.)	60	dB					
TERMINAL	PIN	-					
INTERNAL CAPACITOR	33	pF					

THIS DOCUMENT CONTAINS DATA PROPRIETARY TO PROJECTS UNLIMITED, INC. ANY USE OR REPRODUCTION, IN ANY FORM, WITHOUT PRIOR WRITTEN PERMISSION OF PROJECTS UNLIMITED, INC. IS PROHIBITED. ©2003, Projects Unlimited Inc.

REVISION HISTORY							
LTR	DESCRIPTION	DATE	APPROVED				
-	RELEASED FROM ENGINEERING	3/23/2006					
A	REVISED TO INVENTOR 3-D DRAWING TEMPLATE	9/27/2010	B.R.				



NOTES:

- 1. ALL DIMENSIONS ARE IN MILLIMETERS.
- 2. SPECIFICATIONS SUBJECT TO CHANGE OR WITHDRAWL WITHOUT NOTICE.
- 3. THIS PART IS RoHS 2002/95/EC COMPLIANT.
- 4. MICROPHONE CLOTH OVER FACE IS IP51 RATED.

UNLESS OTHERWISE		Designed by	Date	Checked by	Date	Approved by	Date		rawn Date
SPECIFIED: DIMENSIONS ARE IN	SIZE	T.G.	3/23/2006	B.R.	3/23/2006	E.P.	3/24/200	06 9/	27/2010
MILLIMETERS, TOLERANCES ARE ±0.5 AND	A3	PUI audio nc a projects unlimited company			POM-2242P-C33-R				
ANGLES ARE ±3°.	-C33-R.idw				Micro	ohone		Edition -	Sheet 1 / 1

Mouser Electronics

Authorized Distributor

Click to View Pricing, Inventory, Delivery & Lifecycle Information:

PUI Audio:

POM-2242P-C33-R