

Axial Lead & Cartridge Fuses

5×20 mm > Fast-Acting > 487 Series

487 Series, 5×20 mm, Fast-Acting Fuse



Agency Approvals			
Agency	Agency File Number	Ampere Range	
	E10480	8 - 20A	
	J 50293210	8 - 20A	

Electrical Characteristics for Series

% of Ampere Rating	Opening Time		
100%	60 minutes, Minimum		
210%	30 minutes, Maximum		
275%	0.04 sec., Min.; 20 sec. Max.		
400% 0.01 sec., Min.; 1.0 sec. Max.			
1000%	0.03 sec., Max.		

Additional Information







Description

The 487 Series is a 420VAC/420VDC rated 5x20mm fastacting ceramic body fuse, designed to ensure the best coordination between a power supply unit (PSU) and an electrical circuit breaker panel during short-circuit and overcurrent faults. When installed in a PSU, the 487 series fuse opens faster than the circuit breaker and removes the problematic PSU while preventing the circuit breaker from shutting down other critical systems. With 420VAC characteristics, the 487 Series is well suited for highenergy applications like 3-phase power supplies, inverters, and ballasts. With 420VDC characteristics, it is optimal for high-voltage DC power grid in data centers, telecom applications, and intelligent commercial buildings.

Features

- Lower I²t and faster tripping
- High current ratings up to 20A in a 5x20mm footprint
- Rated voltage @ 420VAC, 420VDC
- Available in cartridge and axial leaded versions
- RoHS compliant and Lead-free

RoHS 🗭 c ঝ us 🕰

- Recognized to UL 248-1 and UL 248-14
- Approved to EN 60127-1 and EN 60127-7

Applications

- Telecom power supplies
- Data center server power supplies
- · Higher energy and power efficient applications

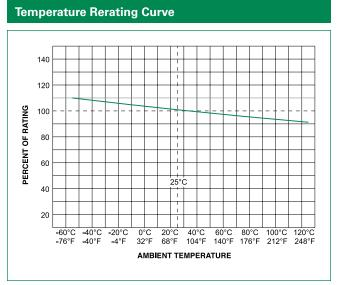


Axial Lead & Cartridge Fuses

5×20 mm > Fast-Acting > 487 Series

Electrical Characteristic Specifications by Item							
Amp Code	Amp Rating	Max Voltage Rating (V)	Interrupting Rating	Nominal Cold Resistance (Ohms)	Nominal Melting I²t (A² sec.)	Agency A c Nus	pprovals
008.	8		300A@420VDC 200A@420VAC	0.0134	65	х	x
010.	10			0.0093	130	х	x
12.5	12.5			0.0078	170	х	х
015.	15			0.0075	190	х	x
016.	16			0.0064	260	х	х
020.	20			0.0043	390	x*	х

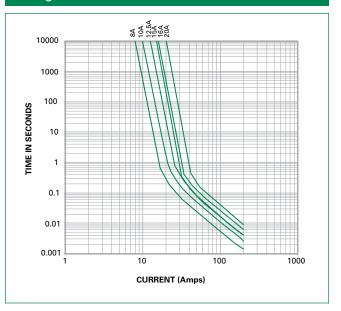
* Additional 750A@250VAC interrupting rating for 20A.



Note:

Rerating depicted in this curve is in addition to the standard derating of 25% for continuous operation.

Average Time Current Curves

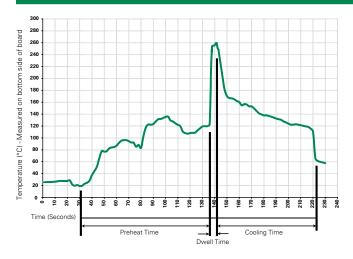




Axial Lead & Cartridge Fuses

5×20 mm > Fast-Acting > 487 Series

Soldering Parameters - Wave Soldering



Recommended Process Parameters:

Wave Parameter	Lead-Free Recommendation		
Preheat: (Depends on Flux Activation Temperature)	Typical Industry Recommendation)		
Temperature Minimum:	100° C		
Temperature Maximum:	150° C		
Preheat Time:	60-180 seconds		
Solder Pot Temperature:	260° C Maximum		
Solder Dwell Time:	2-5 seconds		

Recommended Hand-Solder Parameters:

Solder Iron Temperature: 350° C +/- 5°C

Heating Time: 5 seconds max.

Note: These devices are not recommended for IR or Convection Reflow process.

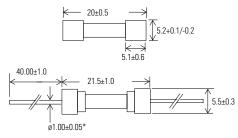
Product Characteristics

Materials	Body: Ceramic Cap: Nickel–plated Brass Leads: Tin–plated Copper		
Terminal Strength	MIL-STD-202, Method 211, Test Condition A		
Solderability	MIL-STD-202 Method 208		
Product Marking	Cap 1: Brand logo, current and voltage ratings Cap 2: Series and agency approval markings		

Operating Temperature	-60°C to +125°C		
Thermal Shock	MIL-STD-202, Method 107, Test Condition B		
Vibration	MIL-STD-202, Method 201		
Moisture Resistance	MIL-STD-202, Method 103, Test Condition A		
Salt Spray	MIL-STD-202, Method 101, Test Condition B		

Dimensions

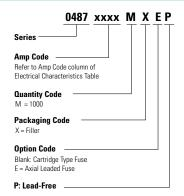
All dimensions in mm



Note:

*Rating of 20A has 1.20±0.05 diameter lead

Part Numbering System



Packaging

i uokuging					
Packaging Option	Packaging Specification	Quantity	Quantity & Packaging Code	Reel Size	
	487 Series				
Bulk	N/A	1000	MX	N/A	
Bulk	N/A	1000	MXE	N/A	

Disclaimer Notice - Information furnished is believed to be accurate and reliable. However, users should independently evaluate the suitability of and test each product selected for their own applications. Littlefuse products are not designed for, and may not be used in, all applications. Read complete Disclaimer Notice at: www.littlefuse.com/disclaimer-electronics.

Mouser Electronics

Authorized Distributor

Click to View Pricing, Inventory, Delivery & Lifecycle Information:

Littelfuse:

<u>048712.5MXEP</u> <u>0487008.MXEP</u> <u>0487010.MXP</u> <u>0487016.MXP</u> <u>048712.5MXP</u> <u>0487010.MXEP</u> <u>0487008.MXP</u> 0487016.MXEP 0487015.MXP</u> <u>0487015.MXEP</u> <u>0487020.MXEP</u> <u>0487020.MXP</u>