## **<b>&TDK** Multilayer Ceramic Chip Capacitors C5750X7R2A475K230KA

RoHS Reach Halogen Free Pb Free

## TDK item description C5750X7R2A475KT\*\*\*\*

Applications	Commercial Grade Please refer to Part No. <u>CGA9N2X7R2A475K230KA</u> for Automotive use.	in the second se
Feature	Mid Voltage (100 to 630V)	1
Series	C5750 [EIA 2220]	6
Status	Production	B

	Size
Length(L)	5.70mm ±0.40mm
Width(W)	5.00mm ±0.40mm
Thickness(T)	2.30mm ±0.20mm
Terminal Width(B)	0.20mm Min.
Terminal Spacing(G)	
Recommended Land Pattern (PA)	4.10mm to 4.80mm
Recommended Land Pattern (PB)	1.20mm to 1.40mm
Recommended Land Pattern (PC)	4.00mm to 5.00mm

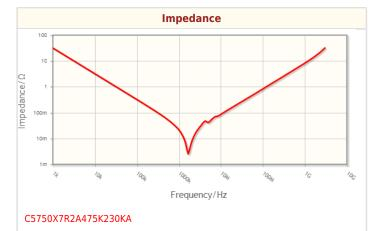
Electrical Characteristics		
Capacitance	4.7µF ±10%	
Rated Voltage	100VDC	
Temperature Characteristic	X7R(±15%)	
Dissipation Factor (Max.)	3%	
Insulation Resistance (Min.)	106ΜΩ	

	Other
Soldering Method	Reflow
AEC-Q200	NO
Packing	Embossed (Plastic)Taping [180mm Reel]
Package Quantity	500pcs

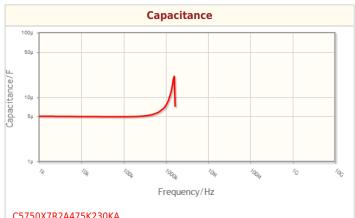
! Images are for reference only and show exemplary products. ! This PDF document was created based on the data listed on the TDK Corporation website.

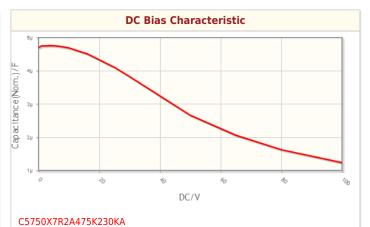
! All specifications are subject to change without notice.

## Characteristic Graphs(This is reference data, and does not guarantee the products characteristics.)

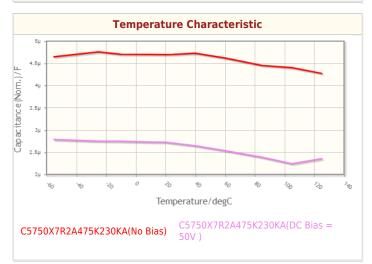


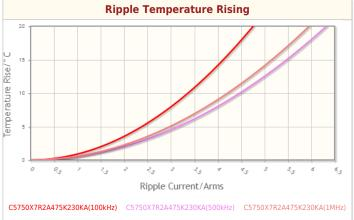












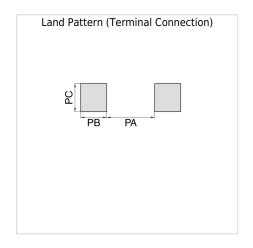
! Images are for reference only and show exemplary products.

! This PDF document was created based on the data listed on the TDK Corporation website.

! All specifications are subject to change without notice.

RoHS Reach Halogen Free Pb Free

## Associated Images



 $!\ \mbox{Images}$  are for reference only and show exemplary products.

! This PDF document was created based on the data listed on the TDK Corporation website.

! All specifications are subject to change without notice.