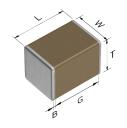


## Multilayer Ceramic Chip Capacitors C4532X5R1A476M280KA

RoHS Reach Halogen Free Pb Free

## **TDK item description** C4532X5R1A476MT\*\*\*\*

Applications	Commercial Grade
Feature	General (Up to 75V)
Series	C4532 [EIA 1812]
Status	Production
Brand	TDK



9	iize
Length(L)	4.50mm ±0.40mm
Width(W)	3.20mm ±0.40mm
Thickness(T)	2.80mm ±0.30mm
Terminal Width(B)	0.20mm Min.
Terminal Spacing(G)	
Recommended Land Pattern (PA)	3.10mm to 3.70mm
Recommended Land Pattern (PB)	1.20mm to 1.40mm
Recommended Land Pattern (PC)	2.40mm to 3.20mm

Electrical Characteristics		
Capacitance	47μF ±20%	
Rated Voltage	10VDC	
Temperature Characteristic	X5R(±15%)	
Dissipation Factor (Max.)	7.5%	
Insulation Resistance (Min.)	2ΜΩ	

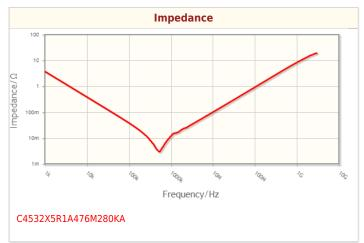
Other		
Soldering Method	Reflow	
AEC-Q200	NO	
Packing	Embossed (Plastic)Taping [180mm Reel]	
Package Quantity	500pcs	

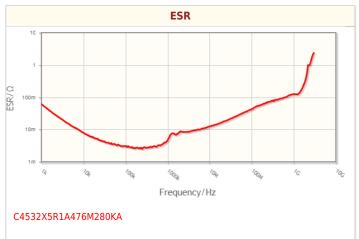
<sup>!</sup> Images are for reference only and show exemplary products.

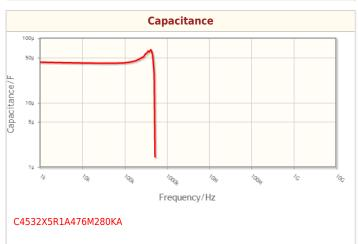
<sup>!</sup> This PDF document was created based on the data listed on the TDK Corporation website.

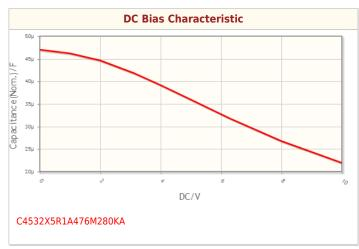
 $<sup>! \ \</sup>mbox{All specifications}$  are subject to change without notice.

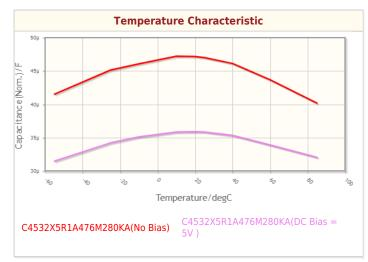
## Characteristic Graphs(This is reference data, and does not guarantee the products characteristics.)

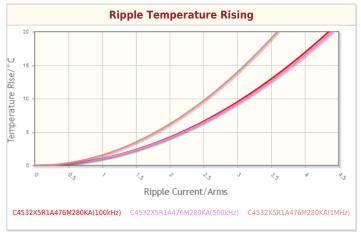












<sup>!</sup> Images are for reference only and show exemplary products.

<sup>!</sup> This PDF document was created based on the data listed on the TDK Corporation website.

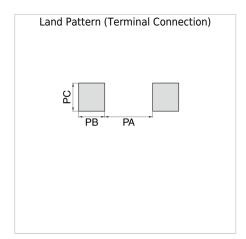
<sup>!</sup> All specifications are subject to change without notice.



3 of 3 Creation Date : October 07, 2022 (GMT)

RoHS Reach Halogen Free Pb Free

## **Associated Images**



<sup>!</sup> Images are for reference only and show exemplary products.

<sup>!</sup> This PDF document was created based on the data listed on the TDK Corporation website.

 $<sup>! \ \</sup>mbox{All specifications}$  are subject to change without notice.