SMT Power Inductor

Round Wire Coils - PG0926NL series









💶 Inductance Range: 0.46µH to 22.0µH

Current Rating: up to 50Apk

• Footprint: 13.4mm x 13.4mm Max

Height: 8.0mm MaxNo Thermal Aging

Electrical Specifications @ 25°C - Operating Temperature -40°C to 130°C¹										
Part Number	Inductance @ Irated² µH TYPICAL	Irated ³ (A)	CONTROLLED ELECTRICAL SPECS		SATURATION⁵ CURRENT Isat (A TYP)		HEATING ⁶ Current idc	CORE LOSS7		
			DCR4 (mΩ) ±12%	INDUCTANCE @0Adc (µ ±20%)	25°C	100°C	(A TYP)	(K2)		
PG0926.461NL	0.42	44	0.55	0.46	50	40	44	32.9		
PG0926.102NL	0.94	30	1.2	1.00	34	27	30	47.6		
PG0926.182NL	1.7	22	2.2	1.80	25	21	22	64.3		
PG0926.282NL	2.6	19	2.9	2.80	20	16	19	80.0		
PG0926.562NL	5.0	14	4.1	5.60	14	11.5	14.5	114.3		
PG0926.722NL	6.8	12	7.0	7.20	12.5	10	12	128.6		
PG0926.872NL	8.4	11	8.0	8.70	11.5	9	11	138.1		
PG0926.113NL	10.6	9.5	12.0	11.50	10.5	8	9.5	157.1		
PG0926.153NL	13.5	8	12.5	15.00	9	7	8	194.8		
PG0926.223NL	20	7	21.0	22.00	7.5	6	7	224.5		

Notes:

- 1. Actual temperature of the component during system operation (ambient plus temperature rise) must be within the standard operating range.
- 2. Inductance at Irated is a typical inductance value for the component taken at rated current.
- 3. The rated current listed is either the saturation current (@ 25°C) or the heating current depending on which value is lower.
- 4. The DCR of the part is measured at an ambient temperature of $20^{\circ}\text{C} \pm 3^{\circ}\text{C}$ from point a to b as shown below on the mechanical drawing.
- 5. The saturation current, Isat, is the current at which the component inductance drop by 20% (typical) at an ambient temperature. This current is determined by placing the component in the specified ambient environment and applying a short duration pulse current (to eliminate self-heating effect) to the component.
- 6. The heating current, Idc, is the DC current required to raise the component temperature by approximately 40°C. The heating current is determined by mounting the component on a typical PCB and applying current for 30

minutes. The temperature is measured by placing the thermocouple on top of the unit under test. Take note that the components' performance varires depending on the system condition. It is suggested that the component be tested at the system level, to verify the temperature rise of the component during system operation.

7. Core loss approximation is based on published core data:

Core Loss = $K1 * (f)^{1.72} * (K2\Delta I)^{2.41}$ in mW

K1 = 8.68E - 10

f = switching frequency in KHz

K1 & K2 = core loss factors

 ΔI = delta I across the component in Ampere

 $K2\Delta I$ = one half of the peak to peak flux density across the component in Gauss

- 8. Unless otherwise specified, all testing is made at 100KHz, 0.1Vac
- Optional Tape and Reel packaging can be ordered by adding a "T" suffix to the
 part number (i.e. PG0926.223NL becomes PG0926.223NLT). Pulse complies with
 industry standard tape and reel specification EIA481. The tape and reel for this
 product has a width (W=32.0mm), pitch (Po=20.0mm) and depth (Ko=8.35mm).

USA 858 674 8100 Germany 49 7032 7806 0 Singapore 65 6287 8998 Shanghai 86 21 62787060 China 86 755 33966678 Taiwan 886 3 4356768

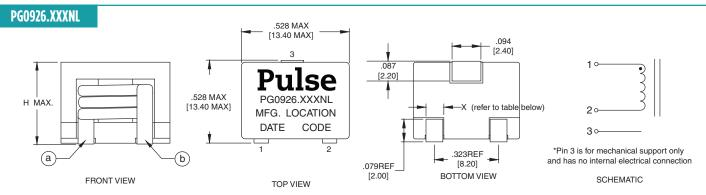
pulseelectronics.com P700.A (05/15)

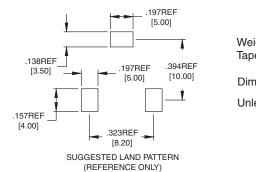
SMT Power Inductor

Round Wire Coils - PG0926NL series





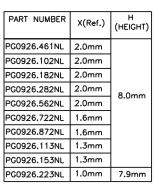




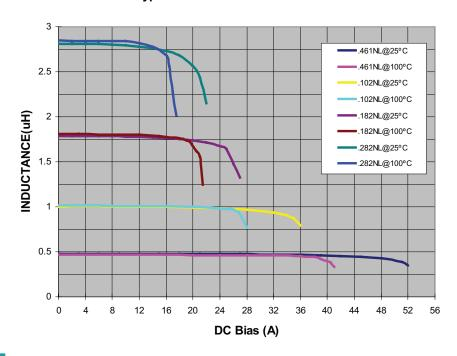
Weight	4.5 grams
Tape and Reel	300/reel

Dimensions: inched mm

Unless otherwise specified, all tolerance are $^{+.010}_{-0.25}$



Typical Inductance vs DC Bias

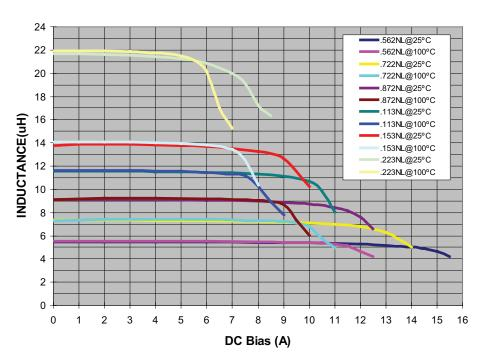


pulseelectronics.com P700.A (05/15)

SMT Power Inductor

Round Wire Coils - PG0926NL series

Typical Inductance vs DC Bias



For More Information

3

Pulse Worldwide Headquarters 12220 World Trade Drive San Diego, CA 92128 U.S.A.	Pulse Europe Einsteinstrasse 1 D-71083 Herren- berg Germany	Pulse China Headquarters B402, Shenzhen Academy of Aerospace Technol- ogy Bldg. 10th Kejinan Road High-Tech Zone	Pulse North China Room 2704/2705 Super Ocean Finance Ctr. 2067 Yan An Road West	Pulse South Asia 135 Joo Seng Road #03-02 PM Industrial Bldg. Singapore 368363	Pulse North Asia 3F, No. 198 Zhongyuan Road Zhongli City Taoyuan County 320 Taiwan R. O. C.
Tel: 858 674 8100	Tel: 49 7032 7806	Nanshan District Shenzen, PR China 518057	Shanghai 200336 China	Tel: 65 6287 8998 Fax: 65 6287 8998	Tel: 886 3 4356768 Fax: 886 3 4356823 (Pulse)

Performance warranty of products offered on this data sheet is limited to the parameters specified. Data is subject to change without notice. Other brand and product names mentioned herein may be trademarks or registered trademarks of their respective owners. © Copyright, 2015. Pulse Electronics, Inc. All rights reserved.



P700.A (05/15)