www.schurter.com/PG07

IEC Appliance Inlet C20, Screw-on Mounting, Front Side, Solder or Quick-connect Terminal





4798



70° C



- Panel Mount:

Screw-on mounting from front side

- 1 Function
- Appliance Inlet, Pin temperature 70 °C, Protection class I
- Solder terminals or quick connect terminals

Approvals

- VDE Certificate Number: 40020659

- UL File Number: E96454

- CCC File Number: 2012010204576578









Other versions on request

- Types for enhanced glow wire test requirements acc. IEC 60695-2-12 and -13 for the use in unattended household equipment acc. IEC 60335-1

References

Alternative: version with line filter C20F; 5130

Weblinks

pdf-datasheet, html-datasheet, General Product Information, Approvals, CE declaration of conformity, RoHS, CHINA-RoHS, REACH, Mating Connectors, e-Shop, SCHURTER-Stock-Check, Distributor-Stock-Check, CAD-Drawings, Accessories, Wire Harnessing, Detailed request for product

Newly available variants corresponding to V-Lock mating cordset. The connector is equipped with a notch intended for use with the latching cordset. The cord latching system prevents against accidental removal of the cordset.

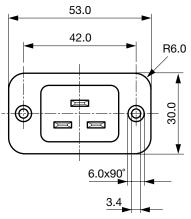
Technical Data

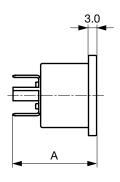
Ratings IEC	16A / 250 VAC; 50 Hz	
Ratings UL/CSA	20A / 250VAC; 60Hz	
Dielectric Strength	> 2.2 kVAC between L-N	
-	> 4 kVAC between L/N-PE	
	(1 min/50 Hz)	
Allowable Operation Temp.	-25 °C to 70 °C	
Degree of Protection	from front side IP 40 acc. to IEC 60529	
Protection Class	Suitable for appliances with protection	
	class I acc. to IEC 61140	
Terminal	Solder terminals or quick connect ter-	
	minals	
Panel Thickness s	Screw: max 8 mm	
	Mounting screw torque max 0.5 Nm	
Material: Housing	Thermoplastic, black, UL 94V-0	

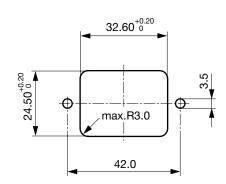
Appliance Inlet	C20 acc. to IEC 60320,
	UL 498, CSA C22.2 no. 42 (for cold
	conditions) pin-temperature 70 °C, 16A,
	Protection Class I

Dimensions

4798







A = 31.5 mm: quick-connect terminals 6.3×0.8 mm

A = 30 mm: quick-connect terminals 4.8 x 0.8 mm

A = 28.5 mm: solder terminals

All Variants

Panel mount	ing Panel Thickness s [mm]	Terminal	Order Number	
Screw	-	Quick connect terminals 6.3 x 0.8 mm	4798.9000	
Screw	-	Quick connect terminals 6.3 x 0.8 mm	4798.9000.21	
Screw	-	Solder terminals	4798.9200	
Screw	-	Solder terminals	4798.9200.21	

Most Popular.

Availability for all products can be searched real-time:http://www.schurter.com/en/Stock-Check/Stock-Check-SCHURTER

Suffix ".21" corresponds to the version with V-Lock mating cordset. The connector is equipped with a notch intended for use with the latching cordset. The cord latching system prevents against accidental removal of the cordset.

Articles for enhanced glow wire test requirements acc. IEC 60695-2-12 and -13 can be ordered with ending ".15" (xxxx.xxxx.15). They are suitable for the use in unattended household equipment acc. IEC 60335-1.

Packaging unit

100 Pcs

Accessories

Description



Wire Harness Wire harness for SCHURTER products





Mating Outlets/Connectors

Category / Description



Connector Overview complete

IEC Connector C19, Rewireable, Straight	4795
IEC Connector C19, Rewireable, Angled	4790
IEC Connector C19. Rewireable. Straight	0104U

Connector further types to 4798

Mating Outlets/Connectors shuttered



Power Cord Overview complete

VAC19KS Overview Power Cord with IEC Appliance Connector C19, V-Lock, straight

Power Cord further types to 4798