





FEATURES

- Small
- Low Noise
- Robust: High Over-Range
- High Reliability
- mV Output: 20mV/V Nominal
- Low Deflection
- Fast
- Essentially Unlimited Cycle Life

APPLICATIONS

- Assembly Forces
- Physical Therapy Devices
- Patient Weight
- Hand Tool Forces
- Chiropractic and Exercise Equipment
- Consumables Monitoring: Copy Equipment and Vending systems
- Appliance Payload Monitoring: Washers, Dryers, Water Weight, Extraction Efficiency
- Appliance Unbalance Monitoring

FX19

Compression Load Cell

SPECIFICATIONS

- High Reliability Design for OEM, Appliance and Medical Applications
- 10 200 lbf Ranges
- Compact Coin Cell Package
- Anti-Rotation Mounting Features
- CE Compliance

The **FX19** units are intended for OEM use in laboratory, hospital or consumer product applications, establishing a breakthrough price/performance value for compression load cells. The FX19 is a 1% load cell device with full scale ranges of 10, 25, 50 or 100 and 200lbf compression. This new, low-cost technology enables force sensing in a whole new class of "smart" consumer and medical products.

MEAS' proprietary Microfused™ technology, derived from demanding aerospace applications, employs micro-machined piezoresistive strain gages fused with high temperature glass to a high performance stainless steel force measuring flexure. Microfused™ technology eliminates age-sensitive organic epoxies used in traditional load cell designs, providing excellent long term span and zero stability. Operating at very low strains, Microfused™ technology provides an essentially unlimited cycle life expectancy, superior resolution, high over-range capabilities and a ratiometric span of 20mV/V. The combination of stamped flexures and micro miniaturized MEMs strain gages permits low costs to be achieved in high volume OEM applications ranging from disposable medical devices to durable appliances and exercise equipment.



STANDARD RANGES

Range	lbf
0 to 0010	•
0 to 0025	•
0 to 0050	•
0 to 0100	•
0 to 0200	•

PERFORMANCE SPECIFICATIONS

Supply Voltage: 5.0V, Ambient Temperature: 25°C (unless otherwise specified) PARAMETERS MIN TYP MAX UNITS NOTES						
	IVIIIV		IVIAA	V	NOTES	
Recommended Excitation		5		•		
Full Scale Output Span	16	20	24	mV/V		
Full Scale Output Span (200lbf)	34.2	36	37.8	mV/V		
Zero Offset	-15		15	mV/V		
Non-Linearity	-1		1	%Span		
Hysteresis	-0.80		0.80	%Span		
Thermal Zero Shift	-0.05		0.05	%Span / °C		
Thermal Sensitivity Shift	-0.05		0.05	%Span / °C		
Insulation Resistance	50			ΜΩ	@500V _{DC}	
Maximum Overload		250		%FS		
Maximum Overload (200lbf)		150		%FS		
Operating Temperature	0		50	°C		
Storage Temperature	-40		+85	°C		
Creeping			0.5	%Span	F.S. span in 3min	
Zero Drift			0.5	%Span	Load F.S. 3min	
Zero Return	-0.8		0.8	%Span		
Span Repeat	-0.8		0.8	%Span		
Humidity	0		90	%R.H.		
Deflection		0.05		mm	At Rated Load	
Input Resistance	2.4	3	3.6	kΩ		
Output Resistance	1.76	2.2	2.64	kΩ		

For custom configurations, consult factory.

CE Compliance IEC61000-4-2 [4 kV/ 4 kV (Air/Contact)]

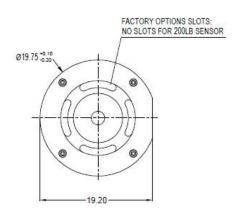
IEC61000-4-3 (3 V/m)

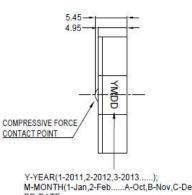
IEC55022 Class A



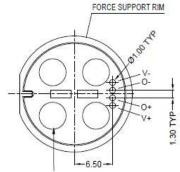
DIMENSIONS

FX1900-0000



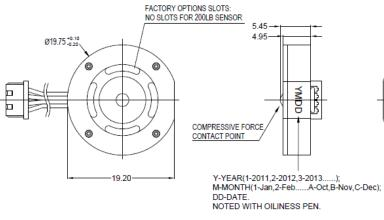


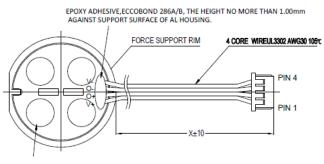
M-MONTH(1-Jan,2-Feb.....A-Oct,B-Nov,C-Dec); DD-DATE. NOTED WITH OILINESS PEN.



DELICATE SENSOR ELEMENTS INSIDE THE 4 BUMPS PROTRUDING 1.0MM MAX ABOVE RIM, DO NOT APPLY

FX1900-XXX1

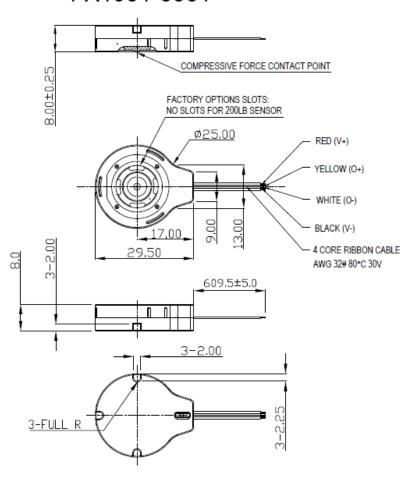




THE PUMP OF RUBBER SHOULD BE FREE FROM PRESS & SCRATCH. THE HIGHNESS NO MORE THAN 1.0mm AGAINST SUPPORT SURFACE OF AL HOUSING.

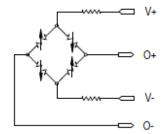


FX1901-0001

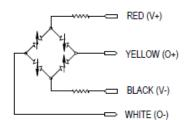


WIRING INFORMATION

FX1900-0000

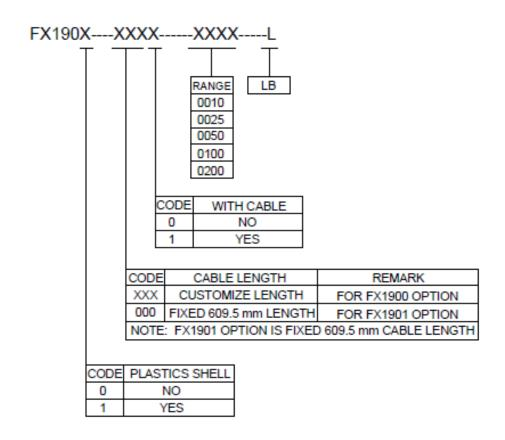


FX1900-XXX1 FX1901-0001





ORDERING INFORMATION



NORTH AMERICA

Measurement Specialties, Inc., a TE Connectivity Company Tel: 1-800-522-6752

Email: customercare.lcsb@te.com

EUROPE

MEAS France SAS, a TE Connectivity company Tel: +31-73-624-6999

Email: customercare.lcsb@te.com

ASIA

Measurement Specialties (China), Ltd., a TE Connectivity Company Tel: +86 400-820-6015

Email: customercare.shzn@te.com

TE.com/sensorsolutions

Measurement Specialties, Inc., a TE Connectivity company.

Measurement Specialties, TE Connectivity, TE Connectivity (logo) and EVERY CONNECTION COUNTS are trademarks. All other logos, products and/or company names referred to herein might be trademarks of their respective owners.

The information given herein, including drawings, illustrations and schematics which are intended for illustration purposes only, is believed to be reliable. However, TE Connectivity makes no warranties as to its accuracy or completeness and disclaims any liability in connection with its use. TE Connectivity's obligations shall only be as set forth in TE Connectivity's Standard Terms and Conditions of Sale for this product and in no case will TE Connectivity be liable for any incidental, indirect or consequential damages arising out of the sale, resale, use or misuse of the product. Users of TE Connectivity products should make their own evaluation to determine the suitability of each such product for the specific application.

© 2015 TE Connectivity Ltd. family of companies All Rights Reserved