## **Product data sheet**

# Connectors for medical applications

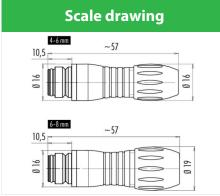


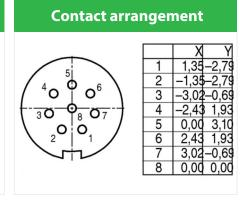
Product description Contacts: 8, female cable connector, cable outlet 4 - 6 mm, lightgrey

Area Snap-in IP67, miniature Series 720 MED

Order number 99 9126 400 08







You can find the component part drawing and assembly instructions on the next page.

# Technical data

## **General values**

Connector design Connector locking system Termination Wire gauge (mm) Wire gauge (AWG) Cable outlet Upper limit temperature Lower limit temperature female cable connector snap solder 0,25 mm² 24 4,0 - 6,0 mm 85 °C -40 °C

## **Electrical values**

Rated current (40 °C) 2 A Rated voltage 125 V Rated impulse voltage 1500 V Pollution degree 2 Overvoltage category П Insulating material group Volume resistivity  $\leq$  3 m $\Omega$  $\geq 10^{10}\Omega$ Insulation resistance not shielded EMC compliance Degree of protection IP67 > 500 Mating cycles Mechanical operation

## **Material**

Contact material CuZn (brass)
Contact plating Au (gold)
Contact body material PA (UL 94 V-0)
Housing material PA

# **Product data sheet**

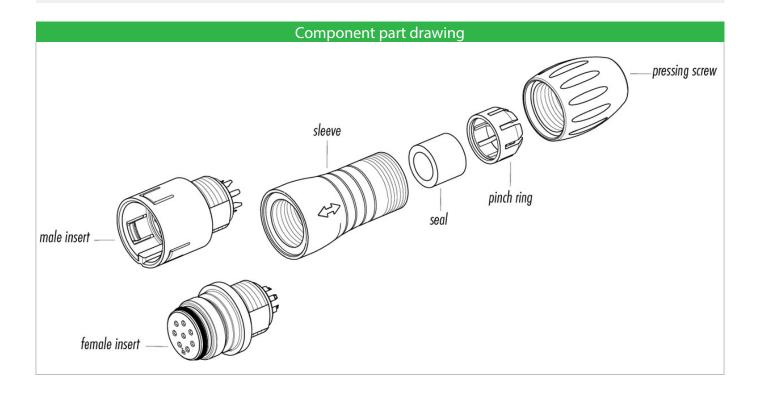
# Connectors for medical applications

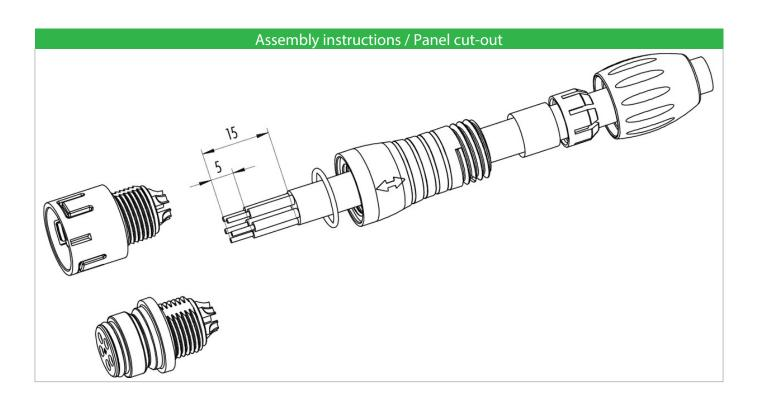


Product description Contacts: 8, female cable connector, cable outlet 4 - 6 mm, lightgrey

Area Snap-in IP67, miniature Series 720 MED

Order number 99 9126 400 08





## Product data sheet

# Connectors for medical applications



Product description Contacts: 8, female cable connector, cable outlet 4 - 6 mm, lightgrey

Area Snap-in IP67, miniature Series 720 MED

Order number 99 9126 400 08

# Security notices

The connector must not be connected or separated under load. Non-observance and incorrect use can result in personal injury.

The connectors are designed for use in plant, control system and electrical equipment. The end user is responsible for checking whether the connectors are suitable for use in other applications.

To prevent the connector being opened unintentionally when used in electrical circuits containing hazardous life parts, the thread between the housing and the connector head must be secured using a suitable cyanoacrylate adhesive. This does not apply to connectors used in SELV and PELV circuits according to IEC 61140 (EN 61140, VDE 0140-1).

Connectors used in electrical circuits containing hazardous life parts must only be assembled and used by or under the supervision of persons with the requisite electrotechnical training, taking the applicable regulations and standards into account.

Connectors with degree of protection IP 67 and IP 68 are not suitable for use under water. When used outdoors, the connectors must be separately protected against corrosion. For further information about IP degrees of protection refer to 'Technical support' in the Download Centre.