



IEC Inlet with Line Filter

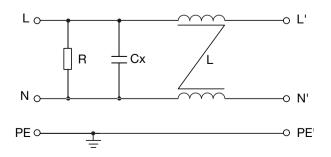
- IEC320-C14 Filtered Inlet
- Screw Mount
- Compact Design
- Medical Applications
- 1, 3, 6 & 10A Rating
- 6.3 x 0.8mm Faston Terminals
- Bleed Resistor
- Shielded Metal Body
- Wide Operating Temperature Range
- 3 Year Warranty



The FASM combines an EMI filter with an IEC320-C14 inlet, to provide excellent attenuation in a compact module. It has a low earth leakage of 5µA @250VAC for medical equipment applications. When fitted to mains powered equipment, they provide excellent attenuation to conducted electro-magnetic interference from the mains supply, whilst reducing any conducted emissions from within the equipment onto the mains supply. Suitable for class I appliances, all models feature a shielded metal body, and are fitted with a bleed resistor to safely discharge the filter capacitors when power is disconnected. Safety approvals are EN60939-2 for passive filters & ANSI/UL1283 for EMI filters. They feature a wide operating temperature range of -40°C to +110°C with full power operation up to +50°C.

Specifications										
Characteristics	Minimum	Typical	Maximum	Units	Notes and Conditions					
Input Voltage	0	115/230	264	VAC						
Input Frequency	DC		400	Hz						
Rated Current	1		10	Α	See models and ratings table					
Earth Leakage Current	2		5	μΑ	See models and ratings table					
MTBF	1.75			MHrs	MIL-STD 217F					
Flammability Rating	UL94V-2									
Temperature Operating	-40		110	°C	See derating curve					
Safety Approvals	EN60939-2			Passive filter units for EMI suppression						
	ANSI/UL1283			Electromagnetic Interference Filters						
Terminals	Faston 6.3 x 0	Faston 6.3 x 0.8mm straight								
Protection Class	Suitable for ap	Suitable for appliances with protection Class I								
Dielectric Strength		1500		VAC						

Electrical Schematic



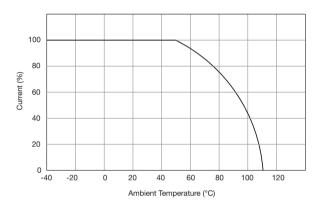




Models & Ratings

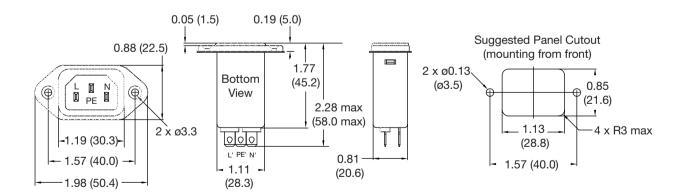
Rated Leakage Current		je Current	Inductance at 10 kHz.	Capacitance						
Current at 50 °C	115 VAC/ 60 Hz	250 VAC/ 50 Hz	0.25 V L	Сх	Су	Resistance	Weight	Application	Mounting	Filter
1 A	2 μΑ	5 μΑ	2 x 6.5 mH	0.1 μF	None	1 ΜΩ	38 g	Medical	Screw	FASMA01SFR
3 A	2 μΑ	5 μΑ	2 x 2.5 mH	0.1 μF	None	1 ΜΩ	38 g	Medical	Screw	FASMA03SFR
6 A	2 μΑ	5 μΑ	2 x 0.8 mH	0.1 μF	None	1 ΜΩ	38 g	Medical	Screw	FASMA06SFR
10 A	2 μΑ	5 μΑ	2 x 0.2 mH	0.1 μF	None	1 ΜΩ	41 g	Medical	Screw	FASMA10SFR

Thermal Derating



Mechanical Details

All dimensions in inches (mm)







Typical Attenuation Curves

Per CISPR 17, 50 Ω system

Asymmetrical (Common Mode)

Symmetrical (Differential Mode)

FASMA01SFR dB 70 60 50 40 30 20 10 0 -10 -20

1M

10M

100k

10k

