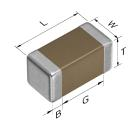
Multilayer Ceramic Chip Capacitors C0603X5R0J224K030BB

RoHS Reach Halogen Free Pb Free

TDK item description C0603X5R0J224KT****

Applications	Commercial Grade
Feature	General General (Up to 75V)
Series	C0603 [EIA 0201]
Status	Production



Size		
Length(L)	0.60mm ±0.03mm	
Width(W)	0.30mm ±0.03mm	
Thickness(T)	0.30mm ±0.03mm	
Terminal Width(B)	0.10mm Min.	
Terminal Spacing(G)	0.20mm Min.	
Recommended Land Pattern (PA)	0.25mm to 0.35mm	
Recommended Land Pattern (PB)	0.20mm to 0.30mm	
Recommended Land Pattern (PC)	0.25mm to 0.35mm	

	Electrical Characteristics	
Capacitance	220nF ±10%	
Rated Voltage	6.3VDC	
Temperature Characteristic	X5R(±15%)	
Dissipation Factor (Max.)	10%	
Insulation Resistance (Min.)	454ΜΩ	

Other		
Soldering Method	Reflow	
AEC-Q200	NO	
Packing	Punched (Paper)Taping [180mm Reel]	
Package Quantity	15000pcs	

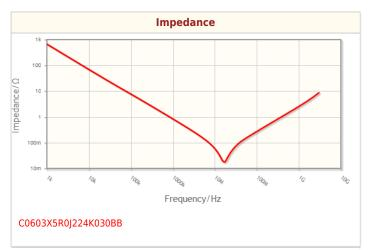
[!] Images are for reference only and show exemplary products.

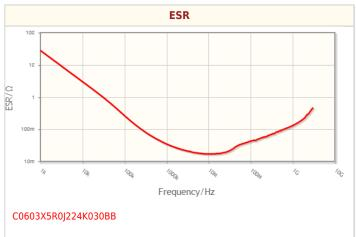
[!] This PDF document was created based on the data listed on the TDK Corporation website.

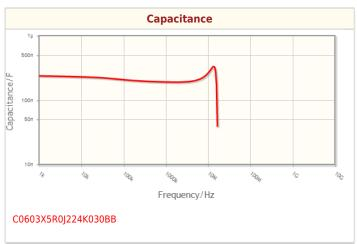
[!] All specifications are subject to change without notice.

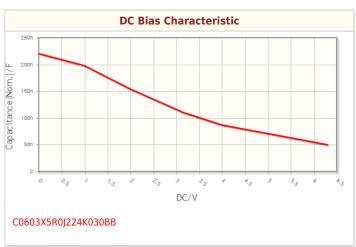
公TDK

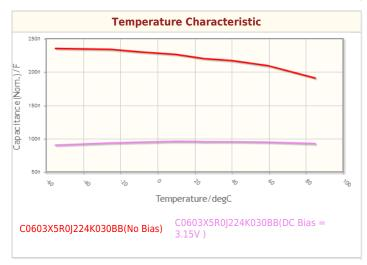
Characteristic Graphs(This is reference data, and does not guarantee the products characteristics.)

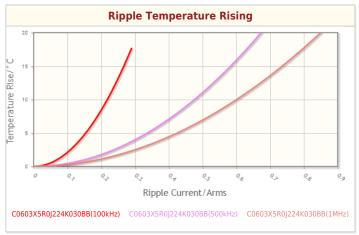












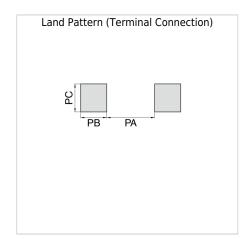
[!] Images are for reference only and show exemplary products.

[!] This PDF document was created based on the data listed on the TDK Corporation website.

[!] All specifications are subject to change without notice.



Associated Images



 $^{!\ \}mbox{Images}$ are for reference only and show exemplary products.

[!] This PDF document was created based on the data listed on the TDK Corporation website.

[!] All specifications are subject to change without notice.