Note: This datasheet may be out of date.

Please download the latest datasheet of BLM18SG121TZ1# from the official website of Murata Manufacturing Co., Ltd.

http://www.murata.com/en-us/products/productdetail?partno=BLM18SG121TZ1%23

"#" indicates a package specification code.

BLM18SG121TZ1#









< List of part numbers with package codes >

BLM18SG121TZ1J

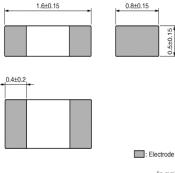
BLM18SG121TZ1B

BLM18SG121TZ1D



Appearance & Shape







(in mm)



Applications

Automotive Usage

Infotainment



Packaging Information

Packaging	Specifications	Standard Packing Quantity
J	330mm Paper Tape	30000
В	Bulk(Bag)	1000
D	180mm Paper Tape	10000



Features

- 1. Low DC Resistance/Large Rated Current.
- 2. BLM18S series can be used in high current circuits due to its low DC resistance.
 - It can match power lines to a maximum of 6ADC.
- 3. Ni+Sn plating structure of the external electrodes provides excellent solder heat resistance.

1 of 3

- 1. This datasheet is downloaded from the website of Murata Manufacturing Co., Ltd. Therefore, it's specifications are subject to change or our products in it may be discontinued without advance notice. Please check with our sales representatives or product engineers before ordering.
- 2. This datasheet has only typical specifications because there is no space for detailed specifications
- Therefore, please review our product specifications or consult the approval sheet for product specifications before ordering



http://www.murata.com/en-us/products/productdetail?partno=BLM18SG121TZ1%23

Note: This datasheet may be out of date.

Manufacturing Co., Ltd.

Please download the latest datasheet of BLM18SG121TZ1# from the official website of Murata

"#" indicates a package specification code.

BLM18SG121TZ1#



Specifications

Shape	SMD
Size Code (in inch)	0603
Length	1.6mm
Length Tolerance	±0.15mm
Width	0.8mm
Width Tolerance	±0.15mm
Thickness	0.5mm
Thickness Tolerance	±0.15mm
Operating Temperature Range	-55°C to 125°C
Mass(typ.)	0.004g
Number of Circuit	1
Rated Current (at 85°C)	3A
Rated Current (at 125°C)	1A
DC Resistance(max.)	0.025Ω
Impedance (at 100MHz)	120Ω
Impedance (at 100MHz) Tolerance	±25%
Size Code (in mm)	1608

2 of 3

1. This datasheet is downloaded from the website of Murata Manufacturing Co., Ltd. Therefore, it's specifications are subject to change or our products in it may be discontinued without advance notice. Please check with our sales representatives or product engineers before ordering.

2. This datasheet has only typical specifications because there is no space for detailed specifications.

Therefore, please review our product specifications or consult the approval sheet for product specifications before ordering.



BLM18SG121TZ1#

Please download the latest datasheet of BLM18SG121TZ1# from the official website of Murata

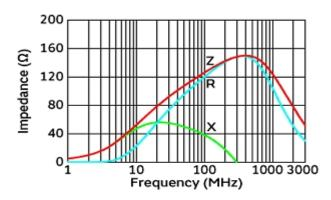
Manufacturing Co., Ltd.

http://www.murata.com/en-us/products/productdetail?partno=BLM18SG121TZ1%23

Note: This datasheet may be out of date.

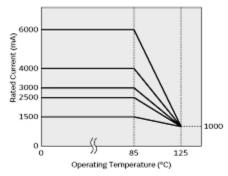
"#" indicates a package specification code.

Product Data



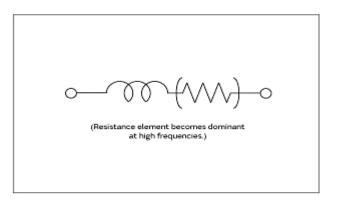
In operating temperature exceeding +85°C, derating of current is necessary for BLM18SG_T□1 series. Please apply the derating curve shown in chart according to the operating temperature.

Derating of Rated Current



Impedance-Frequency Characteristics





Equivalent Circuit

3 of 3

Attention

1. This datasheet is downloaded from the website of Murata Manufacturing Co., Ltd. Therefore, it's specifications are subject to change or our products in it may be discontinued without advance notice. Please check with our sales representatives or product engineers before ordering.

2. This datasheet has only typical specifications because there is no space for detailed specifications.

Therefore, please review our product specifications or consult the approval sheet for product specifications before ordering.

