

Product Search Data Sheet

Note: This datasheet may be out of date

Please download the latest datasheet of BLM18PG121SH1# from the official website of Murata Manufacturing Co., Ltd.

https://www.murata.com/en-us/products/productdetail?partno=BLM18PG121SH1%23

BLM18PG121SH1#

"#" indicates a package specification code.

In Production RoHS REACH AEC-

< List of part numbers with package codes > BLM18PG121SH1J BLM18PG121SH1D BLM18PG121SH1B

0.4±0.2

1.6±0.15





0.8±0.

: Electrode

(in mm)

0.8±0.15

 The chip ferrite beads BLM series is designed to function nearly as a resistor at noise frequencies, which greatly reduces the possibility of resonance and leaves signal wave forms undistorted.
BLM series is effective in circuits without stable

ground lines because BLM series does not need a connection to ground.

2.The nickel barrier structure of the external electrodes provides excellent solder heat resistance.3.BLM_P series can be used in high current circuits due to its low DC resistance. It can match power lines to a maximum of 3ADC.

Applications

Automotive Usage	Powertrain/Safety
---------------------	-------------------

Packaging Information

Packaging	Specifications	Minimum Order Quantity
J	330mm Paper Tape	10000
D	180mm Paper Tape	4000
В	Bulk(Bag)	1000

Attention

1. This datasheet is downloaded from the website of Murata Manufacturing Co., Ltd. Therefore, it's specifications are subject to change or our products in it may be discontinued without advance notice. Please check with our sales representatives or product engineers before ordering.

2. This datasheet has only typical specifications because there is no space for detailed specifications.

Therefore, please review our product specifications or consult the approval sheet for product specifications before ordering



Note: This datasheet may be out of date

Please download the latest datasheet of BLM18PG121SH1# from the official website of Murata Manufacturing Co., Ltd.

https://www.murata.com/en-us/products/productdetail?partno=BLM18PG121SH1%23

BLM18PG121SH1#

"#" indicates a package specification code.



SMD Shape 1608 Size Code (in mm) Size Code (in inch) 0603 Length 1.6mm Length Tolerance ±0.15mm Width 0.8mm Width Tolerance ±0.15mm Thickness 0.8mm Thickness Tolerance ±0.15mm Impedance (at 100MHz) 120Ω Impedance (at 100MHz) Tolerance ±25% Rated Current (at 85°C) 2A Rated Current (at 125°C) 1A DC Resistance(max.) 0.05Ω **Operating Temperature Range** -55°C to 125°C Mass(typ.) 0.005g Number of Circuit 1

2 of 3

Attention

1. This datasheet is downloaded from the website of Murata Manufacturing Co., Ltd. Therefore, it's specifications are subject to change or our products in it may be discontinued without advance notice. Please check with our sales representatives or product engineers before ordering.

without advance notice. Please check with our sales representatives or product engineers before ordering. 2.This datasheet has only typical specifications because there is no space for detailed specifications.

Therefore, please review our product specifications or consult the approval sheet for product specifications before ordering



Note: This datasheet may be out of date.

Please download the latest datasheet of BLM18PG121SH1# from the official website of Murata Manufacturing Co., Ltd.

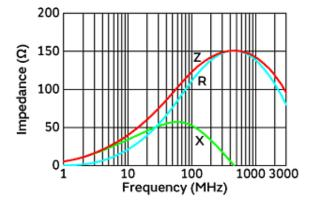
https://www.murata.com/en-us/products/productdetail?partno=BLM18PG121SH1%23

BLM18PG121SH1#

"#" indicates a package specification code.

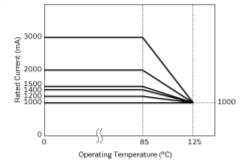


INNOVATOR IN FLEC



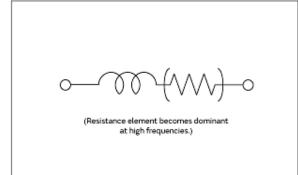
In operating temperature exceeding +85°C, derating of current is necessary for BLM18PG series. Please apply the derating curve shown in chart according to the operating temperature.

Derating of Rated Current



Impedance-Frequency Characteristics

Derating of Rated Current



Equivalent Circuit

3 of 3

Attention

 This datasheet is downloaded from the website of Murata Manufacturing Co., Ltd. Therefore, it's specifications are subject to change or our products in it may be discontinued without advance notice. Please check with our sales representatives or product engineers before ordering.
This datasheet has only typical specifications because there is no space for detailed specifications.

Therefore, please review our product specifications or consult the approval sheet for product specifications before ordering.

