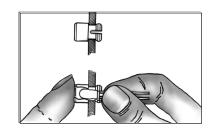
LED LENS CAPS

Designed for use with T-1 or T-1 3/4 LEDs, these Lens Caps are available in round or square configurations. They snap-mount through the front panel for easy, light-finger pressure, intsallation. The LED is inserted into the cap from behind the panel and held securely in place.

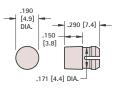
The Lens Cap protects the LED from physical damage while guarding the components from electrostatic discharge (ESD), up to 16KV. More economical than indicator light assemblies, the caps feature striated lines and fresnel rings which permit up to 180 viewing angles with either diffused or non-diffused LED's. They provide exceptionally high contrast and visibility.

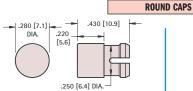




MATERIAL: Polycarbonate

Available in Red, Green, Yellow and Clear





.190 [4.9] .290 [7.4] .060 [1.52]

FIG. 3 T-1

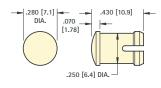


FIG. 1 T-1 STANDARD HEIGHT

8665 CLEAR

STANDARD HEIGHT

FIG. 2 T-1 3/4

LOW PROFILE

FIG. 4	T-1 3/4
--------	---------

CAT. NO.	COLOR	FIG. No.	LED Size	MTG. HOLE Size	MIN. MTG. Centers	PANEL Thickness
8650	RED					
8651	GREEN	1	T-1	.171 (4.3)	.250 (6.4)	.031062 (.79/1.57)
8652	YELLOW	'	1-1	.1/1 (4.3)	.230 (0.4)	.031002 (.18/1.31)
8653	CLEAR]				
8662	RED					
8663	GREEN	، ا	T-1 3/4	.250 (6.4)	.375 (9.5)	.062125 (1.57/3.18)
8664	YFIIOW	4	1-1 3/4	.230 (0.4)	.313 (8.3)	.002120 (1.01/0.10)

LUW FRU	TILL					
CAT. NO.	COLOR	FIG. No.	LED Size	MTG. HOLE Size	MIN. MTG. CENTERS	PANEL Thickness
8656	RED					
8657	GREEN	3	T-1	.171 (4.3)	.250 (6.4)	.062125 (1.57/3.18)
8658	YELLOW	٥				
8659	CLEAR					
8668	RED					
8669	GREEN	4	T-1 3/4	.250 (6.4)	.375 (9.5)	.031250 (.79/6.4) (See Note)
8670	YELLOW					
8671	CLEAR					(see note)

SQUARE CAPS

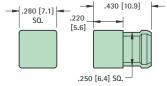
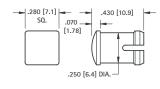


FIG. 5 T-1 3/4

[4.9] SQ. .060 .171 [4.4] DIA.

FIG. 6 T-1



LOW PROFILE

FIG. 7 T-1 3/4

CAT. NO.	COLOR	FIG. No.	LED Size	MTG. HOLE Size	MIN. MTG. CENTERS	PANEL THICKNESS
8680	RED			250		
8681	GREEN	5	5 T-1 3/4	.250 (6.4) SOUARE	.375 (9.5)	.062125 (1.57/3.18)
8682	YELLOW					
8683	CLEAR			OQUARL		

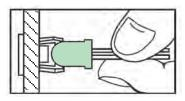
CAT. NO.	COLOR	FIG. No.	LED Size	MTG. HOLE Size	MIN. MTG. Centers	PANEL THICKNESS
8674	RED					
8675	GREEN	6	T-1	.171 (4.3)	.250 (6.4)	.062125 (1.57/3.18)
8676	YELLOW	U	1-1	.1/1 (4.3)	.230 (0.4)	.002123 (1.31/3.10)
8677	CLEAR					
8686	RED					
8687	GREEN	7	T-1 3/4	.250 (6.4)	.375 (9.5)	.031250 (.79/6.4)
8688	YELLOW	'	1-1 3/4	.230 (0.4)	.313 (8.3)	(See Note)
8689	CLEAR					(see note)

Note: When mounting T-1 3/4 Low Profile Caps (Fig. 4 or Fig. 7) in panels .125 (3.2) thick or less a spacer must be used. Spacer CAT. NO. 8692 MATERIAL: White Nylon .375 (9.5) O.D. × 1/4 I.D. × 1/8 Lg.

"SNAP-IN" T-1 & T-1 3/4 LED HOLDERS



Designed for use with T-1 or T-1 3/4 LED's in .060 (1.52) - .070 (1.78) thick panels. The holder snaps into the front panel with easy, light-finger pressure. The LED snaps into the holder from behind the panel and is held securely in place.



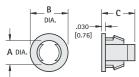


Tel (718) 956-8900 • Fax (718) 956-9040

(800) 221-5510 • kec@keyelco.com

MATERIAL: Nylon 6/6, Black

CAT. NO.	LED Size	A	В	C	MTG. HOLE Size
8309	T-1	.114 (2.9)	.232 (5.9)	.188 (4.8)	.171 (4.3)
8310	T-1 3/4	.200 (5.0)	.315 (8.0)	.274 (6.9)	.250 (6.4)



KEYSTONE