SERIES 62A,V,D

1/2" Package

FEATURES

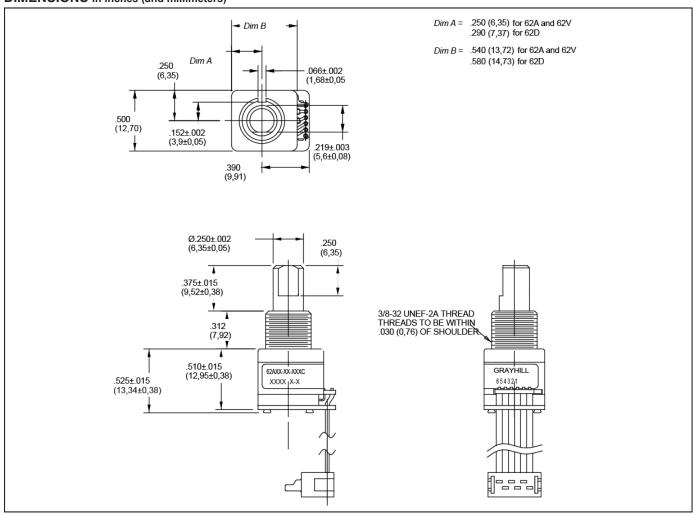
- Low Cost
- Long Life
- Available in 3.3 or 5.0 Vdc Operating Voltages
- High Torque Version to Emphasize Rotational Feel
- Economical Size
- Optically Coupled for More than a Million Cycles
- Optional Integral Pushbutton
- Compatible with CMOS, TTL and HCMOS Logic Levels
- Available in 12,16, 20, 24 and 32 Detent Positions (Non-detent also available)
- Choice of Cable Lengths and Terminations

APPLICATIONS

- Global Positioning/Driver Information Systems
- Medical Equipment

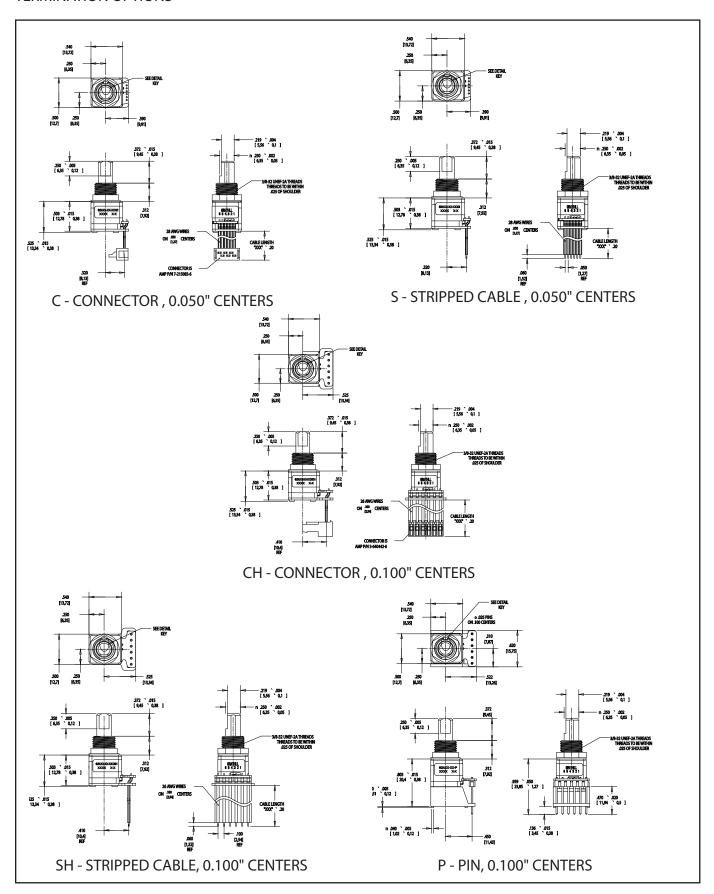


DIMENSIONS in inches (and millimeters)





TERMINATION OPTIONS

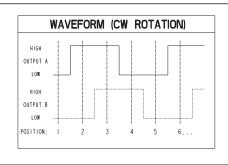




SUPPLY CURRENT & LOGIC OUTPUT CHARACTERISTICS

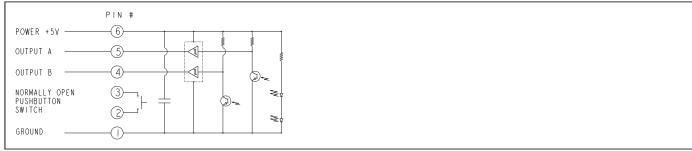
		A & D STYLE	V STYLE
OPERATING VOLTAGE:		5.00±.25 Vdc.	3.30±.125 Vdc.
SUPPLY CURRENT:		30 mA MAXIMUM.	50 mA MAXIMUM.
LOGIC OUTPUT CHARACTERISTICS:	SMT OPTICS	PUSH-PULL OUTPUTS COMPATIBLE WITH CMOS, TTL AND HCMOS LOGIC.	
		LOGIC HIGH: V _{OH} = 4.5 Vdc MIN AT I _{OH} = -8.0 mA & V _{cc} =5.00 Vdc.	N / A
		LOGIC LOW: V _{OL} = 0.5 Vdc MAX AT I _{OL} = 8.0 mA.	N / A
	WIREBOND OPTICS	OPEN COLLECTOR PHOTOTRANSISTOR OUTPUT.	
		LOGIC HIGH: V_{OH} = 3.8 Vdc MIN at V_{CC} = 5.00 Vdc WITH 2.2K Ω PULL-UP RESISTOR.	LOGIC HIGH: v_{oh} = 2.3 Vdc MIN at v_{cc} =3.30 Vdc WITH 2.2K Ω PULL-UP RESISTOR.
		LOGIC LOW: V_{OL} = 0.8 Vdc MAX AT I_{OL} = 2.0 mA WITH 2.2K Ω PULL-UP RESISTOR.	LOGIC LOW: V _{OL} = 0.8 Vdc MAX AT I _{OL} = 1.0 mA WITH 2.2KΩ PULL-UP RESISTOR.

WAVEFORM AND TRUTH TABLE Standard Quadrature 2-Bit Code




TRUTH TABLE (CW ROTATION)					
POSITION	OUTPUT A	OUTPUT B			
I					
2	0				
3	0	0			
4		0			
BLANK = LOGIC LOW					

CIRCUITRY: SURFACE MOUNT OPTICS Pushpull Outputs (62A22, 62A15, 62A11)



CIRCUITRY: WIREBOND OPTICS Open Collector Outputs (All Others)





SPECIFICATIONS

Electrical and Mechanical Ratings

Pushbutton Rating: 5 Vdc, 10 mA, resistive Pushbutton Contact Resistance: less than 10 ohms (TTL or CMOS compatible)
Pushbutton Life: 3 million actuations min.

Pushbutton Contact Bounce: less than 4 mS at make and less than 10 mS at break **Pushbutton Actuation Force:** 1000 ±300 grams

Pushbutton Travel: .010/.025 inch Coding: 2-bit quadrature coded output Voltage Breakdown: 250 Vac between

mutually insulated parts

Rotational Life: 1,000,000 cycles minimum (One cycle is a rotation through all positions and a full return)

Optical Rise and Fall Times: less than 30 mS maximum

Operating Torque:

Style A and V: 2.0 ±1.4 in-oz. initially Style D: 3.5 ±1.4 in-oz initially Non-detent: less than 1.5 in-oz initially **Shaft Push Out Force:** 45 lbs minimum **Mounting Torque:** 15 in-lbs maximum **Terminal Strength:** 15 lbs cable pull-out force

minimum

Operating Speed: 100 RPM maximum Axial Shaft Play: .010 maximum

Environmental Ratings

Operating Temperature Range: -40°C to 85°C

Storage Temperature Range:

-55°C to 100°C

Relative Humidity: 90-95% at 40°C

for 96 hours

Vibration Resistance: Harmonic motion with amplitude of 15G, within a varied 10 to 2000 Hz frequency for 12 hours per MIL-STD-202, Method 204

Mechanical Shock: Test 1: 100G for 6 mS, half sine, 12.3 ft/s; Test 2: 100G for 6 mS, sawtooth, 9.7 ft/s

Materials and Finishes

Code Housing: Reinforced thermoplastic

Shaft: Zinc or aluminum **Bushing:** Zinc casting

Shaft Retaining Ring: Stainless steel Detent Spring: Stainless steel

Printed Circuit Boards: NEMA grade FR-4

gold over nickel or palladium **Terminals:** Brass, tin-plated

Mounting Hardware: One brass, nickel-plated nut and zinc-plated spring steel with clear trivalent chromate finish lockwasher supplied with each switch. Nut is 0.094 inches thick by 0.435 inches across flats. **Rotor:** Thermoplastic

Code Housing: Thermoplastic
Pushbutton Dome: Stainless steel
Dome Retaining Disk: Thermoplastic
Pushbutton Housing: Thermoplastic
Phototransistor: Planar Silicon NPN
Infrared Emitter: Gallium aluminum arsenide

Pushbutton Contact: Brass, nickel-plated Flex Cable: 28 AWG, stranded/top coated wire, PVC coated on .050 or .100" centers (cabled

ersion)

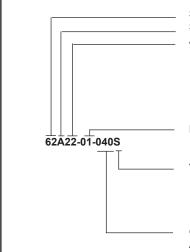
Header Pins: Phospher bronze, tin-plated

Spacer: ABS

Non-detent (Styles A&V only)

Backplate/Strain Relief: Stainless steel

ORDERING INFORMATION



Series

Style: A = 1/2" package, 5.0 Vdc Input, D = high torque w/5.0 Vdc input, V = 3.3 Vdc input Angle of Throw:

Detent

 $\begin{array}{lll} 11 = 11.25^{\circ} \text{ or } 32 \text{ positions} & 01 = 11.25^{\circ} \text{ or } 32 \text{ positions} \\ 15 = 15^{\circ} \text{ or } 24 \text{ positions} & 05 = 15^{\circ} \text{ or } 24 \text{ positions} \\ 18 = 18^{\circ} \text{ or } 20 \text{ positions} & 08 = 18^{\circ} \text{ or } 20 \text{ positions} \\ 22 = 22.5^{\circ} \text{ or } 16 \text{ positions} & 02 = 22.5^{\circ} \text{ or } 16 \text{ positions} \\ 30 = 30^{\circ} \text{ or } 12 \text{ positions} & 03 = 30^{\circ} \text{ or } 12 \text{ positions} \\ \end{array}$

Pushbutton Option: 01 = w/o pushbutton, 02 = with pushbutton

Termination: S = Stripped cable; .050" centers

SH = Stripped cable; .100" centers C = Connector; .050" centers CH = Connector; .100" centers

P = Pin; .100" centers

Cable Length: Cable Terminination: 040 = 4.0in. Cable is terminated with Amp P/N 215083-6. See Amp Mateability Guide for Mating Connector details.

*Eliminate cable length if ordering pins. (Ex: 62A22-02-P).

These switches have Quadrature 2-bit code output and an optional shaft actuated pushbutton switch.

Custom materials, styles, colors, and markings are available. Control knobs available.

Available from your local Grayhill Component Distributor.

For prices and discounts, contact a local Sales Office, an authorized local Distributor, or Grayhill.

Mouser Electronics

Authorized Distributor

Click to View Pricing, Inventory, Delivery & Lifecycle Information:

Grayhill:

62A22-02-P 62V22-02-P 62A11-02-040S 62A22-01-P 62V22-01-P 62V11-02-040S