

### 67-21/Y2C-AS1T1/2T

#### **Features**

- .P-LCC-2 package.
- .White package.
- .Optical indicator.
- .Colorless clear window.
- .Wide viewing angle.
- .Suitable for vapor-phase reflow, Infrared reflow and wave solder processes.
- .Computable with automatic placement equipment.
- .Available on tape and reel (8mm Tape).
- .Pb-free.



#### **Descriptions**

. The 67-21 series is available in soft orange, green, blue and yellow. Due to the package design, the LED has wide viewing angle and optimized light coupling by inter reflector. This feature makes the SMT TOP LED ideal for light pipe application. The low current requirement makes this device ideal for portable equipment or any other application where power is at a premium.

#### **Applications**

- .Telecommunication: indicator and backlighting in telephone and fax.
- .Flat backlight for LCD, switch and symbol.
- .Light pipe application.
- .General use.

#### **Device Selection Guide**

Chip	Emitted Color	Resin Color	
Material	Ellitted Color		
AlGaInP	Brilliant Yellow	Water Clear	

Everlight Electronics Co., Ltd. http://www.everlight.com Rev. 2 Page: 1 of 11

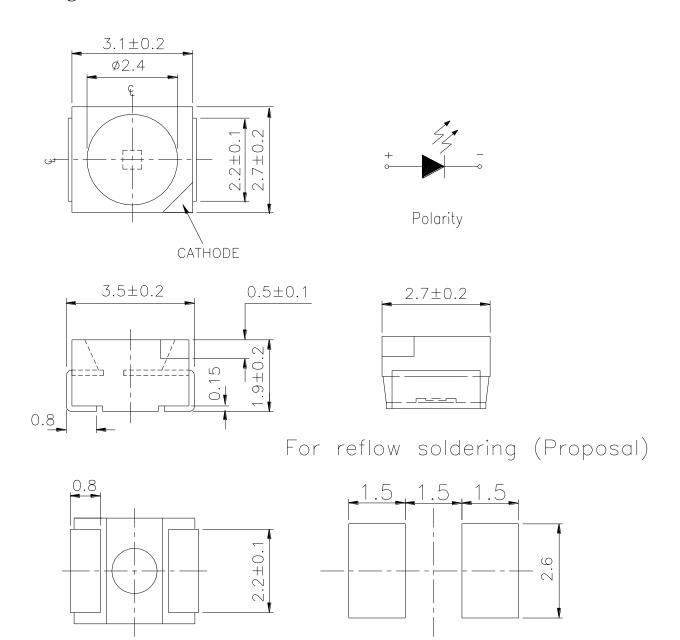


# EVERLIGHT ELECTRONICS CO., LTD.

## **Technical Data Sheet TOP View LEDs**

### 67-21/Y2C-AS1T1/2T

#### **Package Dimensions**



**Note:** The tolerances unless mentioned is  $\pm 0.1$ mm; Unit = mm

Everlight Electronics Co., Ltd.

Device No.:DSE-0000921

http://www.everlight.com

Rev. 2

Page: 2 of 11

Prepared date: 24-Nov.-2016

Prepared by: Rita Shen



## 67-21/Y2C-AS1T1/2T

#### Absolute Maximum Ratings (Ta=25°C)

Parameter		Rating	Unit	
Reverse Voltage		5	V	
Forward Current		50	mA	
Peak Forward Current (Duty 1/10 @1KHz)		100	mA	
Power Dissipation	Pd	120	mW	
Electrostatic Discharge(HBM)	ESD	2000	V	
Operating Temperature	Topr	-40 ~ +85	°C	
Storage Temperature	Tstg	-40 ~ +90	°C	
Soldering Temperature	Tsol	Reflow Soldering: 260 °C for 10 sec.		
Soldering Temperature	1301	Hand Soldering: 350 °C for 3 sec.		

#### **Electro-Optical Characteristics (Ta=25°C)**

Parameter	Symbol	Min.	Тур.	Max.	Unit	Condition	
Luminous Intensity	Iv	180		360	mcd	I <sub>F</sub> =20mA	
Viewing Angle	2θ 1/2		120		deg		
Peak Wavelength	λр		591		nm		
Dominant Wavelength	λd	585.5		594.5	nm		
Spectrum Radiation Bandwidth	Δλ		15		nm	1	
Forward Voltage	$V_{\mathrm{F}}$		2.0	2.4	V		

#### **Notes:**

1.Tolerance of Luminous Intensity: ±11%

2.Tolerance of Dominant Wavelength: ±1nm

Everlight Electronics Co., Ltd. http://www.everlight.com Rev. 2 Page: 3 of 11



## 67-21/Y2C-AS1T1/2T

**Bin Range of Luminous Intensity** 

Bin	Min.	Max.	Unit	Condition		
<b>S</b> 1	180	225				
S2	225	285	mcd	$I_F=20mA$		
T1	285	360				

#### **Bin Range of Dominant Wavelength**

Group	Bin Code	Min.	Max.	Unit	Condition
	D3	585.5	588.5	nm	
A	D4	588.5	591.5		I <sub>F</sub> =20mA
	D5	591.5	594.5		

#### **Notes:**

1.Tolerance of Luminous Intensity: ±11%

2. Tolerance of Dominant Wavelength: ±1nm

Everlight Electronics Co., Ltd. http://www.everlight.com Rev. 2 Page: 4 of 11

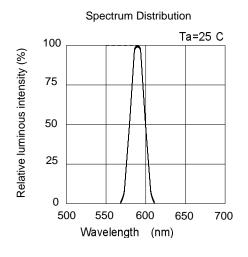


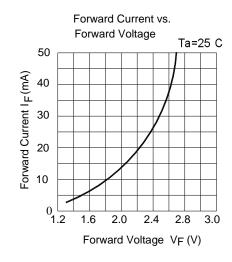
## EVERLIGHT ELECTRONICS CO., LTD.

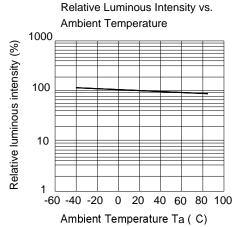
## **Technical Data Sheet TOP View LEDs**

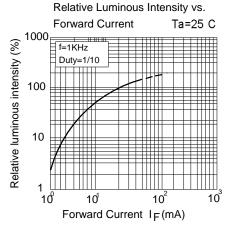
### 67-21/Y2C-AS1T1/2T

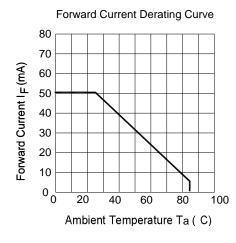
#### **Typical Electro-Optical Characteristics Curves**

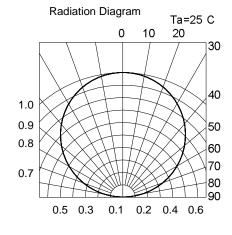












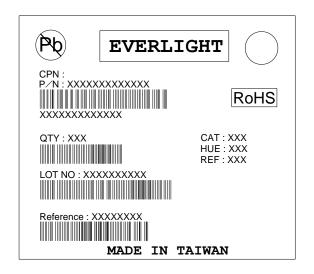
Everlight Electronics Co., Ltd. http://www.everlight.com Rev. 2 Page: 5 of 11



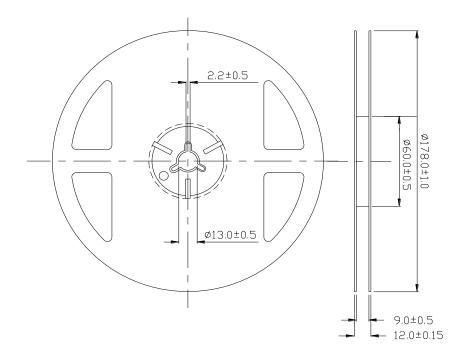
### 67-21/Y2C-AS1T1/2T

#### **Label Explanation**

CAT: Luminous Intensity Rank HUE: Dom. Wavelength Rank REF: Forward Voltage Rank



#### **Reel Dimensions**



**Note:** The tolerances unless mentioned is  $\pm 0.1$ mm; Unit = mm

Everlight Electronics Co., Ltd. http://www.everlight.com Rev. 2 Page: 6 of 11 Device No.:DSE-0000921 Prepared date: 24-Nov.-2016 Prepared by: Rita Shen

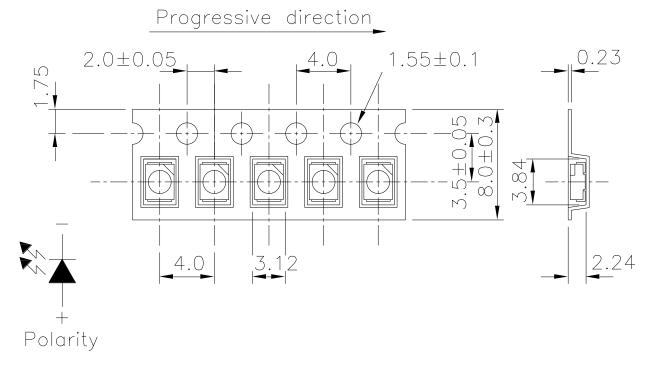


## **Technical Data Sheet**

### **TOP View LEDs**

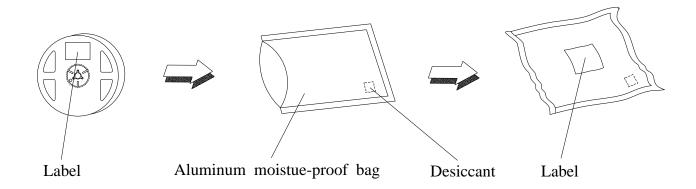
### 67-21/Y2C-AS1T1/2T

#### Carrier Tape Dimensions: Loaded Quantity 2000 pcs Per Reel.



**Note:** The tolerances unless mentioned is  $\pm 0.1$ mm; Unit = mm

#### **Moisture Resistant Packaging**



Everlight Electronics Co., Ltd.

Device No.:DSE-0000921

http://www.everlight.com

Prepared date: 24-Nov.-2016

Rev. 2

Page: 7 of 11

Prepared by: Rita Shen



## 67-21/Y2C-AS1T1/2T

#### **Reliability Test Items and Conditions**

The reliability of products shall be satisfied with items listed below.

Confidence level: 90%

LTPD: 10%

No.	Items	Test Condition	Test Hours/Cycles	Sample Size	Ac/Re
1	Reflow Soldering	Temp. : 260°C±5°C Min. 5sec.	6 Min.	22 PCS.	0/1
2	Temperature Cycle	H:+100°C 15min ∫ 5 min L:-40°C 15min	300 Cycles	22 PCS.	0/1
3	Thermal Shock	H : +100°C 5min ∫ 10 sec L : -10°C 5min	300 Cycles	22 PCS.	0/1
4	High Temperature Storage	Temp. : 100°C	1000 Hrs.	22 PCS.	0/1
5	Low Temperature Storage	Temp. : -40°C	1000 Hrs.	22 PCS.	0/1
6	DC Operating Life	$I_F = 20 \text{ mA}$	1000 Hrs.	22 PCS.	0/1
7	High Temperature / High Humidity	85°C/ 85%RH	1000 Hrs.	22 PCS.	0/1

Everlight Electronics Co., Ltd. http://www.everlight.com Rev. 2 Page: 8 of 11



## **Technical Data Sheet**

## **TOP View LEDs**

#### 67-21/Y2C-AS1T1/2T

#### **Precautions for Use**

1. Over-current-proof

Customer must apply resistors for protection, otherwise slight voltage shift will cause big current change (Burn out will happen ).

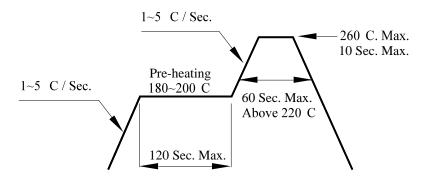
#### 2. Storage

- 2.1 Do not open moisture proof bag before the products are ready to use.
- 2.2 Before opening the package: The LEDs should be kept at 30°C or less and 90%RH or less.
- 2.3 After opening the package: The LED's floor life are 168 hours under 30°C or less and 60% RH or less. If unused LEDs remain, it should be stored in moisture proof packages.
- 2.4 If the moisture absorbent material (silica gel) has faded away or the LEDs have exceeded the storage time, baking treatment should be performed using the following conditions.

  Baking treatment: 60±5°C for 24 hours.

#### 3. Soldering Condition

3.1 Pb-free solder temperature profile



- 3.2 Reflow soldering should not be done more than two times.
- 3.3 When soldering, do not put stress on the LEDs during heating.
- 3.4 After soldering, do not warp the circuit board.

#### 4. Soldering Iron

Each terminal is to go to the tip of soldering iron temperature less than 350°C for 3 seconds within once in less than the soldering iron capacity 25W. Leave two seconds and more intervals, and do soldering of each terminal. Be careful because the damage of the product is often started at the time of the hand solder.

Everlight Electronics Co., Ltd. http://www.everlight.com Rev. 2 Page: 9 of 11

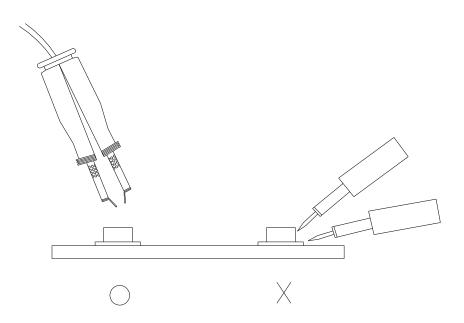
Device No.:DSE-0000921 Prepared date: 24-Nov.-2016 Prepared by: Rita Shen



## 67-21/Y2C-AS1T1/2T

#### 5. Repairing

Repair should not be done after the LEDs have been soldered. When repairing is unavoidable, a double-head soldering iron should be used (as below figure). It should be confirmed beforehand whether the characteristics of the LEDs will or will not be damaged by repairing.



Everlight Electronics Co., Ltd. http://www.everlight.com Rev. 2 Page: 10 of 11



67-21/Y2C-AS1T1/2T

#### **DISCLAIMER**

- EVERLIGHT reserves the right(s) on the adjustment of product material mix for the specification. 1.
- 2. The product meets EVERLIGHT published specification for a period of twelve (12) months from date of shipment.
- 3. The graphs shown in this datasheet are representing typical data only and do not show guaranteed values.
- 4. When using this product, please observe the absolute maximum ratings and the instructions for using outlined in these specification sheets. EVERLIGHT assumes no responsibility for any damage resulting from the use of the product which does not comply with the absolute maximum ratings and the instructions included in these specification sheets.
- These specification sheets include materials protected under copyright of EVERLIGHT. Reproduction 5. in any form is prohibited without obtaining EVERLIGHT's prior consent.
- This product is not intended to be used for military, aircraft, automotive, medical, life sustaining or 6. life saving applications or any other application which can result in human injury or death. Please contact authorized Everlight sales agent for special application request.

EVERLIGHT ELECTRONICS CO., LTD.

Office: No 25, Lane 76, Sec 3, Chung Yang Rd,

Tucheng, Taipei 236, Taiwan, R.O.C

Tel: 886-2-2267-2000, 2267-9936

Fax: 886-2267-6244, 2267-6189, 2267-6306

http://www.everlight.com

Everlight Electronics Co., Ltd. http://www.everlight.com Rev. 2 Page: 11 of 11