

Product Search Data Sheet

Note: This datasheet may be out of date

Please download the latest datasheet of DLW5BTM501SQ2#from the official website of Murata Manufacturing Co., Ltd.

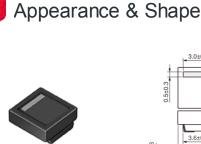
https://www.murata.com/en-global/products/productdetail?partno=DLW5BTM501SQ2%23

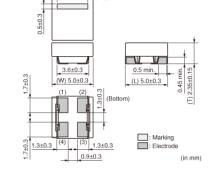
DLW5BTM501SQ2#

"#" indicates a package specification code.

In Production RoHS REACH

< List of part numbers with package codes > DLW5BTM501SQ2K DLW5BTM501SQ2L DLW5BTM501SQ2B







Other Usage

For general

Packaging Information

Packaging	Specifications	Minimum Order Quantity
К	330mm Embossed Tape	2500
L	180mm Embossed Tape	700
В	Bulk(Bag)	100



Low profile (h=2.5mm) chip common mode choke coil. Suitable for noise suppression at DC power lines.

Features

- 1. Low profile (h=2.5mm)
- 2. Small size (5.0x5.0mm) and high rated current (1.5 to 6A)
- 3. High common mode Impedance (max. 1400 ohm, at 100MHz)

Applications

Noise suppression for power line

- 1. Power line equipment -DC-DC converters
- -Battery chargers
- 2. Portable equipment -PDAs (Personal Digital Assistants) -Note PCs -Printers

1 of 3

Attention

1. This datasheet is downloaded from the website of Murata Manufacturing Co., Ltd. Therefore, it's specifications are subject to change or our products in it may be discontinued without advance notice. Please check with our sales representatives or product engineers before ordering.

2. This datasheet has only typical specifications because there is no space for detailed specifications.

Therefore, please review our product specifications or consult the approval sheet for product specifications before ordering





Note: This datasheet may be out of date

Please download the latest datasheet of DLW5BTM501SQ2#from the official website of Murata Manufacturing Co. Ltd.

Co., Ltd. https://www.murata.com/en-global/products/productdetail?partno=DLW5BTM501SQ2%23

DLW5BTM501SQ2#

"#" indicates a package specification code.

Specifications

Shape	SMD	DC Resistance	0.027Ω max.
Size Code (in mm)	5050	Insulation Resistance(min.)	10ΜΩ
Size Code (in inch)	2020	Operating Temperature Range	-40℃ to 85℃
Length	5.0mm	Mass(typ.)	0.21g
Length Tolerance	±0.3mm	Number of Circuit	1
Width	5.0mm	Operating Temperature Range(Self- temperature rise is included)	No
Width Tolerance	±0.3mm		
Thickness	2.35mm		
Thickness Tolerance	±0.15mm		
Common Mode Impedance (at 100MHz)	500Ω		
Common Mode Impedance (at 100MHz) Tolerance	(Тур.)		
Common Mode Impedance (at 10MHz)	30Ω		
Common Mode Impedance (at 10MHz) Tolerance	min.		
Rated Current	4A		
Rated Voltage	50Vdc		
Withstanding Voltage	125Vdc		
DC Resistance(max.)	0.027Ω		

2 of 3

Attention

1. This datasheet is downloaded from the website of Murata Manufacturing Co., Ltd. Therefore, it's specifications are subject to change or our products in it may be discontinued

without advance notice. Please check with our sales representatives or product engineers before ordering. 2.This datasheet has only typical specifications because there is no space for detailed specifications.

Therefore, please review our product specifications or consult the approval sheet for product specifications before ordering





Note: This datasheet may be out of date

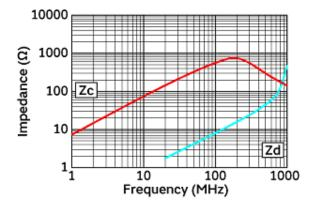
Please download the latest datasheet of DLW5BTM501SQ2#from the official website of Murata Manufacturing Co., Ltd.

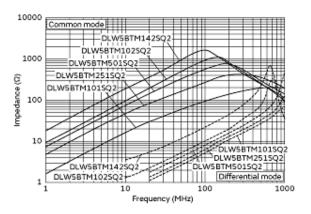
https://www.murata.com/en-global/products/productdetail?partno=DLW5BTM501SQ2%23

DLW5BTM501SQ2#

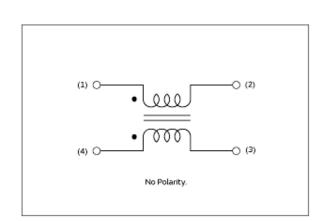
"#" indicates a package specification code.







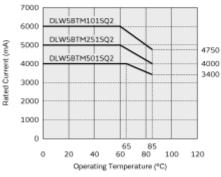
Impedance-Frequency Characteristics (Main Items)



Impedance-Frequency Characteristics

In operating temperature exceeding +60°C, derating of current is necessary for the following part name of DLW5BT series. Please apply the derating curve shown in chart according to the operating temperature.

Derating of Rated Current



Derating of Rated Current

Equivalent Circuit

3 of 3

Attention

 This datasheet is downloaded from the website of Murata Manufacturing Co., Ltd. Therefore, it's specifications are subject to change or our products in it may be discontinued without advance notice. Please check with our sales representatives or product engineers before ordering.
This datasheet has only typical specifications because there is no space for detailed specifications.

Therefore, please review our product specifications or consult the approval sheet for product specifications before ordering.

