SMT Current Sense Transformers

PA0368.XXXNL









Meight: 3.3mm Max

Footprint: 8.38mm x 8.38mm Max

© Current Rating: up to 4A

Frequency Range: 50kHz to 1MHz

Electrical Specifications @ 25°C - Operating Temperature -40°C to +130°C6						
Part ^{4,5} Number	Turns Ratio	Current¹ Rating	Secondary Inductance (mH MIN)	DCR (mΩ MAX)		Hipot
				Primary	Secondary	(V _{RMS})
PA0368.050NL	1:50	4	1.7	4	900	500
PA0368.070NL	1:70	4	3.3	4	1200	500
PA0368.080NL	1:80	4	4.3	4	1400	500
PA0368.100NL	1:100	4	6.7	4	1600	500
PA0368.125NL	1:125	4	10.4	4	1900	500

Notes:

- 1. The maximum current rating is based upon temperature rise of the component and represents the DC current which will cause a typical temperature rise of 40°C with no airflow.
- 2. To calculate value of terminating resistor (Rt) use the following formula: Rt (W) = Vref * N /(lpeak_primary)
- 3. The peak flux density of the device must remain below 2000 Gauss. To calculate the peak flux density for uni-polar current use following formula:
 Bpk = 64.9 * Vref * (Duty_Cycle_Max) * 10⁵ / (N * Freq_kHz)
 * for bi-polar current applications divide Bpk (as calculated above) by 2.
- 4. Optional Tape & Reel packaging can be ordered by adding a "T" suffix to the part number (i.e. PA0368.050NL becomes PA0368.050NLT). Pulse complies to industry standard tape and reel specification EIA481.
- 5. The "NL" suffix indicates an RoHS-compliant part number. Non-NL suffixed parts are not necessarily RoHS compliant, but are electrically and mechanically equivalent to NL versions. If a part number does not have the "NL" suffix, but an RoHS compliant version is required, please contact Pulse for availability.

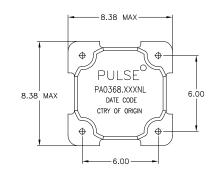
6. The temperature of the component (ambient plus temperature rise) must be within the stated operating temperature ranger.

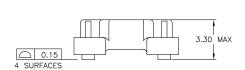
SMT Current Sense Transformers

PA0368.XXXNL

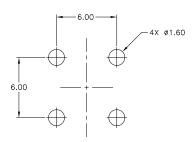
Mechanical Schematic

PA0368.XXXNL

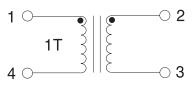




FINAL OUTLINE

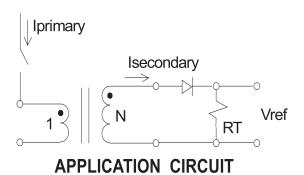


SUGGESTED LAND PATTERN



Dimensions: mm Unless otherwise specified, all tolerances are: ±0.25

Application



For More Information:

Americas - prodinfo_power@pulseelectronics.com | Europe - power-apps-europe@pulseelectronics.com | Asia - power-apps-asia@pulseelectronics.com

Performance warranty of products offered on this data sheet is limited to the parameters specified. Data is subject to change without notice. Other brand and product names mentioned herein may be trademarks or registered trademarks of their respective owners. © Copyright, 2020. Pulse Electronics, Inc. All rights reserved.



Mouser Electronics

Authorized Distributor

Click to View Pricing, Inventory, Delivery & Lifecycle Information:

Pulse:

PA0368.050T PA0368.125NLT PA0368.100NLT PA0368.050NLT