

# **RR2KP Series Latch Relays**

### **Self-maintained Latch Relays DPDT** — 10A contact capacity

The RR2KP series latch relays have a self-holding function using permanent magnets in the magnetic circuit. Applying a voltage on the set (or reset) coil operates the armature and retains the contacts in that position until the opposite coil is energized, hence the latch relays are ideal for memory and flip-flop circuit applications.

- Enhanced self-holding functions, and vibration and shock resistance.
- The self-holding mechanism is not subject to wear unlike mechanical latch relays.
- · Recognized by UL and certified by CSA







#### **Part Number Selection**

		Part Number	
Contact	Model	Pin Terminal	Coil Voltage Code
DPDT	Basic	RR2KP-U	AC6, AC12, AC24, AC110, AC120, AC220, AC240
Man Tana	With Check Button	RR2KP-UC	DC6, DC12, DC24, DC48, DC110

### **Ordering Information**

When ordering, specify the Part No. and coil voltage code:

(example) RR2KP-U

AC120

Part No. -Coil Voltage Code

#### **Sockets**

Relay DIN Rail Mount		Finger-safe DIN Rail Mount	Panel Mount	
RR2KP	SR3P-05 SR3P-06	SR3P-05C	SR3P-51	
	- Contract			



Springs & Clips (optional)			
Part Number	Description		
SR3P-06F3	use with SR3P-05 SR3P-05C SR3P-06		
SR3P-511F3	use with SR3P-51		





IDEC

#### **Specifications**

opcomounding				
Contact Material	Silver			
Contact Resistance	30 mΩ maximum (initial value)			
Operate Time	25 ms maximum (	at the rated voltage)		
Power Consumption (approx.)	AC: 2.4 VA (50 Hz DC: 1.5W	), 2.2 VA (60 Hz)		
Insulation Resistance	100 MΩ minimum	n (500V DC megger)		
Dielectric Strength	Between contact Between contacts	dead parts: 1,500V AC, 1 minute and coil: 1,500V AC, 1 minute s of different poles: 1,500V AC, 1 minute s of the same pole: 1,000V AC, 1 minute		
Onesting Fraguency	Electrical:	1800 operations/h maximum		
Operating Frequency	Mechanical:	18,000 operations/h maximum		
Temperature Rise	Coil: 85°C maximum, Contact: 65°C maximum			
Vibration Resistance	0 to 60 m/s² (maximum frequency: 55 Hz), Frequency: 5 to 55 Hz, Amplitude: 0.5 mm			
Shock Resistance	100 m/s² minimum			
Mechanical Life	5,000,000 operations minimum			
Electrical Life	500,000 operations minimum (110V AC, 10A)			
Operating Temperature	−5 to +40°C (no freezing)			
Operating Humidity	45 to 85% RH (no condensation)			
Weight (approx.) 170g				

# **Coil Ratings**

Doto	d Voltogo (V)	Rated Current (n	nA) ±15% at 20°C	Coil Resistance (Ω)	Operation Characteri	istics (values at 20°C)	
Rated Voltage (\		50Hz 60Hz		±10% at 20°C	Maximum Continuous Applied Voltage	Set and Reset Voltage	
	6	467	429	3.5			
	12	200	184	23.8			
OHz)	24	100	92	95			
AC (50/60Hz)	110	23	21	1,900	110%	80% maximum	
AC (	120	24	22	2,200			
	220	10.9	10	7,740			
	240	11.5	10.6	9,190			
	6	240		25			
	12	12	120				
DC	24	6	0	400	110%	80% maximum	
	48	3	30			maximum	
	110	13.8		7,960			

# **Contact Ratings**

Maximum Contact Capacity							
Switching	Continuous	Allowable Co	owable Contact Power		Rated Load		
Voltage	Current	Resistive Load	Inductive Load	Voltage (V)	Res. Load	Ind. Load	
		1650VA AC 300W DC	1100VA AC 225W DC	110 AC	10A	7.5A	
250V AC	10A			220 AC	7.5A	5A	
125V DC				30 DC	10A	5A	
				100V DC	0.5A	0.3A	

A

Note: Inductive load for the rated load — cos ø = 0.3, L/R = 7 ms

# **UL Ratings**

	Voltage	Resistive	General use	Motor Load
	240V AC	10A	7A	1/3 HP
	120V AC	10A	7.5A	1/4 HP
	30V DC	10A	7A	_

#### **CSA Ratings**

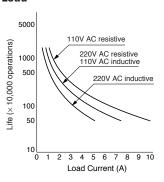
•			
Voltage	Resistive	General use	Motor Load
240V AC	10A	7A	1/3 HP
120V AC	10A	7.5A	1/4 HP
100V DC	_	0.5A	_
30V DC	10A	7.5A	_

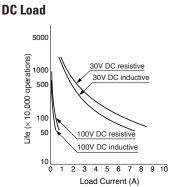


#### **Socket Specifications**

	Relays	Terminal	Electrical Rating	Wire Size	Torque
DIN D 1144	SR3P-05	M3 screw with captive wire clamp	300V, 10A	2-#12AWG	9 - 11.5 in • lbs
DIN Rail Mount Sockets	SR3P-05C	M3 screw with captive wire clamp, fingersafe	300V, 10A	2-#12AWG	9 - 11.5 in • lbs
	SR3P-06	M3 screw with captive wire clamp	300V, 10A	2-#12AWG	9 - 11.5 in • lbs
Through Panel Mount Socket	SR3P-51	Solder	300V, 10A	_	_

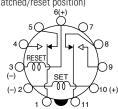
#### **Electrical Life Curve AC** Load



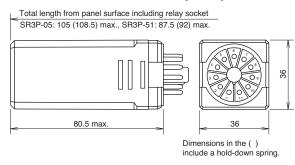


#### **Internal Connection (View from Bottom)**

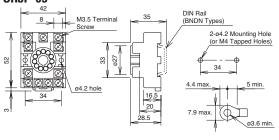
(Shown in unlatched/reset position)

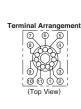


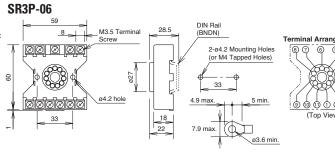
## **Dimensions (mm)**



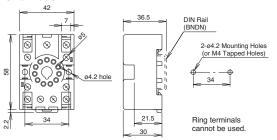
#### **Standard DIN Rail Mount Sockets** SR3P-05



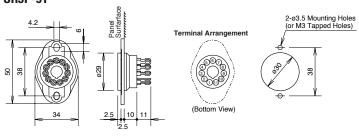




#### **Finger-safe DIN Rail Mount Sockets** SR3P-05C



#### **Through Panel Mount Socket** SR3P-51



778

# **Mouser Electronics**

**Authorized Distributor** 

Click to View Pricing, Inventory, Delivery & Lifecycle Information:

# **IDEC**:

RR2KP-UDC24V
RR2KP-UAC120V
RR2KP-UDC12V
RR2KP-UAC24V
SR3P-05/SR3B-02F1
SR3P-06-SQD
SR3P-06-SQD
SR3P-05/SR3B-02F1
SR3P-05/SR3B-02F1
SR3P-05/SR3B-02F1
SR3P-05/SR3B-02F1
SR3P-05/SR3B-02F1
SR3P-05/SR3B-02F1
SR3P-05/SR3B-02F1
SR3P-06-SQD
SR3P-06-SQD
SR3P-06-SQD
SR3P-06-SQD
RR2KP-UDC12V
RR2KP-UDC110V
RR2KP-UDC110V
RR2KP-UDC110V
RR2KP-UDC110V
RR2KP-UDC110V
RR2KP-UDC110V
RR2KP-U