# Mini-Com® TX5e™ Corrosive Resistant UTP Jack Modules



## specifications

Category 5e/Class D, 8-position, UTP jack module shall terminate 4-pair, 22 – 26 AWG, 100 ohm unshielded twisted pair cable and shall not require use of a punchdown tool. Polymer based gel shall protect electrical contacts and internal components by reducing the ingress of moisture and other corrosive elements such as salt, providing improved long term performance. UTP jack modules shall use a forward motion termination method to optimize performance by maintaining cable pair geometry while eliminating conductor untwist. The termination cap shall be color-coded red to designate Category 5e performance and shall include a universal label coded for T568A and T568B wiring schemes.



## technical information

Category 5e/Class D channel and component performance:	Exceeds channel requirements of ANSI/TIA-568-C.2 Category 5e and ISO 11801 Class D standards at swept frequencies 1 to 100 MHz
	Exceeds component requirements of ANSI/TIA-568-C.2 Category 5e and ISO 11801 Class D standards at swept frequencies 1 to 100 MHz
FCC and ANSI compliance:	Meets all applicable ANSI/TIA-968-A requirements; contacts plated with 50 microinches of gold for superior performance
IEC compliance:	Meets IEC 60603-7
PoE compliance:	Meets requirements of IEEE 802.3af and IEE 802.3at for PoE applications
UL rated:	UL 1863 approved
Conductor termination range:	Wire cap compatible with 22 – 26 AWG solid or stranded cable with conductor insulation diameters of 0.060 in. max and overall cable O.D. 0.200 in. to 0.330 in.

## key features and benefits

Polymer based gel	Protects electrical contacts and internal components by reducing the ingress of moisture and other corrosive elements such as salt, providing improved long term performance; operation life 75+ insertions	
High temperature resistant material	Enables operations in environments up to 70°C; ideal for use in warm temperature environments or network hot spots	
100% performance tested	Confidence that each jack module will deliver the critical electrical performance requirements	
Utilizes enhanced Giga-TX™ Technology	Optimizes performance by eliminating conductor untwist and reduces installation time and expense	
Improved termination cap	Conductor retention slots simplify jack module termination	
Modular	UTP jack modules snap in and out of all Mini-Com® Faceplates, Modular Patch Panels and Surface Mount Boxes for easy moves, adds and changes	
True strain relief	Controls cable bend radius for long-term installed performance	
Individually serialized	Marked with quality control number for future traceability	
RJ45 interface	Industry standard interface provides a quick and easy plug and play connection to RJ45 patch cords; backwards compatible	
Identification	Can be clearly identified with optional labels and icons for port identification	
Termination tools (optional)	EGJT termination tool ensures conductors are fully terminated by utilizing a smooth forward motion without impact on critical internal components for maximum reliability; TGJT termination tool ideal for high volume installations	
Block out device (optional)	Provides a simple and secure method to control access to data ports while not in use	

# applications

Mini-Com® TX5e™ Corrosive Resistant UTP Jack Modules are a component of the TX5500™ UTP Copper Cabling System. This end-to-end system provides Gigabit Ethernet performance with usable bandwidth beyond 100 MHz. With certified performance to the ANSI/TIA-568-C.2 Category 5e and ISO 11801 Class D Edition 2.1 standards, this system will support the following applications:

- Ethernet 10BASE-T, 100BASE-T (Fast Ethernet), 1000BASE-T (Gigabit Ethernet)
- 155 Mb/s ATM, 622 Mb/s ATM
- Token ring 4/16
- Voice/data systems
- Voice over Internet Protocol (VoIP)

### TX5500™ UTP Copper Cabling System

### Mini-Com® TX5e™ Corrosive Resistant UTP Jack Module

Jack module: CJE5E88TGIW\*

### TX5500™ UTP Copper Cable

 Plenum:
 PUP5504\*\*

 Riser:
 PUR5504\*\*

 LSZH:
 PUL5504\*\*

 CM:
 PUC5504\*\*

#### TX5e™ UTP Patch Cords

CM (Foot lengths): UTPCH^Y
CM (Meter lengths): UTPCH^MY
LSZH (Meter lengths): UTPCHL^MY

# Mini-Com® Angled Modular Patch Panels

**24-port, 1 RU:** CPPLA24WBLY **48-port, 2 RU:** CPPLA48WBLY

#### Mini-Com® Flat Modular Patch Panels

**24-port, 1 RU:** CPPL24WBLY **48-port, 2 RU:** CPPL48WBLY

For additional modular and punchdown patch panels, visit www.panduit.com.

### Pan-Punch® 110 Punchdown System

See website (www.panduit.com) or catalog for complete system information.

#### Tools and Accessories

Jack module
termination tools:
Wire snipping tool:
Wire stripping tool:
Clear dust cap:
Block out device:
Phone icons:
Data icons:

EGJT or TGJT
CWST
CJAST
MDC-C
PSL-DCJB-^^^
CIPIW-C‡
CIDIW-C‡

\*To designate color other that IW (Off White), replace IW suffix with WH (White), BL (Black), RD (Red), or BU (Blue).

\*\* To designate color, add suffix BU (Blue) or WH (White). For additional cable colors, contact customer service.

^ For lengths 1 to 20 feet (one foot increments) and 25, 30, 35, 40 feet, change the length designation in the part number to the desired length. For standard cable colors other than Off White, add suffix BL (Black), BU (Blue), RD (Red), YL (Yellow), GR (Green), OR (Orange), or VL (Violet). For example, the part number for a blue 15-foot patch cord is UTPCH15BUY.

^ For lengths 1 to 10 meters (one meter increments) and 2.5, 15, 20, 25, 30, 35, 40 meters, change the length designation in the part number to the desired length. For standard cable colors other than Off White, add suffix BL (Black), BU (Blue), RD (Red), YL (Yellow), GR (Green), OR (Orange), or VL (Violet). For example, the part number for a blue 15-meter patch cord is UTPCH15MBUY.

MTo designate color other than Red, add suffix BL (Black), BU (Blue), YL (Yellow), GR (Green), OR (Orange), IW (Off White) or IG (International Gray) at the end of the part number. 10/package.

To designate color other than IW (Off White), replace IW with EI (Electric Ivory), IG (International Gray), BL (Black), BU (Blue), RD (Red), YL (Yellow), GR (Green), OR (Orange), or VL (Violet) in the part number. 100/package.

Contact customer service for bulk packaged and/or keyed jack modules and patch cords.

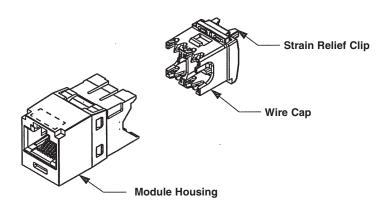
# Mini-Com® TX5e™ Corrosive Resistant UTP Jack Modules

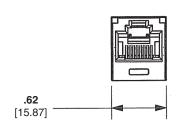
### test results

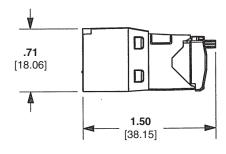
Mechanical Test	Test Method	Measurement	Typical Test Results
Normal Force	-	Load (grams)	> 100
Vibration	IEC 512-6d	Circuit Resistance (mOhms)	< 40
Shock	IEC 512-6c	Contact Disturbance (microsecond)	< 5
Durability	IEC 512-9a	Circuit Resistance (mOhms)	< 40
Mating/Unmating	IEC 512-13b	Mating Force (N) Unmating Force (N)	< 20 < 20
Termination Cycles	IEC 352	Number of Cycles	> 20

Electrical Test	Test Method	Measurement	Typical Test Results
Low Level Circuit Resistance	IEC 512-2a	Resistance (mOhms)	< 20
Dielectric Withstand Voltage	IEC 512-4a	1000 V, 1 minute	Passed
Insulation Resistance	IEC 512-3a	Resistance (MOhms)	> 500

Environmental	Test Method	Measurement	Typical Test Results
Temperature Life	IEC 512-9b	Circuit Resistance (mOhms)	< 40
Humidity	IEC 512-11c	Circuit Resistance (mOhms)	< 40
Thermal Shock	IEC 512-11d	Circuit Resistance (mOhms)	< 40
Climatic Sequence	IEC 512-11a	Circuit Resistance (mOhms)	< 40
Flowing Mixed Gas Corrosion	IEC 512-11g	Circuit Resistance (mOhms)	< 40
Salt Fog Test	TR-NWT-001334 Test 5.11	Circuit Resistance (mOhms)	>10







Dimensions are in inches. [Dimensions in brackets are metric].

#### WORLDWIDE SUBSIDIARIES AND SALES OFFICES

PANDUIT CANADA Markham, Ontario cs-cdn@panduit.com Phone: 800.777.3300 PANDUIT EUROPE LTD. London, UK cs-emea@panduit.com Phone: 44.20.8601.7200

PANDUIT SINGAPORE PTE. LTD. Republic of Singapore cs-ap@panduit.com Phone: 65.6305.7575 PANDUIT JAPAN Tokyo, Japan cs-japan@panduit.com Phone: 81.3.6863.6000 PANDUIT LATIN AMERICA Guadalajara, Mexico cs-la@panduit.com Phone: 52.33.3777.6000 PANDUIT AUSTRALIA PTY. LTD. Victoria, Australia cs-aus@panduit.com Phone: 61.3.9794.9020

For a copy of Panduit product warranties, log on to www.panduit.com/warranty



For more information
Visit us at www.panduit.com

Contact Customer Service by email: cs@panduit.com or by phone: 800-777-3300 and reference COSP170

©2011 Panduit Corp. ALL RIGHTS RESERVED. **WW-COSP170** 5/2011

## **Mouser Electronics**

**Authorized Distributor** 

Click to View Pricing, Inventory, Delivery & Lifecycle Information:

### Panduit:

UTPCH35MORY UTPCH40MBLY UTPCH40MBUY UTPCH40MGRY UTPCH40MORY UTPCH40MRDY UTPCH35MGRY UTPCH20MORY UTPCH20MRDY UTPCH20MVLY UTPCH20MYLY UTPCH35MBLY UTPCH35MBUY UTPCH40MVLY UTPCH40MYLY UTPCH35MRDY UTPCH35MVLY UTPCH35MYLY UTPCH20MBLY UTPCH5MORY UTPCH30MRDY UTPCH2MBLY UTPCH7MGRY UTPCH1MVLY UTPCH8MORY UTPCH5MYLY UTPCH9MORY UTPCH1MBUY UTPCH10MBLY UTPCH25MVLY UTPCH30MBUY UTPCH5MRDY UTPCH5MBLY UTPCH10MGRY UTPCH15MYLY UTPCH4MBUY UTPCH1MGRY UTPCH3MBUY UTPCH15MBUY UTPCH25MRDY UTPCH10MRDY UTPCH6MGRY UTPCH6MRDY UTPCH8MVLY UTPCH4MYLY UTPCH10MBUY UTPCH8MBUY UTPCH8MGRY UTPCH10MORY UTPCH2.5MVLY UTPCH30MVLY UTPCH4MRDY UTPCH7MBLY UTPCH20MBUY UTPCH25MBLY UTPCH9MRDY UTPCH6MVLY UTPCH9MGRY UTPCH7MRDY UTPCH6MORY UTPCH5MVLY UTPCH1MYLY UTPCH10MYLY UTPCH9MBUY UTPCH6MYLY UTPCH6MBLY UTPCH9MVLY UTPCH25MGRY UTPCH30MBLY UTPCH30MYLY UTPCH9MYLY UTPCH10MVLY UTPCH3MYLY UTPCH15MGRY UTPCH3MORY UTPCH8MRDY UTPCH2MVLY UTPCH20MGRY UTPCH30MGRY UTPCH1MBLY UTPCH30MORY UTPCH5MBUY UTPCH7MVLY UTPCH6MBUY UTPCH4MBLY UTPCH15MORY UTPCH2MYLY UTPCH7MYLY UTPCH1MORY UTPCH2.5MORY UTPCH2MBUY UTPCH8MYLY UTPCH15MVLY UTPCH2MORY UTPCH15MRDY UTPCH25MBUY UTPCH3MVLY UTPCH4MGRY UTPCH2MGRY UTPCH7MBUY