1.8mm Package Discrete LED GREEN, Low Current



1.8GXL

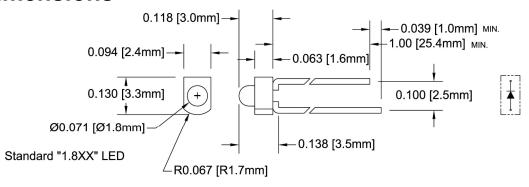
- 1.8mm Small Footprint Package
- **RoHS Compliant**
- Water Clear (C) and Diffused (D) Lenses
- Available in a Shouldered Lead Frame style
- 2 mA Low Operating Current
- **Ideal for Status Indication and Display**
- Recommended for Bivar H-381C and H-485C holder assemblies



Bivar 1.8mm Package 2 mA Low Current LED is special binned at 2 mA and is ideal for those applications where lower power budget and smaller indication lighting are required such as solar panel or battery-powered portable devices. Bivar offers water clear LED lens for maximum light output and diffused LED lens for uniform light output. The Shouldered Lead frame LED has a built in strain relief feature which is ideal for Right Angle Holder assemblies that require lead bends.

Part Number	Material	Emitted Color	Peak. Wavelength λρ(nm) TYP.	Lens Appearance	Viewing Angle	
1.8GCL	GaP/GaP	GREEN	568nm	Water Clear	35°	
1.8GDL	1.8GDL		5001111	Green Diffused	50°	

Outline Dimensions



Recommended Mounting Hole Size = $\emptyset.032^{+.003}_{-.002}$

- Outline Drawings Notes:

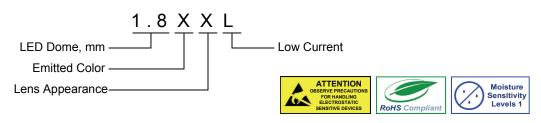
 1. All dimensions are in inches [millimeters].

 2. Standard tolerance: ±0.010" unless otherwise noted.

 3. Tolerance of overall epoxy outline: ±0.020" unless otherwise noted.

 4. Epoxy meniscus may extend to 0.060" max.

Part Number Designation



1.8mm Package Discrete LED GREEN, Low Current



Absolute Maximum Ratings

T_A = 25°C unless otherwise noted

Power Dissipation	10 mW
Forward Current (DC)	7 mA
Peak Forward Current ¹	/ mA
Reverse Voltage	5 V
Operating Temperature Range	-25 ~ +85°C
Storage Temperature Range	-30 ~ +100°C
Lead Soldering Temperature (3 mm from the base of the epoxy bulb) 2	260°C

Notes: 1. 10% Duty Cycle, Pulse Width ≤ 0.1 msec.

Electrical / Optical Characteristics

 $T_A = 25^{\circ}C \& I_F = 2 \text{ mA}$ unless otherwise noted

Part Number		orwa Itage		F	comm orwai rent (rd	Reverse Current (µA)	Dominant Wavelength (nm) ²		Luminous Intensity Iv (mcd)			Viewing Angle 2 Θ ½ (deg)	
	MIN	TYP	MAX	MIN	TYP	MAX	MAX	MIN	TYP	MAX	MIN	TYP	MAX	TYP
1.8GCL	/ 2.1 2.6	2.6	/ 2	2	/	100	1	1	1	1	4.5	1	35	
1.8GDL		2.1 2.0					/	/	/	1	2	/	50	

Notes: 1. Tolerance of forward voltage: ±0.05V. 2. Tolerance of dominant wavelength: ±1.0nm.

^{2.} Solder time less than 5 seconds at temperature extreme.

1.8mm Package Discrete LED GREEN, Low Current



Typical Electrical / Optical Characteristics

 $T_A = 25$ °C unless otherwise noted

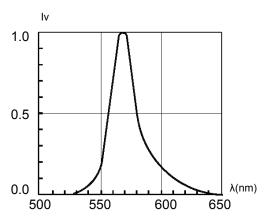


Fig. 1 Relative Luminous Intensity vs. Wavelength

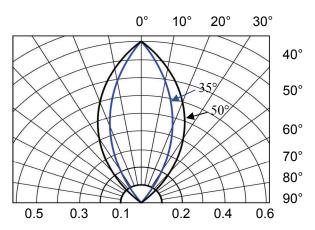


Fig. 2 Directivity Radiation Diagram

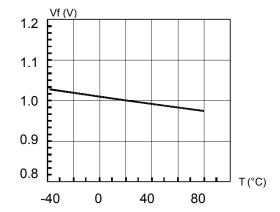


Fig. 3 Forward Voltage vs. Temperature

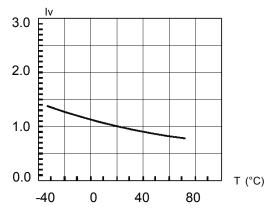
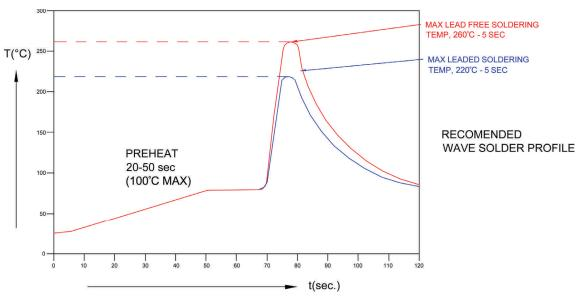


Fig. 4 Relative Luminous Intensity vs. Temperature

1.8mm Package Discrete LED GREEN, Low Current

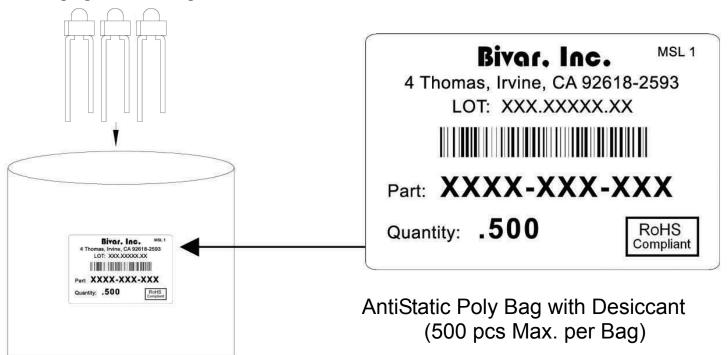


Recommended Soldering Conditions



Recommended Lead Free Wave Soldering Profile					
Preheat Temperature: 100°C Max.	Peak Temperature: 260°C Max.				
Preheat Time: 20 ~ 50 Seconds	Solder Time Above 217°C: 5 Seconds Max.				
Note: Turn off top heater at preheat to prevent the lamp body directly exposed to the heat source.					

Packaging and Labeling Plan



Bivar reserves the right to make changes at any time without notice.

Mouser Electronics

Authorized Distributor

Click to View Pricing, Inventory, Delivery & Lifecycle Information:

BIVAR:

1.8GCL 1.8GDL