

SMS1105PGC

- Industry Standard Footprint
- Side Viewing, Low Profile Package
- High Luminous Intensity
- Wide Viewing Angle
- High Power Efficiency

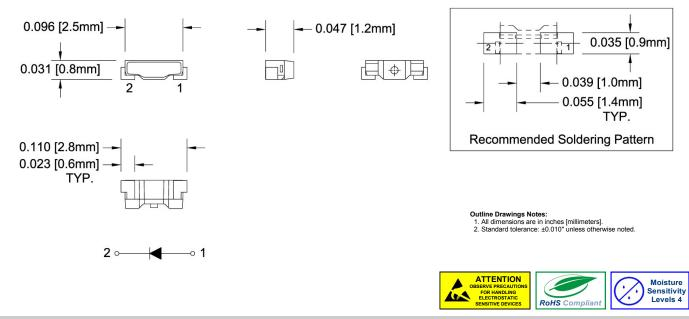


Bivar SMS1105 LED is offered in a side viewing PLCC2 package exhibiting high luminous intensity and wide viewing angles. The miniature package is ideal for small scale applications such as displays, general indication, and backlighting. Low power consumption and excellent long life reliability are suitable for battery powered equipment where minimal maintenance is required. Wide variety of color and intensity combinations are available to meet any illumination needs. Bivar SMS1105 LED is packaged in standard tape and reels for pick and place assemblies.

Part Number	Material	Emitted Color	Lumen Typ. mcd	Lens Color	Viewing Angle
SMS1105PGC	InGaN	Pure Green	800	Water Clear	120°

Outline Dimensions







Absolute Maximum Ratings

 $T_A = 25^{\circ}C$ unless otherwise noted

Power Dissipation	100 mW
Continuous Forward Current	30 mA
Peak Forward Current ¹	100 mA
Electrostatic Discharge Classification (HBM)	2000 V
Reverse Voltage	5 V
Derating Linear From 25°C	0.4 mA/°C
Operating Temperature Range	-30 ~ +85°C
Storage Temperature Range	-40 ~ +100°C
Soldering Temperature	260°C

Notes: 1. 10% Duty Cycle, Pulse Width \leq 0.1 msec.

2. Solder time less than 5 seconds at temperature extreme.

Electrical Characteristics

 $T_A = 25^{\circ}C \& I_F = 20 \text{ mA}$ unless otherwise noted

Emitting Color	•		Recommend Forward Current (mA)	Reverse Current (μΑ) V _R =5V	Dominant Wavelength (nm) ²		Luminous Intensity (mcd) ³		Viewing Angle 2 ⊖ ½ (deg)	
	MIN	ТҮР	MAX	ТҮР	МАХ	MIN	MAX	MIN	MAX	ТҮР
Pure Green	2.9	3.3	3.7	20	10	520	532	600	1000	120

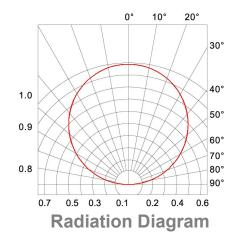
Notes: 1. Tolerance of Forward Voltage : ±0.05V.

2. Tolerance of Dominant Wavelength : ±0.1nm.

3. Tolerance of Luminous Intensity : ±15%.

Directivity Radiation

 $T_A = 25^{\circ}C$ unless otherwise noted





Typical Electrical / Optical Characteristics Curves

T_A = 25°C unless otherwise noted

Relative Spectrum Emission $I_{rel} = f(I)$, $T_A = 25^{\circ}C$, $I_F = 20$ mA V(I) = Standard eye response curve

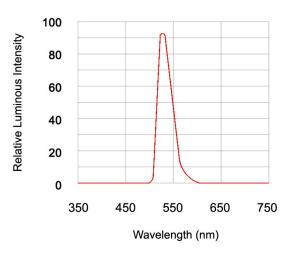
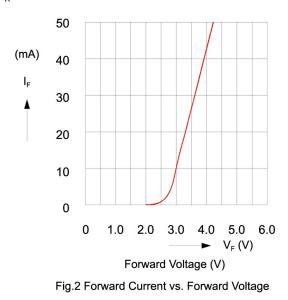
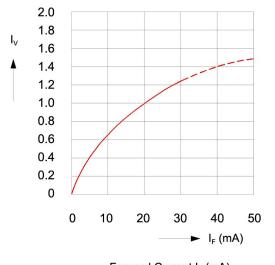


Fig.1 Relative Luminous Intensity vs. Wavelength

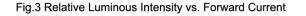
Forward Current $I_F = f (V_F)$ $T_A = 25^{\circ}C$



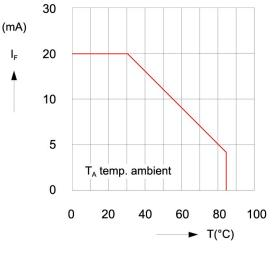
Relative Luminous Intensity I_v/I_v (20mA) = f (I_F) $T_A = 25^{\circ}C$



Forward Current I_F (mA)



Ambient Temperature vs. Allowable Forward Current

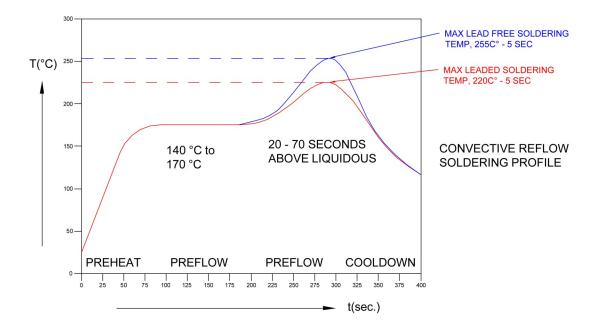


Ambient Temperature T_A (°C)

Fig.4 Forward Current vs. Ambient Temperature

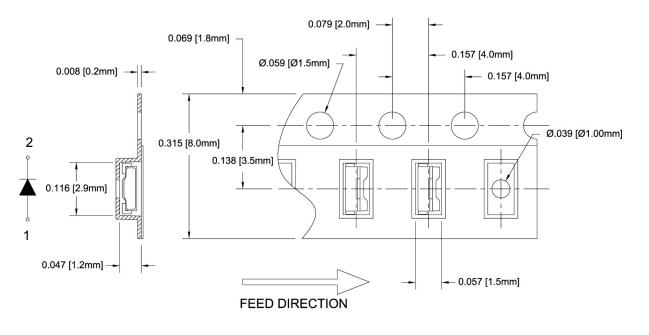


Recommended Soldering Conditions

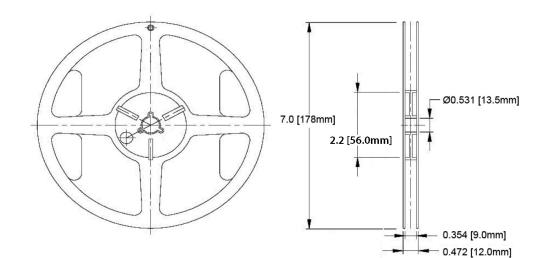


Tape and Reel Dimensions

Note: 3000 pcs/Reel







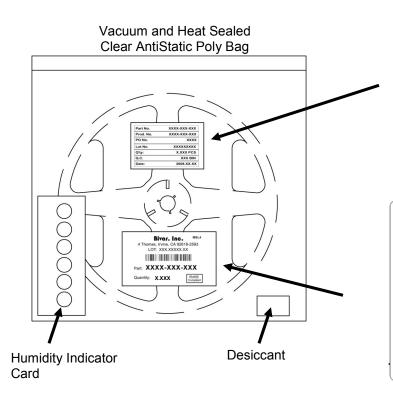
Outline Drawings Notes:

All dimensions are in inches [millimeters].
Standard tolerance unless otherwise noted: X.XXX ± 0.010"

X.X ± 0.1"

Packaging and Labeling Plan

Note: 1 Reel / Bag



Part No.	XXXX-XXX-XXX
Prod. No.	XXXX-XXX-XXX
PO No.	хххх
Lot No.	XXXXXXXXX
Q'ty:	X.XXX PCS
Q.C.	XXX BIN
Date:	2008.XX.XX

Internal Quality Control Label

Bivar. Inc.	MSL4					
4 Thomas, Irvine, CA 92618-2593						
LOT: XXX.XXXXX.X	Х					
Part: XXXX-XXX-XXX						
Quantity: X.XXX	RoHS Compliant					

Bivar Standard Packaging Label

Mouser Electronics

Authorized Distributor

Click to View Pricing, Inventory, Delivery & Lifecycle Information:

BIVAR: SMS1105PGC