

### 1. General description

Low-power general purpose voltage regulator diodes in a very small SOD323 (SC-76) Surface-Mounted Device (SMD) plastic package.

### 2. Features and benefits

- Total power dissipation:  $P_{tot} \le 400 \text{ mW}$
- Small plastic package suitable for surface mounted design ٠
- Wide variety of voltage ranges: nominal 2.4 V to 36 V (E24 range)
- Tolerance approximately ± 2 % •
- PDZ5.1B 10B: Very low dynamic impedances at low currents, very low leakage current, hard breakdown knee

### 3. Applications

General voltage regulation •

### 4. Quick reference data

### Table 1. Quick reference data

Symbol	Parameter	Conditions		Min	Тур	Max	Unit
V <sub>F</sub>	forward voltage	I <sub>F</sub> = 10 mA [1]	]	-	-	0.9	V
P <sub>tot</sub>	total power dissipation	$T_{amb} \le 25 \ ^{\circ}C$ [2]	]	-	-	400	mW

[1] Pulse test:  $t_p \le 300 \ \mu s$ ;  $\delta \le 0.02$ .

Device mounted on an FR4 Printed-Circuit Board (PCB), single-sided copper, tin-plated and standard footprint. [2]



# 5. Pinning information

Table 2.	Pinning			
Pin	Symbol	Description	Simplified outline	Graphic symbol
1	К	cathode[1]	1 2	
2	A	anode		
				006aaa152

[1] The marking bar indicates the cathode.

# 6. Ordering information

### Table 3. Ordering information

Type number	Package						
	Name	Description	Version				
PDZ2.4B to PDZ36B[1]	-	plastic surface-mounted package; 2 leads	SOD323				

[1] The series consists of 29 types with nominal working voltages from 2.4 V to 36 V.

### 7. Marking

### Table 4. Marking Codes

Type number	Marking Code	Type number	Marking Code	Type number	Marking Code
PDZ2.4B	Z0	PDZ6.2B	ZA	PDZ16B	ZL
PDZ2.7B	Z1	PDZ6.8B	ZB	PDZ18B	ZM
PDZ3.0B	Z2	PDZ7.5B	ZC	PDZ20B	ZN
PDZ3.3B	Z3	PDZ8.2B	ZD	PDZ22B	ZP
PDZ3.6B	Z4	PDZ9.1B	ZE	PDZ24B	ZQ
PDZ3.9B	Z5	PDZ10B	ZF	PDZ27B	ZR
PDZ4.3B	Z6	PDZ11B	ZG	PDZ30B	ZS
PDZ4.7B	Z7	PDZ12B	ZH	PDZ33B	ZT
PDZ5.1B	Z8	PDZ13B	ZJ	PDZ36B	ZU
PDZ5.6B	Z9	PDZ15B	ZK		

### 8. Limiting values

#### Table 5. Limiting values

In accordance with the Absolute Maximum Rating System (IEC 60134).

Symbol	Parameter	Conditions			Max	Unit
I <sub>F</sub>	continuous forward current			-	200	mA
I <sub>ZSM</sub>	non-repetitive peak reverse current	t <sub>p</sub> = 100 μs; square wave T <sub>amb</sub> = 25 °C prior to surg	t <sub>p</sub> = 100 μs; square wave; T <sub>amb</sub> = 25 °C prior to surge		see charac table	teristics
P <sub>tot</sub>	total power dissipation	T <sub>amb</sub> = 25 °C	[1]	-	400	mW
T <sub>stg</sub>	storage temperature			-65	+150	°C
Tj	junction temperature			-	+150	°C

[1] Device mounted on an FR4 PCB, single-sided copper, tin-plated and standard footprint.

### 9. Thermal characteristics

#### Table 6. Thermal characteristics

Symbol	Parameter	Conditions	Min	Тур	Мах	Unit
R <sub>th(j-sp)</sub>	thermal resistance from junction to solder point	in free air	-	-	130	K/W
R <sub>th(j-a)</sub>	thermal resistance from junction to ambient	[1]	-	-	340	K/W

[1] Device mounted on an FR4 Printed-Circuit Board (PCB), single-sided copper, tin-plated and standard footprint.

### **10. Characteristics**

#### Table 7. Characteristics

 $T_i$  = 25 °C unless otherwise specified.

Symbol	Parameter	Conditions	Min	Тур	Max	Unit
V <sub>F</sub>	forward voltage	I <sub>F</sub> = 10 mA [1]	-	-	0.9	V
V <sub>F</sub>	forward voltage	I <sub>F</sub> = 100 mA [1]	-	-	1.1	V

[1] Pulse test:  $t_p \le 300 \ \mu s$ ;  $\delta \le 0.02$ .

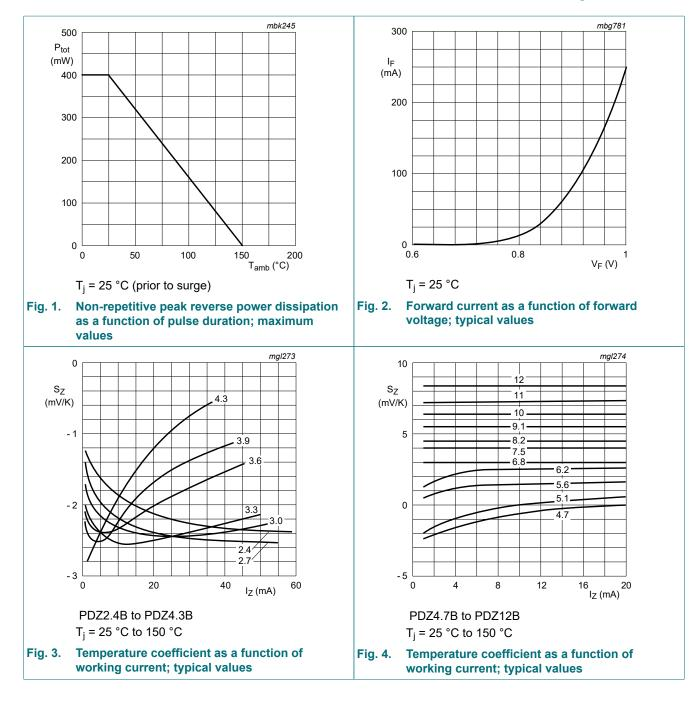
Single Zener diodes

### Table 8. Characteristics per type; PDZ2.4B to PDZ36B

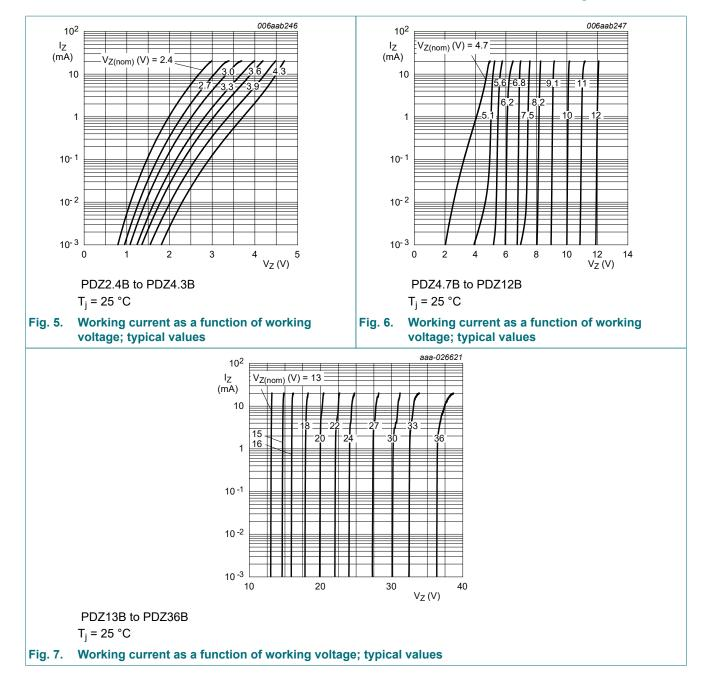
### $T_i = 25 \text{ °C}$ unless otherwise specified.

Туре	Working voltage Vz (V); Iz = 5 mA		Maximum differential resistance r <sub>dif</sub> (Ω)		I <sub>R</sub> (μΑ)		Temperature coefficient S <sub>Z</sub> (mV/K); I <sub>Z</sub> = 5 mA	Diode capacitance C <sub>d</sub> (pF)[1]	Non- repetitive peak reverse current IZSM (A)[2]	
	Min	Max	I <sub>Z</sub> = 0.5 mA	I <sub>Z</sub> = 5 mA	Мах	V <sub>R</sub> (V)	Тур	Мах	Мах	
PDZ2.4B	2.43	2.63	1000	100	50	1.0	-1.6	450	8.0	
PDZ2.7B	2.69	2.91	1000	100	20	1.0	-2.0	440	8.0	
PDZ3.0B	2.85	3.07	1000	95	10	1.0	-2.1	425	8.0	
PDZ3.3B	3.32	3.53	1000	95	5	1.0	-2.4	410	8.0	
PDZ3.6B	3.60	3.85	500 @ 1 mA	90	5	1.0	-2.4	390	8.0	
PDZ3.9B	3.89	4.16	500 @ 1 mA	90	3	1.0	-2.5	370	8.0	
PDZ4.3B	4.17	4.48	600 @ 1 mA	90	3	1.0	-2.5	350	8.0	
PDZ4.7B	4.55	4.75	600 @ 1 mA	90	2	1.0	-1.4	325	8.0	
PDZ5.1B	4.96	5.20	250	60	2	1.5	0.3	300	5.5	
PDZ5.6B	5.48	5.73	100	50	1	2.5	1.9	275	5.5	
PDZ6.2B	6.06	6.33	80	50	0.5	3.0	2.7	250	5.5	
PDZ6.8B	6.65	6.93	60	40	0.5	3.5	3.4	215	5.5	
PDZ7.5B	7.28	7.60	60	10	0.5	4.0	4.0	170	3.5	
PDZ8.2B	8.02	8.36	60	10	0.5	5.0	4.6	150	3.5	
PDZ9.1B	8.85	9.23	60	10	0.5	6.0	5.5	120	3.5	
PDZ10B	9.77	10.21	60	10	0.1	7.0	6.4	110	3.5	
PDZ11B	10.78	11.22	60	10	0.1	8.0	7.4	108	3.0	
PDZ12B	11.74	12.24	80	10	0.1	9.0	8.4	105	3.0	
PDZ13B	12.91	13.49	80	10	0.1	10.0	9.4	103	2.5	
PDZ15B	14.34	14.98	80	15	0.05	11.0	11.4	99	2.0	
PDZ16B	15.85	16.51	80	20	0.05	12.0	12.4	97	1.5	
PDZ18B	17.56	18.35	80	20	0.05	13.0	14.4	93	1.5	
PDZ20B	19.52	20.39	100	20	0.05	15.0	16.4	88	1.5	
PDZ22B	21.54	22.47	100	25	0.05	17.0	18.4	84	1.3	
PDZ24B	23.72	24.78	120	30	0.05	19.0	20.4	80	1.3	
PDZ27B	26.19	27.53	150	40	0.05	21.0	23.4	73	1.0	
PDZ30B	29.19	30.69	200	40	0.05	23.0	26.6	66	1.0	
PDZ33B	32.15	33.79	250	40	0.05	25.0	29.7	60	0.9	
PDZ36B	35.07	36.87	300	60	0.05	27.0	33.0	59	0.8	

#### **Single Zener diodes**

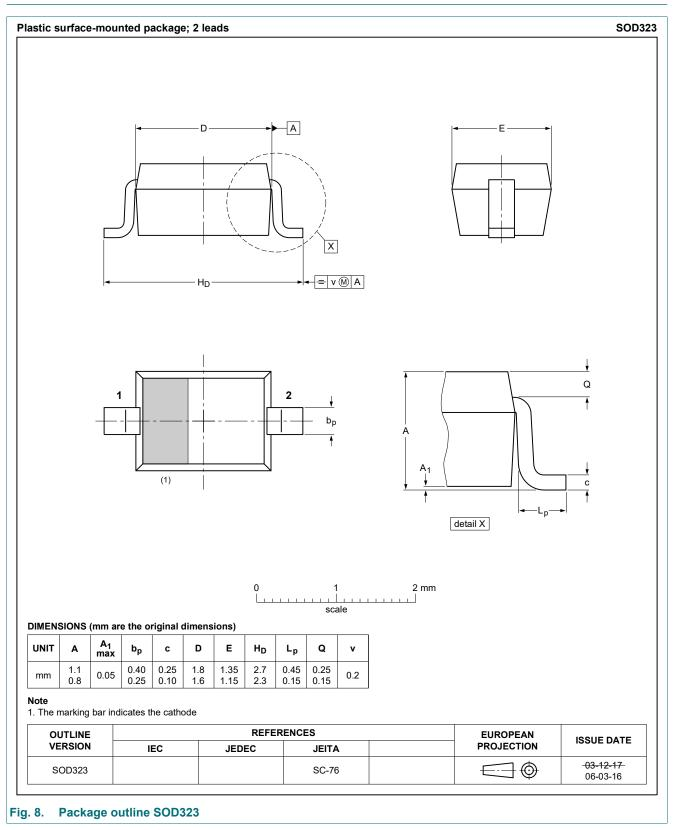


### **Single Zener diodes**



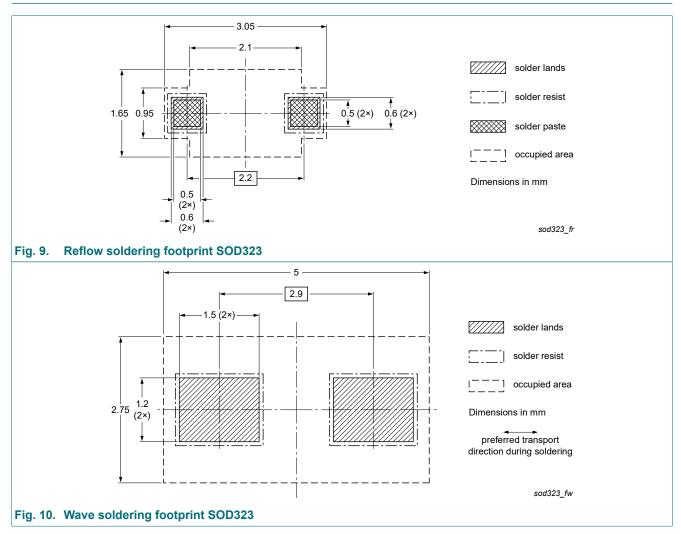
### **Single Zener diodes**

### 11. Package outline



### **Single Zener diodes**

# 12. Soldering



# 13. Revision history

Document ID	Release date	Data sheet status	Change notice	Supersedes
PDZ-B_SER v.4	20220701	Product data sheet	-	PDZ-B_SER v.3
Modifications:		anged to non-automotive Q) product alternative(s).		e refer to nexperia.com for
PDZ-B_SER v.3	20190305	Product data sheet	-	PDZ-B_SER v.2
PDZ-B_SER v.3 PDZ-B_SER v.2	20190305 20040322	Product data sheet Product data sheet	-	PDZ-B_SER v.2 PDZ-B_SER v.1

#### Single Zener diodes

# 14. Legal information

#### Data sheet status

Document status [1][2]	Product status [3]	Definition
Objective [short] data sheet	Development	This document contains data from the objective specification for product development.
Preliminary [short] data sheet	Qualification	This document contains data from the preliminary specification.
Product [short] data sheet	Production	This document contains the product specification.

 Please consult the most recently issued document before initiating or completing a design.

- [2] The term 'short data sheet' is explained in section "Definitions".
- [3] The product status of device(s) described in this document may have changed since this document was published and may differ in case of multiple devices. The latest product status information is available on the internet at <u>https://www.nexperia.com</u>.

#### **Definitions**

**Draft** — The document is a draft version only. The content is still under internal review and subject to formal approval, which may result in modifications or additions. Nexperia does not give any representations or warranties as to the accuracy or completeness of information included herein and shall have no liability for the consequences of use of such information.

Short data sheet — A short data sheet is an extract from a full data sheet with the same product type number(s) and title. A short data sheet is intended for quick reference only and should not be relied upon to contain detailed and full information. For detailed and full information see the relevant full data sheet, which is available on request via the local Nexperia sales office. In case of any inconsistency or conflict with the short data sheet, the full data sheet shall prevail.

**Product specification** — The information and data provided in a Product data sheet shall define the specification of the product as agreed between Nexperia and its customer, unless Nexperia and customer have explicitly agreed otherwise in writing. In no event however, shall an agreement be valid in which the Nexperia product is deemed to offer functions and qualities beyond those described in the Product data sheet.

#### **Disclaimers**

Limited warranty and liability — Information in this document is believed to be accurate and reliable. However, Nexperia does not give any representations or warranties, expressed or implied, as to the accuracy or completeness of such information and shall have no liability for the consequences of use of such information. Nexperia takes no responsibility for the content in this document if provided by an information source outside of Nexperia.

In no event shall Nexperia be liable for any indirect, incidental, punitive, special or consequential damages (including - without limitation - lost profits, lost savings, business interruption, costs related to the removal or replacement of any products or rework charges) whether or not such damages are based on tort (including negligence), warranty, breach of contract or any other legal theory.

Notwithstanding any damages that customer might incur for any reason whatsoever, Nexperia's aggregate and cumulative liability towards customer for the products described herein shall be limited in accordance with the Terms and conditions of commercial sale of Nexperia.

**Right to make changes** — Nexperia reserves the right to make changes to information published in this document, including without limitation specifications and product descriptions, at any time and without notice. This document supersedes and replaces all information supplied prior to the publication hereof.

**Suitability for use** — Nexperia products are not designed, authorized or warranted to be suitable for use in life support, life-critical or safety-critical systems or equipment, nor in applications where failure or malfunction of an Nexperia product can reasonably be expected to result in personal

injury, death or severe property or environmental damage. Nexperia and its suppliers accept no liability for inclusion and/or use of Nexperia products in such equipment or applications and therefore such inclusion and/or use is at the customer's own risk.

**Quick reference data** — The Quick reference data is an extract of the product data given in the Limiting values and Characteristics sections of this document, and as such is not complete, exhaustive or legally binding.

**Applications** — Applications that are described herein for any of these products are for illustrative purposes only. Nexperia makes no representation or warranty that such applications will be suitable for the specified use without further testing or modification.

Customers are responsible for the design and operation of their applications and products using Nexperia products, and Nexperia accepts no liability for any assistance with applications or customer product design. It is customer's sole responsibility to determine whether the Nexperia product is suitable and fit for the customer's applications and products planned, as well as for the planned application and use of customer's third party customer(s). Customers should provide appropriate design and operating safeguards to minimize the risks associated with their applications and products.

Nexperia does not accept any liability related to any default, damage, costs or problem which is based on any weakness or default in the customer's applications or products, or the application or use by customer's third party customer(s). Customer is responsible for doing all necessary testing for the customer's applications and products using Nexperia products in order to avoid a default of the applications and the products or of the application or use by customer's third party customer(s). Nexperia does not accept any liability in this respect.

Limiting values — Stress above one or more limiting values (as defined in the Absolute Maximum Ratings System of IEC 60134) will cause permanent damage to the device. Limiting values are stress ratings only and (proper) operation of the device at these or any other conditions above those given in the Recommended operating conditions section (if present) or the Characteristics sections of this document is not warranted. Constant or repeated exposure to limiting values will permanently and irreversibly affect the quality and reliability of the device.

Terms and conditions of commercial sale — Nexperia products are sold subject to the general terms and conditions of commercial sale, as published at <u>http://www.nexperia.com/profile/terms</u>, unless otherwise agreed in a valid written individual agreement. In case an individual agreement is concluded only the terms and conditions of the respective agreement shall apply. Nexperia hereby expressly objects to applying the customer's general terms and conditions with regard to the purchase of Nexperia products by customer.

No offer to sell or license — Nothing in this document may be interpreted or construed as an offer to sell products that is open for acceptance or the grant, conveyance or implication of any license under any copyrights, patents or other industrial or intellectual property rights.

**Export control** — This document as well as the item(s) described herein may be subject to export control regulations. Export might require a prior authorization from competent authorities.

Non-automotive qualified products — Unless this data sheet expressly states that this specific Nexperia product is automotive qualified, the product is not suitable for automotive use. It is neither qualified nor tested in accordance with automotive testing or application requirements. Nexperia accepts no liability for inclusion and/or use of non-automotive qualified products in automotive equipment or applications.

In the event that customer uses the product for design-in and use in automotive applications to automotive specifications and standards, customer (a) shall use the product without Nexperia's warranty of the product for such automotive applications, use and specifications, and (b) whenever customer uses the product for automotive applications beyond Nexperia's specifications such use shall be solely at customer's own risk, and (c) customer fully indemnifies Nexperia for any liability, damages or failed product claims resulting from customer design and use of the product for automotive applications beyond Nexperia's standard warranty and Nexperia's product specifications.

**Translations** — A non-English (translated) version of a document is for reference only. The English version shall prevail in case of any discrepancy between the translated and English versions.

#### Trademarks

Notice: All referenced brands, product names, service names and trademarks are the property of their respective owners.

# Contents

1.	General description	1
2.	Features and benefits	1
3.	Applications	1
4.	Quick reference data	1
5.	Pinning information	2
6.	Ordering information	2
	Marking	
8.	Limiting values	3
9.	Thermal characteristics	3
10.	Characteristics	3
11.	Package outline	7
12	. Soldering	8
13.	. Revision history	9
14	. Legal information	10

© Nexperia B.V. 2022. All rights reserved

For more information, please visit: http://www.nexperia.com For sales office addresses, please send an email to: salesaddresses@nexperia.com Date of release: 1 July 2022