Features

Unregulated

Converters

- Industry standard pinout
- 1kVDC/1s or 2kVDC/1s isolation
- UL94 V-0 package material
- Fully encapsulated
- Efficiency up to 85%

RECOM DC/DC Converter

RO

1 Watt SIP4 Single Output













UL60950-1 certified CAN/CSA-C22.2 No 60950-1 certified EN60950-1 certified IEC60950-1 certified EN55032 compliant CB report

Description

The RO DC/DC converters are typically used in general purpose power isolation and voltage matching applications, and feature a full industrial operating temperature range of -40° C to $+85^{\circ}$ C without derating.

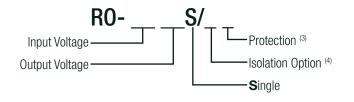
Selection Guide					
Part Number	nom. Input Voltage [VDC]	Output Voltage [VDC]	Output Current [mA]	Efficiency typ. ⁽¹⁾ [%]	max. Capacitive Load ⁽²⁾ [μF]
R0-xx3.3S (3,4)	3.3, 5,12, 15, 24	3.3	303	75	2200
R0-xx05S (3,4)	3.3, 5,12, 15, 24	5	200	78-80	1000
R0-xx09S (3,4)	3.3, 5,12, 15, 24	9	111	78-80	1000
R0-xx12S (3,4)	3.3, 5,12, 15, 24	12	83	80-84	470
R0-xx15S (3,4)	3.3, 5,12, 15, 24	15	66	80-84	470
R0-xx24S (3,4)	3.3, 5,12, 15, 24	24	42	78-85	220

Notes:

Note1: Efficiency is tested at nominal input and full load at +25°C ambient

Note2: Max Cap Load is tested at nominal input and full resistive load and is defined as the capacitive load that will allow start up in under 1s without damage to the converter

Model Numbering



Notes:

Note3: standard part is without continuous short circuit protection

add suffix "/P" for continuous short circuit protection

Note4: add suffix "/H" for 2kVDC/1s isolation

or add suffix "/HP" for continuous short circuit protection and 2kVDC/1s isolation

Ordering Examples:

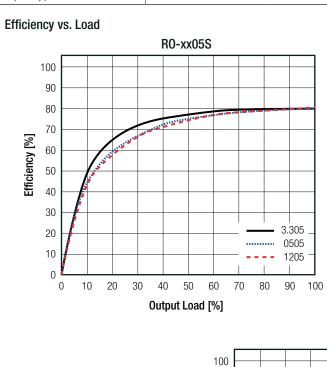
RO-123.3S/P: 12V Input Voltage, 3.3V Output Voltage, Single Output with continuous short circuit protection RO-0509S/HP: 5V Input Voltage, 9V Output Voltage, Single Output with 2kVDC/1s Isolation and continuous short circuit protection

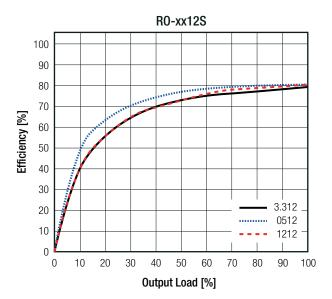


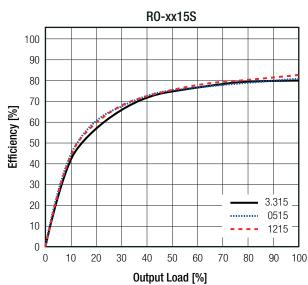
Series

Specifications (measured @ Ta= 25°C, nom. Vin, full load unless otherwise stated)

BASIC CHARACTERISTICS					
Parameter	Condition	Min.	Тур.	Max.	
Internal Input Filter				capacitor	
Input Voltage Range			±10%		
Minimum Load		0%			
Internal Operating Frequency		50kHz	100kHz	105kHz	
Output Ripple and Noise	20MHz BW			100mVp-p	







REGULATIONS			
Parameter	Condition	Value	
Output Accuracy		-2% typ. / ±5.0% max.	
Line Regulation	low line to high line	±1.2% of 1.0% Vin typ.	
	continued on next page		



Series

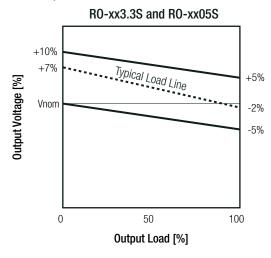
Specifications (measured @ Ta= 25°C, nom. Vin, full load unless otherwise stated)

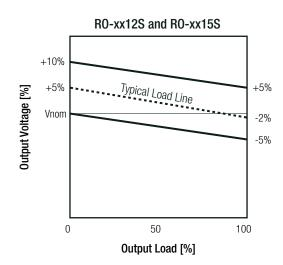
Parameter	Condition		Value
		3.3Vout	20.0% max.
Load Regulation (5)	10% to 100% load	5Vout	15.0% max.
		12, 15, 24Vout	10.0% max.

Notes:

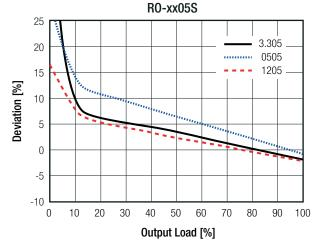
Note5: Operation below 10% load will not harm the converter, but specifications may not be met

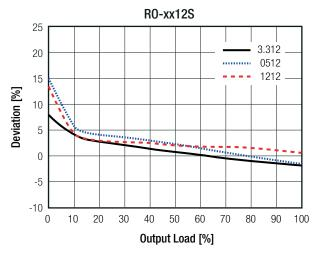
Tolerance Envelope

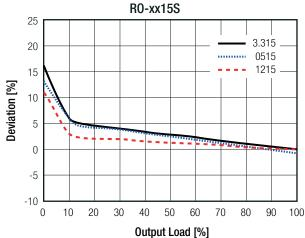




Deviation vs. Load









Series

Specifications (measured @ Ta= 25°C, nom. Vin, full load unless otherwise stated)

PROTECTIONS				
Parameter		Туре	}	Value
Short Circuit Protection (SCP)		without suffix		1 second
Short circuit i rotection (Scr)		with suffix	("/P"	continuous
		without suffix	tested for 1 second	1kVDC
Isolation Voltage (6)	I/P to O/P	WILLIOUT SULLY	rated for 1 minute	500VAC/60Hz
Isolation voltage of	1/7 10 0/7	with suffix	tested for 1 second	2kVDC
		"/H" rated for	rated for 1 minute	1kVAC/60Hz
Isolation Resistance				10GΩ min.
Isolation Capacitance				20pF min. / 75pF max.
Insulation Grade				functional

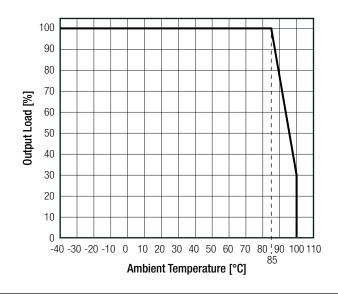
Notes:

Note6: For repeat Hi-Pot testing, reduce the time and/or the test voltage

Note7: Refer to local safety regulations if input over-current protection is also required. Recommended fuse: slow blow type

ENVIRONMENTAL				
Parameter	Condition		Value	
Operating Temperature Range	full load (see graph)		-40°C to +85°C	
Maximum Case Temperature			+110°C	
Temperature Coefficient			±0.03%/K typ.	
Thermal Impedance			67K/W	
Operating Altitude			2000m	
Operating Humidity	non-condensing		95% RH max.	
Pollution Degree			PD2	
MTBF	according to MIL-HDBK-217F, G.B.	+25°C +85°C	11800 x 10 ³ hours 4800 x 10 ³ hours	

Derating Graph





Series

EN55032, Class A

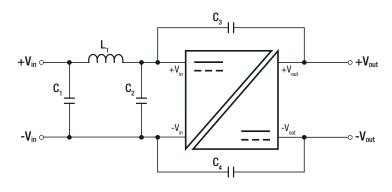
Specifications (measured @ Ta= 25°C, nom. Vin, full load unless otherwise stated)

SAFETY AND CERTIFICATIONS				
Certificate Type (Safety)	Report / File Number	Standard		
Information Technology Equipment, General Requirements for Safety	SPCLVD1602031	IEC60950-1:2005, 2nd Edition + A2:2013		
information reclinology Equipment, defield nequirements for Safety	3F GLVD 1002031	EN60950-1:2006 + A2:2013		
Information Technology Equipment, General Requirements for Safety	E358085-A4-UL	UL60950-1, 2nd Edition:2007		
information reclinology Equipment, defield nequirements for Safety	LJJ0U0J-A4-UL	CAN/CSA C22.2 No. 60950-1-03, 2nd Edition:2007		
Information Technology Equipment, General Requirements for Safety (CB)	E322406-A4-CB-1	IEC60950-1:2005, 2nd Edition		
EAC	RU-AT.49.09571	TP TC 004/2011		
RoHS 2+		RoHS-2011/65/EU + AM-2015/863		
EMC Compliance	Condition	Standard / Criterion		
Electromagnetic compatibility of multimedia equipment -	with external filter	EN55032, Class B		

(see filter suggestion below)

EMC Filter Suggestion according to EN55032

Emission requirements



Component List Class A

MODEL	C1	L1	C2	C4 (safety)
R0-0505S	10		4	N/A
R0-1205S	10µF 100V MLCC	N/A	1nF 50V MLCC	2.2nF
R0-2405S	TOOV WILCO		JUV IVILUU	N/A

Component List Class B

MODEL	C1	L1	C3 (safety)	C4 (safety)
R0-0505S	10	00.416-4	4	
R0-1205S	10µF	22µH choke BLS-226	1nF 50V MLCC	2.2nF
R0-2405S	100V WILCO	I ILO-ZZO	JUV IVILUU	

Notes:

Note8: Filter suggestions are valid for indicated part numbers only. For other part numbers, please contact RECOM tech support for advice

DIMENSION AND PHYSICAL CHARACTERISTICS			
Parameter	Туре	Value	
	case	non-conductive black plastic (UL94V-0)	
Material	potting	epoxy, (UL94V-0)	
	PCB	FR4, (UL94V-0)	
Dimension (LxWxH)		11.5 x 6.0 x 10.0mm	
Weight		1.4g typ.	
	·		

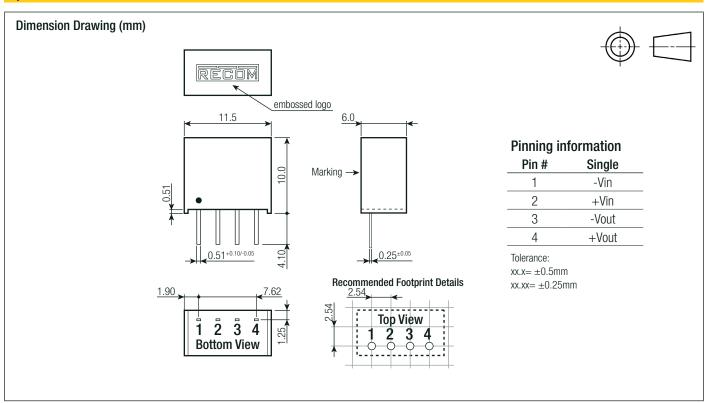
continued on next page

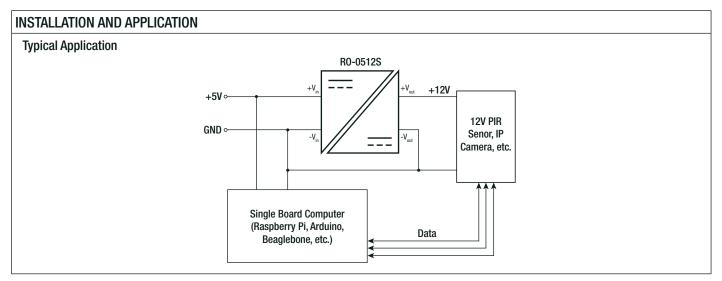
www.recom-power.com REV.: 3/2019 EC0-5



Series

Specifications (measured @ Ta= 25°C, nom. Vin, full load unless otherwise stated)





PACKAGING INFORMATION				
Parameter	Туре	Value		
Packaging Dimension (LxWxH)	tube	520.0 x 16.0 x 9.0mm		
Packaging Quantity	tube	42pcs		
Storage Temperature Range		-55°C to +125°C		
Storage Humidity	non-condensing	95% RH max.		

The product information and specifications may be subject to changes even without prior written notice. The product has been designed for various applications; its suitability lies in the responsibility of each customer. The products are not authorized for use in safety-critical applications without RECOM's explicit written consent. A safety-critical application is an application where a failure may reasonably be expected to endanger or cause loss of life, inflict bodily harm or damage property. The applicant shall indemnify and hold harmless RECOM, its affiliated companies and its representatives against any damage claims in connection with the unauthorized use of RECOM products in such safety-critical applications.

Mouser Electronics

Authorized Distributor

Click to View Pricing, Inventory, Delivery & Lifecycle Information:

RECOM:

RO-0505S/H RO-0505S/HP RO-0505S/P RO-0509S RO-0509S/H RO-0509S/HP RO-0509S/P RO-0512S/H RO-0512S/H RO-0512S/H RO-0512S/H RO-0512S/H RO-0512S/P RO-0515S/HP RO-0515S/HP RO-0515S/HP RO-0515S/HP RO-0524S/H RO-0524S/HP RO-0524S/HP RO-0524S/HP RO-0524S/HP RO-0524S/HP RO-0524S/HP RO-0524S/HP RO-0524S/HP RO-1205S/P RO-1209S/P RO-1209S/H RO-1209S/HP RO-1209S/P RO-1212S/H RO-1212S/HP RO-1212S/P RO-1215S RO-1215S/HP RO-1215S/HP RO-1215S/P RO-1215S/P RO-1224S/HP RO-1212S/HP RO-1212S/P RO-123.3S RO-123.3S/H RO-123.3S/HP RO-123.3S/P RO-1505S RO-1505S/H RO-1505S/HP RO-1505S/P RO-1509S RO-1509S/H RO-1509S/HP RO-1515S/P RO-1512S RO-1512S/H RO-1512S/HP RO-1512S/P RO-1515S RO-1515S/H RO-1515S/HP RO-1515S/HP RO-1515S/P RO-1515S/P RO-1515S/P RO-1515S/HP RO-1515S/P RO-1515S/P RO-1513.3S/H RO-153.3S/HP RO-153.3S/P RO-2405S/H RO-2405S/HP RO-2409S/P RO-2409S/H RO-2412S/HP RO-2405S/HP RO-2415S/HP RO-3.309S/HP RO-3.309S/HP RO-3.312S/HP RO-3.312S/HP RO-3.312S/P RO-3.312S/P