

# Clamp filters For cable















## **ZCAT** series

#### **FEATURES**

- Using TDK's unique structure where the ferrite core is mounted and integrated in a plastic case, it is possible to attach them to interface cables and power cables with one touch without having to cut the cables.
- O Have excellent absorption of high-frequency noise using the high-frequency absorption characteristics of the ferrite core.
- O Effective for common mode noise, so can be implemented as a noise countermeasure without influencing signal quality.
- O Series are according to the outer diameter of the cable in order to be compatible with various cable sizes.

#### APPLICATION

O PCs, monitors, HDDs, digital telephones, audio equipment, electronic musical instruments, video games, copiers, and facsimiles

#### ■ PART NUMBER CONSTRUCTION

ZCAT	2436-13	30		-Bl	K	
Series name	Shape dimensions (mm)	Product internal code	Fixing type code		Outer cole	or code
			Α	Fixed cable type	-BK	Black
			A	(cable is affixed to the main body)	Non code	Gray
			В	Chassis fixed type		
			D	Flat cable type		
			DT	Flat cable type		
			DI	(double-sided tape fixed type)		
			Non code	Band fixed type (cable is affixed to the body by a cable tie)	-	

#### ■ PRODUCT LINEUP

Туре		Part No.	Impedance(Ω)min.		
. , po		1 41 1 1 101	[10 to 100MHz]	[100 to 500MHz]	[50 to 500MHz]
ZCAT		ZCAT1518-0730(-BK)	25	50	_
		ZCAT2017-0930(-BK)	20	50	_
	1	ZCAT2032-0930(-BK)	50	100	_
		ZCAT2132-1130(-BK)	40	80	_
		ZCAT3035-1330(-BK)	80	150	_
ZCAT-A		ZCAT1325-0530A(-BK)	50	100	_
		ZCAT1730-0730A(-BK)	40	80	_
	Sr all	ZCAT2035-0930A(-BK)	50	100	_
		ZCAT2235-1030A(-BK)	50	100	_
		ZCAT2436-1330A(-BK)	30	80	_
ZCAT-B	0.	ZCAT2017-0930B(-BK)	20	50	_
ZCAT-D		ZCAT3618-2630D(-BK)	_	_	30
	(	ZCAT4625-3430D(-BK)	_	_	35
		ZCAT6819-5230D(-BK)	_	_	35
ZCAT-DT	<u></u>	ZCAT3618-2630DT(-BK)	_	_	30
	(8.)	ZCAT4625-3430DT(-BK)	_	_	35
		ZCAT6819-5230DT(-BK)	_	_	35
ZCAT**D		ZCAT10D(-BK)	25	70	_
	0	ZCAT13D(-BK)	40	100	_
		ZCAT20D(-BK)	60	150	_

Background yellow: The products which are planning to stop production.



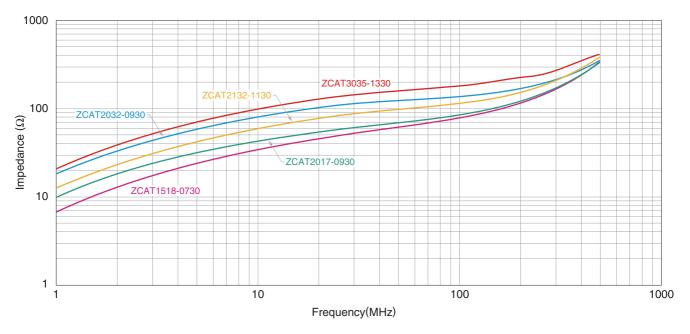
# **ZCAT** type

#### **CHARACTERISTICS SPECIFICATION TABLE**

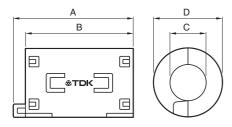
Part No.	Impedance( $\Omega$ )mir	1.		Operating temperature range	Individual weight
	[10 to 100MHz]	[100 to 500MHz]	[50 to 500MHz]	(°C)	(g)
ZCAT1518-0730(-BK)*	25	50	_		6
ZCAT2017-0930(-BK)*	20	50	_	<del></del>	11
ZCAT2032-0930(-BK)*	50	100	_	-40 to 85	21
ZCAT2132-1130(-BK)*	40	80	_	<del></del>	22
ZCAT3035-1330(-BK)*	80	150	_	<del></del>	62

<sup>\*</sup> A cable tie is included when shipped.

#### IMPEDANCE VS. FREQUENCY CHARACTERISTICS



#### **SHAPE & DIMENSIONS**

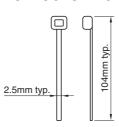


Part No.	Dimens	sions (mm)		Applicable cable	
rait No.	Α	В	С	D	outer diameter
ZCAT1518-0730(-BK)*	22±1	18±1	7±1	15±1	7max.
ZCAT2017-0930(-BK)*	21±1	17±1	9±1	20±1	9max.
ZCAT2032-0930(-BK)*	36±1	32±1	9±1	19.5±1	9max.
ZCAT2132-1130(-BK)*	36±1	32±1	11±1	20.5±1	11max.
ZCAT3035-1330(-BK)*	39±1	34±1	13±1	30±1	13max.

#### ■INTERNAL CONSTRUCTION



## STRUCTURE OF THE CABLE TIE



<sup>•</sup> Test conditions: When passing through an impedance meter (unloaded) ø1mm copper cable



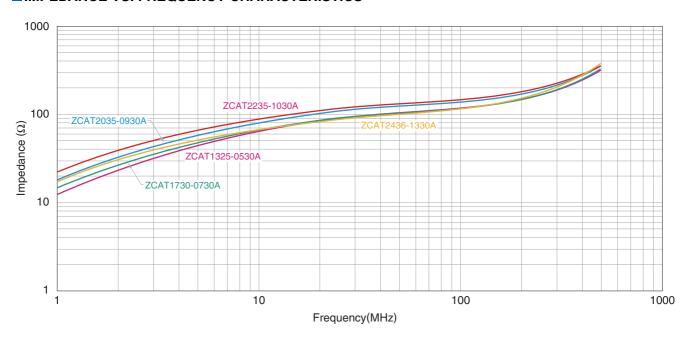
# **ZCAT-A** type

## **CHARACTERISTICS SPECIFICATION TABLE**

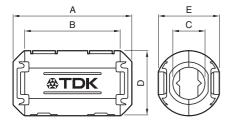
Part No.	Impedance( $\Omega$ )min	ì.		Operating temperature range	Individual weight
	[10 to 100MHz]	[100 to 500MHz]	[50 to 500MHz]	(°C)	(g)
ZCAT1325-0530A(-BK)	50	100	_		6
ZCAT1730-0730A(-BK)	40	80	_		12
ZCAT2035-0930A(-BK)	50	100	_	-40 to 85	21
ZCAT2235-1030A(-BK)	50	100	_		26
ZCAT2436-1330A(-BK)	30	80	_	<del></del>	29

<sup>•</sup> Test conditions: When passing through an impedance meter (unloaded) ø1mm copper cable

#### IMPEDANCE VS. FREQUENCY CHARACTERISTICS



#### **SHAPE & DIMENSIONS**



Part No.	Dimer	sions (ı	mm)			Applicable cable
rait No.	Α	В	С	D	E	outer diameter
ZCAT1325-0530A(-BK)	25±1	20±1	5±1	12.8±1	11.2±1	3 to 5(USB)
ZCAT1730-0730A(-BK)	30±1	23±1	7±1	16.5±1	15±1	4 to 7(USB/IEEE1394)
ZCAT2035-0930A(-BK)	35±1	28±1	9±1	19.5±1	17.4±1	6 to 9
ZCAT2235-1030A(-BK)	35±1	28±1	10±1	21.5±1	20±1	8 to 10
ZCAT2436-1330A(-BK)	36±1	29±1	13±1	23.5±1	22±1	10 to 13





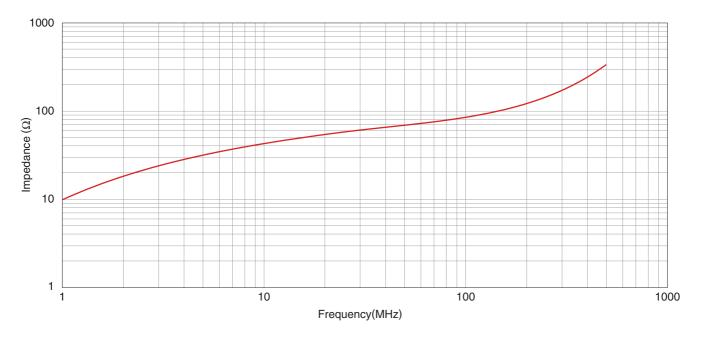
# **ZCAT-B** type

#### **■ CHARACTERISTICS SPECIFICATION TABLE**

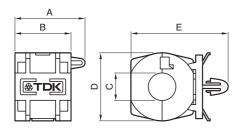
Part No.	Impedance( $\Omega$ )min.		Operating temperature range	Individual weight	
	[10 to 100MHz]	[100 to 500MHz]	[50 to 500MHz]	(°C)	(g)
ZCAT2017-0930B(-BK)	20	50	_	-40 to 85	12

<sup>•</sup> Chassis fixed type attachment hole: ø4.8 to 4.9mm, Plate thickness: 0.5 to 2mm


#### ■IMPEDANCE VS. FREQUENCY CHARACTERISTICS



### **SHAPE & DIMENSIONS**



Part No.	Dimen	sions (r	nm)	Applicable cable		
rait No.	Α	В	С	D	E	outer diameter
ZCAT2017-0930B(-BK)	21±1	17±1	9±1	20±1	(29)	9max.





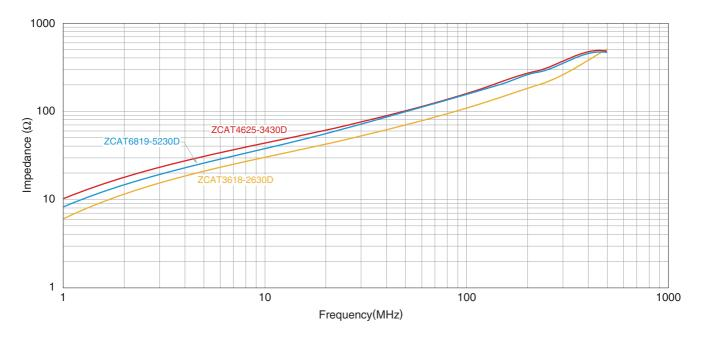
# **ZCAT-D** type

#### **■ CHARACTERISTICS SPECIFICATION TABLE**

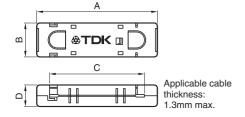
Part No.	Impedance(Ω)min	ı.		Operating temperature range	Individual weight
	[10 to 100MHz]	[100 to 500MHz]	[50 to 500MHz]	(°C)	(g)
ZCAT3618-2630D(-BK)	_	_	30		16
ZCAT4625-3430D(-BK)	_	_	35	-40 to 85	34
ZCAT6819-5230D(-BK)	_	_	35	<del>_</del>	60

<sup>•</sup> Test conditions: When passing through an impedance meter (unloaded) ø1mm copper cable

#### **■IMPEDANCE VS. FREQUENCY CHARACTERISTICS**



#### **SHAPE & DIMENSIONS**



Part No.	Dimens	ions (mm	)	Applicable cable	
rait No.	Α	В	С	D	outer diameter
ZCAT3618-2630D(-BK)	35.5±1	17.5±1	26±1	11.5±1	For 20 wires flat cable
ZCAT4625-3430D(-BK)	45.5±1	24.5±1	34±1	12±1	For 26 wires flat cable
ZCAT6819-5230D(-BK)	67.5±1	18.5±1	52±1	16±1	For 40 wires flat cable





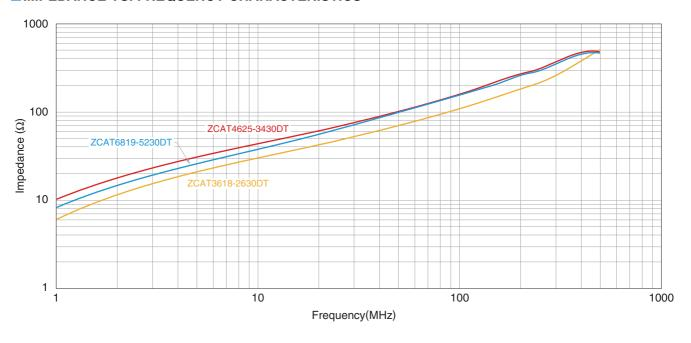
## **ZCAT-DT** type

#### **■ CHARACTERISTICS SPECIFICATION TABLE**

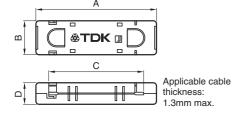
Part No.	Impedance(Ω)min			Operating temperature range	Individual weight
	[10 to 100MHz]	[100 to 500MHz]	[50 to 500MHz]	(°C)	(g)
ZCAT3618-2630DT(-BK)*	_	_	30		16
ZCAT4625-3430DT(-BK)*	_	_	35	-40 to 85	34
ZCAT6819-5230DT(-BK)*	_	_	35	_	60

<sup>\*</sup> Double-sided tape fixed type (tape included when shipped).

#### IMPEDANCE VS. FREQUENCY CHARACTERISTICS



#### ■SHAPE & DIMENSIONS



Part No.	Dimensi	ions (mm	)		Applicable cable
rait No.	Α	В	С	D	outer diameter
ZCAT3618-2630DT(-BK)*	35.5±1	17.5±1	26±1	12.5±1	For 20 wires flat cable
ZCAT4625-3430DT(-BK)*	45.5±1	24.5±1	34±1	13±1	For 26 wires flat cable
ZCAT6819-5230DT(-BK)*	67.5±1	18.5±1	52±1	17±1	For 40 wires flat cable



<sup>•</sup> Test conditions: When passing through an impedance meter (unloaded) ø1mm copper cable



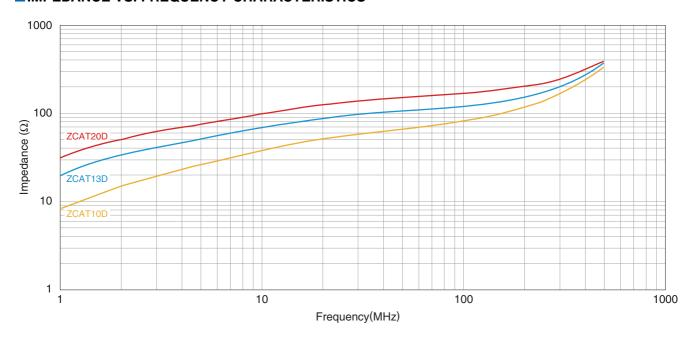
# **ZCAT\*\*D** type

#### **■ CHARACTERISTICS SPECIFICATION TABLE**

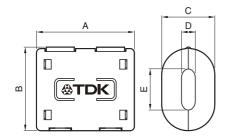
Part No.	Impedance( $\Omega$ )min.			Operating temperature range	Individual weight	
	[10 to 100MHz]	[100 to 500MHz]	[50 to 500MHz]	(°C)	(g)	
ZCAT10D(-BK)	25	70	_		6	
ZCAT13D(-BK)	40	100	_	-40 to 85	15	
ZCAT20D(-BK)	60	150	_	-	45	

<sup>•</sup> Test conditions: When passing through an impedance meter (unloaded) ø1mm copper cable

#### **■IMPEDANCE VS. FREQUENCY CHARACTERISTICS**



#### **SHAPE & DIMENSIONS**



Part No.	Dimensions (mm)					Applicable cable	
rait No.	Α	В	С	D	E	outer diameter	
ZCAT10D(-BK)	27±1	14.5±1	10±1	4±1	7±1	4max.	
ZCAT13D(-BK)	34±1	20±1	13±1	5±1	8.5±1	5max.	
ZCAT20D(-BK)	35±1	30±1	20±1	5±1	15±1	5max.	





## **ZCAT** series

## ■OUTER BOX SIZE, PACKAGE QUANTITY

Туре		Part No.	Number of products (pieces/trays)	Number of interior trays (trays/box)	Package quantity (pieces/box)	Outer box size
ZCAT		ZCAT1518-0730(-BK)	112	8	896	490×350×220
		ZCAT2017-0930(-BK)	80	8	640	490×350×220
	1	ZCAT2032-0930(-BK)	60	7	420	490×350×220
		ZCAT2132-1130(-BK)	60	8	480	490×350×220
		ZCAT3035-1330(-BK)	40	5	200	490×350×220
ZCAT-A		ZCAT1325-0530A(-BK)	112	12	1,344	490×350×220
		ZCAT1730-0730A(-BK)	84	10	840	490×350×220
	St. J. S.	ZCAT2035-0930A(-BK)	60	8	480	490×350×220
	1	ZCAT2235-1030A(-BK)	50	8	400	490×350×220
		ZCAT2436-1330A(-BK)	50	8	400	490×350×220
ZCAT-B	0	ZCAT2017-0930B(-BK)	70	5	350	385x331x216
ZCAT-D		ZCAT3618-2630D(-BK)	80	6	480	395×250×225
	(2.1)	ZCAT4625-3430D(-BK)	40	6	240	395×250×225
	1	ZCAT6819-5230D(-BK)	20	8	160	395×250×225
ZCAT-DT		ZCAT3618-2630DT(-BK)	80	6	480	395×250×225
		ZCAT4625-3430DT(-BK)	40	6	240	395×250×225
		ZCAT6819-5230DT(-BK)	20	8	160	395×250×225
ZCAT**D		ZCAT10D(-BK)	77	10	770	490×350×220
		ZCAT13D(-BK)	50	9	450	490×350×220
		ZCAT20D(-BK)	40	7	280	490×350×220

Background yellow: The products which are planning to stop production.

## REMINDERS FOR USING THESE PRODUCTS

Before using these products, be sure to request the delivery specifications.

## SAFETY REMINDERS

Please pay sufficient attention to the warnings for safe designing when using this products.

REMINDERS

# The storage period is within 6 months. Be sure to follow the storage conditions (temperature: 5 to 40°C, humidity: 20 to 75% RH or less). Do not use or store in locations where there are conditions such as gas corrosion (salt, acid, alkali, etc.). The case may crack when it is handled below freezing point or when it experiences a fall or other mechanical shock, as it is made of plastic; please exercise caution when handling the case. In a case where the product is attached to a cable larger than the product's internal diameter, the ferrite core may be damaged. Please confirm compatibility with the cable before use. Dropping or forcible engagement may cause damage to the product.

On not detach and reuse a product that has been engaged.

Please handle the product with care when engaging.

- On not expose the products to magnets or magnetic fields.
- On not use for a purpose outside of the contents regulated in the delivery specifications.
- The products listed on this catalog are intended for use in general electronic equipment (AV equipment, telecommunications equipment, home appliances, amusement equipment, computer equipment, personal equipment, office equipment, measurement equipment, industrial robots) under a normal operation and use condition.

The products are not designed or warranted to meet the requirements of the applications listed below, whose performance and/or quality require a more stringent level of safety or reliability, or whose failure, malfunction or trouble could cause serious damage to society, person or property.

If you intend to use the products in the applications listed below or if you have special requirements exceeding the range or conditions set forth in the each catalog, please contact us.

- (1) Aerospace/aviation equipment
- (2) Transportation equipment (cars, electric trains, ships, etc.)
- (3) Medical equipment
- (4) Power-generation control equipment
- (5) Atomic energy-related equipment
- (6) Seabed equipment
- (7) Transportation control equipment

- (8) Public information-processing equipment
- (9) Military equipment
- (10) Electric heating apparatus, burning equipment
- (11) Disaster prevention/crime prevention equipment
- (12) Safety equipment
- (13) Other applications that are not considered general-purpose applications

When designing your equipment even for general-purpose applications, you are kindly requested to take into consideration securing protection circuit/device or providing backup circuits in your equipment.