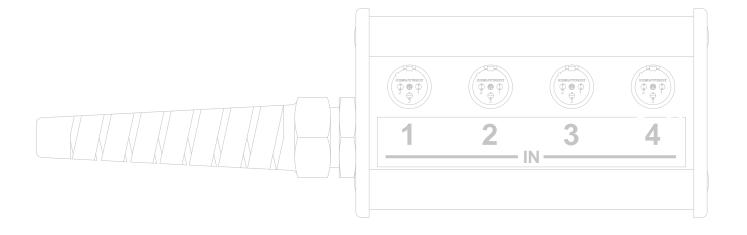


REAN a brand of Neutrik AG



Content	Page
TINY xlr Cable Connectors	4
TINY xlr Chassis Connectors and Adapters	6
1/4'' Vertical Jacks	8
1/4'' Phone Jacks	10
1/4" Phone Plugs	12
3.5 mm Phone Plugs, Cable Jacks and Adapter	14
Phono "RCA"	16
DIN Connectors	18
Patch Box & Stage Boxes	20
Dual Banana Plugs	22



REAN®

With the brand REAN, the world's leading supplier of professional audio and video connectors – Neutrik AG – offers another interesting product range.

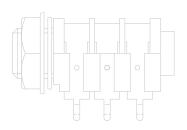
Excellent cost-performance ratio, attractive design and reliable functionality are the strengths of REAN.

Based on long-time know-how audio and video connectors for professional applications are developed and produced on up to date production facilities. An efficient logistics system and a global sales network make a high availability and short delivery times possible. The REAN product range is an alternative solution for cost sensitive applications.

REAN a brand of Neutrik AG













TINY xlr Cable Connectors





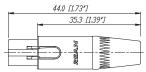




- 3, 4 and 5 pole versions available
- Easy to assemble
- Robust metal housing with best flex relief
- Shielded system high noise immunity and EMI protection
- Intuitive and rugged locking mechanism provides secure locking system
- Millionfold proven chuck type strain relief up to 4.0 mm cable diameter

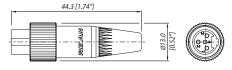
- Keyed insert and strain relief to avoid mispositioning/ rotation of insert respectively cable
- RT*FC-B-W: optional sealing boot (patent pending) for water/sweat protection if mated with RT*MP
- RT*FCT-B: screw locking design for outstanding ruggedness – fits with common rear mountable connectors
- BRT-L: Accessory kit for cables from 4.0 5.0 mm

RT3FC-B

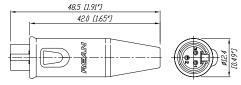




RT3FCT-B



RT3FC-B-W



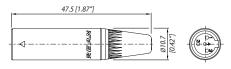
Female Pin-Layouts (front view)







RT3MC-B



Male Pin-Layouts (front view)







TINY xIr

0	r d	e r	i n g	lnf.	o r m	ati	o n
•	υ	C 1	i ii y		0 I III	аці	011

Type No.		Description	
Cable conne	ctors		
Female	Male		
RT3FC-B	RT3MC-B	3 pole TINY cable connector, black metal shell, gold plated contacts	
RT4FC-B	RT4MC-B	4 pole TINY cable connector, black metal shell, gold plated contacts	
RT5FC-B	RT5MC-B	5 pole TINY cable connector, black metal shell, gold plated contacts	
RT*FC-B-D	RT*MC-B-D	TINY cable connector, black metal shell, gold plated contacts; bulk packed, to be ordered in multiples of 100 pcs.	
Cable conne	ctors female w	rater resistant	
RT3FC-B-W		3 pole TINY female cable connector, black metal shell, water resistant boot, gold plated contacts	
RT4FC-B-W 4 pole TINY female cable connector, black metal shell, water resistant boot, gold plated contacts		4 pole TINY female cable connector, black metal shell, water resistant boot, gold plated contacts	
RT5FC-B-W 5 pole TINY female cable connector, black metal shell, water resistant boot, gold plated contacts		5 pole TINY female cable connector, black metal shell, water resistant boot, gold plated contacts	
RT*FC-B-W-D		TINY female cable connector, black metal shell, water resistant boot, gold plated contacts; bulk packed,	
		to be ordered in multiples of 100 pcs.	
Cable conne	ctors female so	rew locking	
RT3FCT-B 3 pole TINY female cable connector with screw locking, black metal shell & nut, gold plated contacts		3 pole TINY female cable connector with screw locking, black metal shell & nut, gold plated contacts	

Cable connectors female screw locking			
RT3FCT-B	3 pole TINY female cable connector with screw locking, black metal shell & nut, gold plated contacts		
RT4FCT-B	4 pole TINY female cable connector with screw locking, black metal shell & nut, gold plated contacts		
RT5FCT-B	5 pole TINY female cable connector with screw locking, black metal shell & nut, gold plated contacts		
RT*FCT-B-D	TINY female cable connector with screw locking, black metal shell & nut, gold plated contacts; bulk packed,		
	to be ordered in multiples of 100 pcs.		

Α		e		0		e	

BRT-L Bushing and chuck for cable diameters 4.0 - 5.0 mm

Specification	Cable connectors RT*FC-B*/RT*MC-B*	Screw locking RT*FCT-B*
Electrical		
Rated current per contact	< 5 A	< 5 A
Contact resistance	< 10 mΩ	< 10 mΩ
Insulation resistance	> 1 GΩ	> 1 GΩ
Dielectric strength	> 500 V rms	> 500 V rms
Mechanical		
Lifetime	> 5'000 mating cycles	> 5'000 mating cycles
Cable O.D. range	2.0 - 4.0 mm	2.0 - 4.0 mm
Wiring	solder contacts	solder contacts
Max. wire size	0.22 mm ² / 24 AWG	0.22 mm ² / 24 AWG
Material		
Bushing	ABS	ABS
Contacts	female CuSn6 / male CuZn39Pb3	CuSn6
Contact plating	Au plated	Au plated
Insert	PA 6 30% GR	PA 6 30% GR
Shell (housing)	ZnAl4Cu1	ZnAl4Cu1
Shell plating	black	black
Strain relief	PVC	PVC
Protection boot	EPDM	-
Locking nut	-	Al, black anodized
Environment		
Operating temperature	-30°C to +85°C	-30°C to +85°C
Solderability	complies with IEC68-2-20	complies with IEC68-2-20









TINY xlr Chassis Connectors

TINY xlr Adapters









RT3MP

RT4MPR

RA3FT-B RA3MT-B

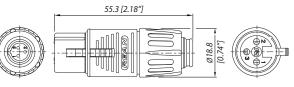
- Front and rear mountable receptacles in 3, 4 and 5 pole design
- Watertight chassis connector, even in unmated condition
- RT*MP provides water resistant connection if mated with RT*FC-B-W
- Easy and fast solution to interconnect mini XLRs
- Rugged metal housing
- Mini XLR 3 pin to XLR-Male or XLR-Female

RT3MP





RA3FT-B



Panel Cutout

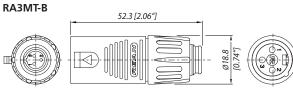


Male Pin-Layouts (front view)









TINY xIr

Type No.	Description	Description				
Chassis connec	itors					
RT3MP	3 pole TINY male chassis conn	ector, nickel metal housing, gold plated conta	acts, max. panel thickness: 6 mm			
RT4MP	4 pole TINY male chassis conn	ector, nickel metal housing, gold plated conta	acts, max. panel thickness: 6 mm			
RT5MP	5 pole TINY male chassis conn	5 pole TINY male chassis connector, nickel metal housing, gold plated contacts, max. panel thickness: 6 mm				
RT*MP-D	TINY male chassis connector, nickel metal housing, gold plated contacts, max. panel thickness: 6 mm; bulk packed, to be ordered in multiples of 100 pcs.					
	to be ordered in multiples of 1	ου ρcs.				
Chassis connec	tors rearmountable					
RT3MPR	3 pole TINY rearmountable, ma	ale chassis connector, nickel metal housing, go	ld plated contacts, max. panel thickness: 3 m			
RT4MPR	4 pole TINY rearmountable, ma	ale chassis connector, nickel metal housing, go	ld plated contacts, max. panel thickness: 3 m			
RT5MPR	5 pole TINY rearmountable, ma	ale chassis connector, nickel metal housing, go	ld plated contacts, max. panel thickness: 3 m			
RT*MPR-D	TINY rearmountable male chas	ssis connector, nickel metal housing, gold pla	ted contacts, max. panel thickness: 3 mm;			
	bulk packed, to be ordered in	multiples of 100 pcs.				
Adapters						
RA3FT-B	3 pole adapter TINY male to fe	emale XLR, black metall shell, gold plated con	tacts			
RA3MT-B		nale XLR, black metall shell, gold plated conta				
Specificat	ion	Chassis connectors RT*MP*	Adapters RA*T-B			
Electrical						
Rated current pe	r contact	< 5 A	-			
Contact resistan	ce	< 10 mΩ	≤ 5 mΩ			
nsulation resista	nce	> 1 GΩ	> 1 GΩ			
Dielectric strengt	th	> 500 V rms	500 V rms			
Mechanical						
ifetime		> 5'000 mating cycles	> 5'000 mating cycles			
Wiring		solder contacts				
Max. wire size		0.22 mm ² / 24 AWG	-			
Material						
Contacts		CuZn39Pb3	female CuSn6 / male CuZn39Pb3			
Contact plating		Au plated	Au plated			
nsert		PA 6.6 30% GR	PA 6 30% GR			
Shell (housing)		ZnAl4Cu1	ZnAl4Cu1			
Shell plating		nickel	black			
Environment						
	erature	-30°C to +85°C	-20°C to +65°C			
Operating tempe	riature	-30 C to +63 C	-20 C t0 +03 C			

complies with IEC68-2-20

Solderability





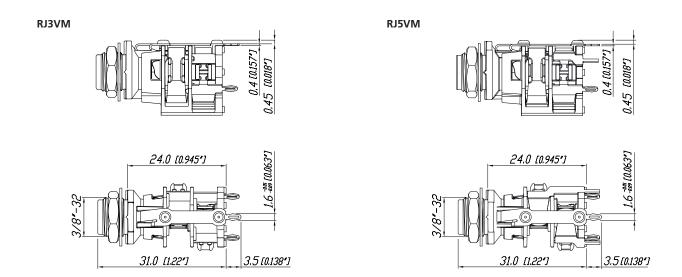




1 / 4 " Vertical Jacks



- Vertical PCB-mount Fit's widely used PCB layout of existing vertical jacks
- Space saving 1/4" jack enables highest packing density
- Circumferential contact arrangement provides reliable switching function
- Integrated body stop for the inserted 1/4" plug ensures best conductivity independent from mating tip shape
- Spring loaded ground contact maintains superior contact integrity



Ordering Information

Type No.	Description				
1/4" Vertical Jack (bu	1/4" Vertical Jack (bulk packed, to be ordered in multiples of 100 pcs.)				
RJ3VM	1/4" TRS Jack, vertical PCB, metal nose, with nut and washer, no normalling contacts				
RJ5VM	1/4" TRS Jack, vertical PCB, metal nose, with nut and washer, with tip and ring normalling contacts				
RJ3VM-D1	1/4" TRS Jack, vertical PCB D1, metal nose, with nut and washer, no normalling contacts				
RJ5VM-D1	1/4" TRS Jack, vertical PCB D1, metal nose, with nut and washer, with tip and ring normalling contacts				
RJ3VM-S	1/4" TRS Jack, with solder lugs, metal nose, with nut and washer, no normalling contacts				
RJ5VM-S	1/4" TRS Jack, with solder lugs, metal nose, with nut and washer, with tip and ring normalling contacts				
RJ3VI	1/4" TRS Jack, vertical PCB, plastic nose, with nut and washer, no normalling contacts				
RJ5VI	1/4" TRS Jack, vertical PCB, plastic nose, with nut and washer, with tip and ring normalling contacts				
RJ3VI-D1	1/4" TRS Jack, vertical PCB D1, plastic nose, with nut and washer, no normalling contacts				
RJ5VI-D1	1/4" TRS Jack, vertical PCB D1, plastic nose, with nut and washer, with tip and ring normalling contacts				
RJ3VI-S	1/4" TRS Jack, with solder lugs, plastic nose, with nut and washer, no normalling contacts				
RJ5VI-S	1/4" TRS Jack, with solder lugs, plastic nose, with nut and washer, with tip and ring normalling contacts				

Ordering Key

W/o SUFFIX: "-D1": "-S":

Specification

Electrical	
Rated current per contact	3 A
Contact resistance	< 10 mΩ
Insulation resistance	≥ 1 GΩ
Dielectric strength	500 V dc

Mechanical	
Lifetime	> 1'000 mating cycles
Insertion / withdrawal force	≤ 20 N / ≥ 10 N

Material	
Contacts	CuSn6
Contact plating	Ag
Shell (housing)	PA6 30% GR
Thread nose	ZnAl4Cu1

Environment	
Operating temperature	-20°C to +70°C
Solderability	complies with IEC68-2-20







1/4" Phone Jacks



NYS 216 Horizontal Jack



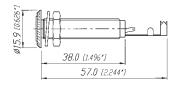
NYS 2202 Long Bushing



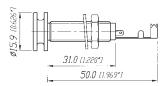
NYS 230 Open Jack

- Robust and reliable jacks in metal or plastic housing
- Horizontal and vertical PCB-mount
- Extra long-threaded bushing for thick panel and guitar bodies
- Plastic nut or chrome ferrule nut
- Kinked solder pins secure jack to PCB

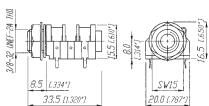
NYS 220



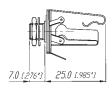
NYS 221



NYS 2162

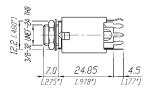


NYS 230





NYS 232



1 / 4 " Jacks

Type No.	Mono 2 pole	Stereo 3 pole	Description	Distance to Po
 1/4" long bu	shing jacks			
NYS 2202	•		Jack for thick panels, long-threaded bushing with washer and nut, full metal	_
NYS 2203		•	Jack for thick panels, long-threaded bushing with washer and nut, full metal	_
NYS 221		•	Jack with special design head for guitar strap, for thick panels,	-
			long-threaded bushing with washer and nut, full metal	
1/4" horizon	tal jacks (all c	ontacts switche	ed)	
NYS 212		•	Plastic housing with washer and nut, solder tap version	-
NYS 2122	•		Plastic housing with washer and nut, solder tap version	_
NYS 215		•	With chrome ferrule nut	8.2 mm
NYS 2152	•		With chrome ferrule nut	8.2 mm
NYS 2152G	•		With chrome ferrule nut and gold contacts	8.2 mm
IYS 2152G-DI-U	•		Solder tap version with chrome ferrule nut, gold contacts, bulk packaging	_
NYS 216		•	Plastic housing with washer and nut	8.2 mm
NYS 216H		•	Plastic housing with washer and nut, half threaded nose	8.2 mm
NYS 2162	•		Plastic housing with washer and nut	8.2 mm
NYS 2162H	•		Plastic housing with washer and nut, half threaded nose	8.2 mm
NYS 216G		•	With gold contact	8.2 mm
NYS 218		•	With extra long contacts	15.0 mm
NYS 2182	•		With extra long contacts	15.0 mm
NYS 219		•	With long contacts	12.5 mm
IYS 2192	•		With long contacts	12.5 mm
1/4" open ja	cks			
NYS 229	•		2 contacts, with washer and nut, panel thickness 3.5 mm	-
NYS 229L	•		2 contacts, with longer threaded nose, washer and nut,	=
			panel thickness 6.5 mm, with 0.205" faston tabs	
NYS 230		•	3 contacts, with washer and nut, panel thickness 3.5 mm	_
1/4" vertical	jacks			
NYS 232		•	Plastic housing, metal washer and nut, with tip and ring normalling contacts	24.85 mm
Specifica	ation		Phone jacks	
Electrical				
Rated current			depends on mating con	nector
Contact resista	ance		depends on mating con	nector
nsulation resis	stance		≥ 1 GΩ	
Dielectric strer	ngth		500 V dc	
Mechanical				
Lifetime			> 1'000 mating cycl	es
Insertion / withdrawal force			≤ 20 N / ≥ 10 N	
Solderability			complies with IEC68-2	2-20
Operating tem	perature		-20°C to +70°C	
∕laterial				
Material Housing / hand	dle		Brass Ni / Thermopla:	stic









1/4"Phone Plugs





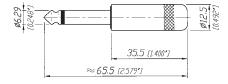


NYS 224G

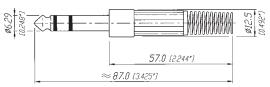
- Commercial 1/4" plugs and adapters
- All connectors according to EIA RS-453 / IEC 60603-11
- Short and long metal handles
- Plastic handle with flexible strain relief
- Heavy duty cable clamp for best strain relief

- Available with nickel, gold and black plating
- Large cable outlet and solder tabs
- Right angle version
- "Silent switch" on plug finger helps eliminate "pop" during insertion and withdrawal

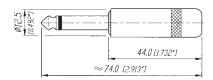
NYS 201



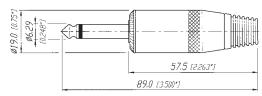
NYS 204



NYS 224



NYS 225



Part number coding:

B black handle

BG ... black handle, gold plated contacts S silent switch

G.... gold plated contacts

AG all gold, gold plated contacts and shell

GT gold plated tip contact

1 / 4 " Plugs

Гуре No. — М	1ono <u>2 pole</u>	Stereo 3 pole	Description	Cable O.D
/4" plugs sho				
174 plugs silo 1YS 201	•		Short turned metal handle	6 mm
NYS 201L	•		With large cable outlet	7.5 mm
IYS 2012		•	Short turned metal handle	6 mm
YS 202L		•	With large cable outlet	7.5 mm
/4" plugs plas	tic handla	_		
YS 203	• IIC Handle		Plastic handle with flexible strain relief	6 mm
YS 204		•	Plastic handle with flexible strain relief	6 mm
/4" plugs righ	at angle	_		
YS 207	•		Metal housing, plastic bushing	6 mm
YS 207-2	•		Metal housing, red cover & plastic bushing	6 mm
YS 208		•	Metal housing, plastic bushing	6 mm
	a handla			
/4" plugs lon _! YS 224	• nandie		Long polished diecast handle	6 mm
YS 224AG	•		With gold plated handle and contacts	6 mm
YS 224BG	•		With black metal handle, gold plated contacts	6 mm
YS 2246G			With gold plated contacts	6 mm
YS 224GT	•		With gold plated tip contact	6 mm
YS 224L	•		With large cable outlet	8 mm
YS 2245	•		With tip switched to ground if not inserted (silent)	6 mm
YS 224C-*	•		Diecast handle with coloured coding ring & rubber flex relief	6 mm
IYS 228		•	Stereo version of NYS 224	6 mm
IYS 228BG		•	With black metal handle, gold plated contacts	6 mm
IYS 228G		•	With gold plated contacts	6 mm
IYS 228GT		•	With gold plated tip contact	6 mm
r) 0 - black, 2 - red		-		
		for speaker ca		
IYS 225	•		Large metal handle, rubber bushing	8 mm
IYS 225B	•		With black metal handle	8 mm
IYS 225L IYS 225S	•		With large cable outlet With tip switched to ground if not inserted (silent)	9 mm 8 mm
			Phon	
pecificat	ion		plug	
lectrical				
ated current an	d contact resis	stance	depends on matir	ng connector
nsulation resista	nce		≥ 1 GΩ	Ω
Dielectric strengt	h		500 V c	dc
Mechanical				
ifetime			1`000 matin	g cycles
Solderability			complies with I	EC68-2-20
Operating temperature			-20°C to +	+70°C
Material				
lousing / handle			Zinc Diecast, Ni / Au / black plated • (NYS 203 / :	204 ABS)
nsulation			Thermopl	
ontacts			Brass, Ni / A	
			Crimp type Sn	

Plugs











3.5 mm Phone Plugs

Cable Jacks & Adapters

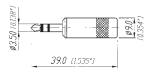




- Commercial 3.5 mm plugs
- All connectors according to EIA RS-453 / IEC 60603-11
- Heavy duty cable clamp for best strain relief
- Available with nickel and black plating
- Large cable outlet available

- Robust and reliable jacks (1/4" and 3.5 mm) in metal housing
- Heavy duty cable clamp
- Available with nickel and black plating
- 1/4" adapters to interconnect mono & stereo lines

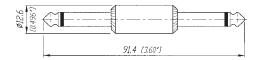
NYS 231



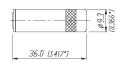
NYS 2202P



NYS 237



NYS 240



Type No. Mono 2	pole Stereo 3 pole	Description	Cable O.D.
 1/4" plug & jack ada	pters		
NYS 237 •		Mono plug adapter to mate standard 1/4" jacks, full meta	
IYS 239	•	Stereo plug adapter to mate standard 1/4" jacks, full meta	al –
IYS 236 •		Mono jack adapter to mate standard 1/4" plugs, full meta	
IYS 238	•	Stereo jack adapter to mate standard 1/4" plugs, full meta	al –
3.5 mm plugs			
NYS 226 •		Metal handle with crimp strain relief	4 mm
IYS 226B •		With black metal handle	4 mm
NYS 226BG •		With black metal handle, gold plated contacts	4 mm
IYS 226G •		With gold plated contacts	4 mm
IYS 226L •		With large cable outlet	6 mm
IYS 227	•	3.5 mm plug to 1/4" stereo jack adapter, all metal	_
IYS 231	•	Metal handle with crimp strain relief	4 mm
NYS 231B	•	With black metal handle	4 mm
NYS 231BG	•	With black metal handle, gold plated contacts	4 mm
		- ·	
NYS 231G	-	With gold plated contacts	4 mm
NYS 231L	•	With large cable outlet	6 mm
NYS 231LBG	•	With large cable outlet, black metal handle, gold plated co	
NYS 231LL	•	With x-large cable outlet	8 mm
NYS 231BG-LL	•	With x-large cable outlet, black metal handle, gold plated	contacts 8 mm
Cable jacks			
NYS 2202P •		1/4" mono cable jack with metal handle	6 mm
NYS 2203P	•	1/4" stereo cable jack with metal handle	6 mm
NYS 240	•	3.5 mm stereo cable jack with metal handle	4 mm
NYS 240BG	•	With black metal handle, gold plated contacts	4 mm
NYS 240L	•	With large cable outlet	6 mm
Specification		Cable Jacks & 3.5 mm plugs	Adapters
Electrical		ara mm praga	
Rated current		depends on mating connector	depends on mating connector
Contact resistance		depends on mating connector	depends on mating connector
nsulation resistance		≥ 1 GΩ	≥ 1 GΩ
Dielectric strength		500 V dc	500 V dc
Mechanical			
Lifetime		1`000 mating cycles	1`000 mating cycles
Solderability		complies with IEC68-2-20	complies with IEC68-2-20
Insertion / withdrawal f	orce	≤ 20 N / ≥ 10 N	complies with IEC68-2-20
Operating temperature		-25°C to +70°C	-25°C to +70°C
Material			
Housing / handle - Zind	: Diecast Ni/Au/black pla	ated 3.5 mm plugs	•
- Bras	s, Ni/black plated	cable jacks	_
nsulation		Thermoplastic	Thermoplastic
Contacts		Brass, Ni / Au plated	Brass, Ni / Au plated
Strain relief		Crimp type SnCe plated	
Part number coding:	B black handle	G gold plated contacts AG	all gold, gold plated contacts and sh gold plated tip contact



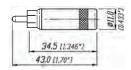


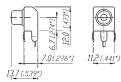
Phono ("RCA/Cinch")

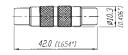


- Heavy duty phono plugs
- All metal
- Cable O.D. up to 7.2 mm
- Cable clamp or chuck type strain relief (NYS373*)
- Phono receptacle for PCB-mounting
- Phono to phono female adapter

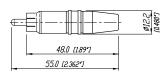
NYS 352 NYS 354 NYS 355







NYS 373-*



Ordering Information

Type No.	Description	Cable O.D.
Phono ("RCA/Cir	nch")	
NYS 352	Phono plug	7.2 mm
NYS 352AG	Phono plug, all gold plated	7.2 mm
NYS 352B	Phono plug with black metal handle	7.2 mm
NYS 352BG	Phono plug with gold plated contacts and black metal handle	7.2 mm
NYS 352G	Phono plug with gold plated contacts	7.2 mm
NYS 354	Phono receptacle, PCB-mount, max. panel thickness 1.2 mm	-
NYS 355	Phono to phono female adapter	-
NYS 367-*	Phono chassis mount socket, gold plated contacts, color coding	-
NYS 372P	Phono jack with nickel plated contacts and handle	7.2 mm
NYS 372P-BG	Phono jack with gold plated contacts and black plated handle	7.2 mm
NYS 373-*	Phono plug with gold plated contacts, black chromium shell, chuck type strain relief	3.5 – 6.1 mm

*) 0 - black, 2 - red, 4 - yellow, 5 - green, 6 - blue, 9 - white

Specification

Electrical		
Rated current	depends on mating connector	
Contact resistance	depends on mating connector	
Insulation resistance	≥ 1 GΩ	
Dielectric strength	500 V dc	

Mechanical		
Lifetime	> 1`000 mating cycles	
Solderability	complies with IEC68-2-20	
Operating temperature	-25°C to +70°C	

Material			
Housing / handle			Zinc diecast or Brass Ni / Au / black plated
Insulation			Thermoplastic
Contacts			Brass, Ni / Au plated
Strain relief	- Crimp type SnCe plated		•
	- Chuck	tye (POM)	NYS 373
Part number coding:	B black handle BG black handle, gold plated contacts	G gold plated contact S silent switch	ts AG all gold, gold plated contacts and shell GT gold plated tip contact





DIN Connectors

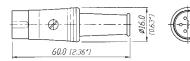




NYS 325

- Male cable connectors with rugged diecast shell
- Flexible bushing
- Gold or silver plated non-tarnishing contacts
- Heavy duty cable clamp
- Female receptacle, stamped housing
- Complete shielding with ground contact
- Nickel-plated shell

NYS 321



NYS 324





DIN Connectors

Type No.	Description	Cable O.D.	
DIN male cable	connectors		
NYS 321	3 pole, with silver plated contacts	5.0 mm	
NYS 321G	3 pole with gold plated contacts	5.0 mm	
NYS 322	5 pole, with silver plated contacts	5.0 mm	
NYS 322G	5 pole with gold plated contacts	5.0 mm	
NYS 322AG	5 pole with gold plated shell and contacts	5.0 mm	
NYS 323	7 pole, with silver plated contacts	5.0 mm	
NYS 323G	7 pole, with gold plated contacts	5.0 mm	
		<u>'</u>	
DIN female chas	ssis connectors		
NYS 324	3 pole, with silver plated contacts	-	
NYS 325	5 pole, with silver plated contacts	=	
NYS 326	7 pole, with silver plated contacts	+	
Electrical			
Rated current		depends on mating connector	
Contact resistance		depends on mating connector	
Insulation resistan		≥ 1 GΩ	
Dielectric strength		500 V dc	
s refeeting strength		300 V 40	
Mechanical			
Lifetime		> 1`000 mating cycles	
Cable O.D.		5 mm	
Solderability		complies with IEC68-2-20	
Operating temper	ature	-25°C to +70°C	
Material			
Housing / handle	- Zinc diecast Ni/Au plated	•	
	- Steel, Ni plated	NYS 324 / 325 / 326	
Insulation		Thermoplastic	
Contacts		Brass, Ni / Au plated	
Strain relief		Crimp type Zn plated	

B black handle G.... gold plated contacts BG ... black handle, gold plated contacts S silent switch

Part number coding:

 $\begin{array}{lll} \mathsf{AG} \;\; \;\; \mathsf{all} \;\; \mathsf{gold}, \; \mathsf{gold} \;\; \mathsf{plated} \;\; \mathsf{contacts} \;\; \mathsf{and} \;\; \mathsf{shell} \\ \mathsf{GT} \;\;\; \;\; \mathsf{gold} \;\; \mathsf{plated} \;\; \mathsf{tip} \;\; \mathsf{contact} \end{array}$







Patch Box





NYS-SSR-8



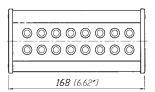
- NSB2A-20/4
- NSB2B-12/4

NSB1C-8/0

- "The Easy Way to Link your Audio System"
- 1/4" Patch box with 8 send/return moduls (split print)
- Metal housing reliable and robust
- Easy to assemble, simple to use

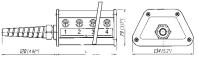
- Modular system for individual size and configuration
- Designed to be in an individual combination of connectors for "IN" and "OUT" and length
- Easy to assemble
- 3 pole XLR IDC receptacles eliminate stripping and tinning of wires
- Self-adhesive labels for channel numbering not included. Must be ordered separately.
- Extremely price competitive

NYS SSR-8



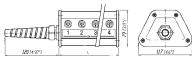


Type A



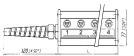
Type A	L
NSB1A	132 (5.2')
NSB2A	252 (9.93')
NSB3A	372 (14.65')
NSB4A	491 (19.33')

Type B



Type B	L
NSB1B	132 (5.2')
NSB2B	252 (9.93')
NSB3B	372 (14.65')

Type	(
------	---





Type C	L
NSB1C	132 (5.2')
NSB2C	252 (9.93')
NSB3C	372 (14.65')

Ordering Information

Patch box	
NYS-SSR-8	1/4" patch box with 8 send/return moduls (split print)

Stage boxes – type	Stage boxes – type A	
NSB1A-8/4	Length 1, 8 IN (female/send) and 4 OUT (male/return)	
NSB2A-12/4	Length 2, 12 IN (female/send) and 4 OUT (male/return)	
NSB2A-20/4	Length 2, 20 IN (female/send) and 4 OUT (male/return)	
NSB3A-32/4	Length 3, 32 IN (female/send) and 4 OUT (male/return)	
NSB4A-40/4	Lenght 4, 40 IN (female/send) and 4 OUT (male/return)	
NSB4A-40/8	Lenght 4, 40 IN (female/send) and 8 OUT (male/return)	

Stage boxes – type B		
NSB1B-8/0	Length 1, 8 IN (female/send)	
NSB2B-12/4	Length 2, 12 IN (female/send) and 4 OUT (male/return)	
NSB2B-16/0	Length 2, 16 IN (female/send)	
NSB3B-20/4	Length 3, 20 IN (female/send) and 4 OUT (male/return)	

Stage boxes – type C	
NSB1C-8/0	Length 1, 8 IN (female/send)
NSB2C-12/4	Length 2, 12 IN (female/send) and 4 OUT (male/return)
NSB3C-20/4	Length 3, 20 IN (female/send) and 4 OUT (male/return)

(Supplied as disassembled set comprising of all hardware parts including plates, profiles, strain relief, endpieces and screws.)

Specification		1/4" patch box	Stage boxes	
Electrical				
Rated current	depends on mating connector	•	2 A	
Contact resistance	depends on mating connector	•	$<$ 5 m Ω	
Insulation resistance		≥ 1 GΩ	≥ 1 GΩ	
Dielectric strength		500 V dc	500 V dc	

Mechanical		
Lifetime	> 10'000 mating cycles	> 1'000 mating cycles
Insertion / withdrawal force	≤ 10 N / ≥ 10 N	≤ 10 N / ≥ 10 N
Multicore cable O.D.	-	15/20 mm
Applicable wire size	=	0.22 mm ² / 24 AWG and 0.14 mm ² / 26 AWG
Operating temperature	-25°C to + 70°C	-25°C to + 70°C

Material			
Housing		Aluminium	Aluminium
Quad plates		_	POM
End pieces		Thermoplastic	Thermoplastic
Contacts	Brass/Bronze	Ni plated	Au plated
Part number coding:	B black handle BG black handle, gold plated contact		AG all gold, gold plated contacts and shell GT gold plated tip contact

Dual Banana Plugs





Dual Banana Plugs



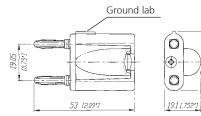
NYS 508-R



NYS 508-B

- Cable strain relief: teethed cable clamp featuring cable O.D. 6.0 10.5 mm
- Protection against electric shock: cable ends and plugs are completely covered in mated condition
- Gold plated contacts for tarnish resistance & long insertion life

NYS 508-*



Dual Banana Plugs

Orc	leri	n a	Inf	o r m	ation
-		9		O 1 111	ation

Type No.	Description	Cable O.D.
Dual banana plugs		
NYS 508-R	Dual banana plug, red housing	6.0 – 10.5 mm
NYS 508-B	Dual banana plug, black housing	6.0 – 10.5 mm

Specification	Dual banana plug
Electrical	
Rated current	20 A
Insulation resistance	≥ 1 GΩ
Dielectric strength	500 V dc

Mechanical	
Lifetime	> 1`000 mating cycles
Operating temperature	-25°C to +50°C

Material	
Insulation	Thermoplastic
Contacts	Brass plated
Strain relief	Teethed cable clamp
Strain relief	Teethed cable clamp

Part number coding:		G gold plated contacts	AG all gold, gold plated contacts and shell
	BG black handle, gold plated contacts	S silent switch	GT gold plated tip contact

Liechtenstein (Headquarters)

NEUTRIK AG, Im alten Riet 143, 9494 Schaan T +423 237 24 24, F +423 232 53 93, neutrik@neutrik.com

Germany / Netherlands / Denmark / Austria

Neutrik Vertriebs GmbH, Felix-Wankel-Strasse 1, 85221 Dachau, Germany T +49 8131 28 08 90, info@neutrik.de

Great Britain

Neutrik (UK) Ltd., Westridge Business Park, Cothey Way Ryde, Isle of Wight PO33 1 QT T +44 1983 811 441, sales@neutrik.co.uk

France

Neutrik France SARL, Rue du Parchamp 13, 92100 Boulogne-Billancourt T +33 1 41 31 67 50, info@neutrik.fr

USA

Neutrik USA Inc., 4115 Taggart Creek Road, Charlotte, North Carolina, 28208 T \pm 1 704 972 30 50, info@neutrikusa.com

Japan

Neutrik Limited, Yusen-Higashinihonbashi-Ekimae Bldg., 3-7-19 Higashinihonbashi, Chuo-ku, Tokyo 103 T +81 3 3663 47 33 mail@neutrik.co in

Hong Kong

Neutrik Hong Kong LTD., Suite 18, 7th Floor Shatin Galleria Fotan, Shatin

T + 852 7687 6055 | poutrik@poutrik com bk

China

Ningbo Neutrik Trading Co., Ltd., Shiqi Street, Yinxian Road West Fengjia Villiage, Yinzhou Area, Ningbo, Zhejiang, 315153 T +86 574 88250488 800, neutrik@neutrik.com.cn

India

Neutrik India Pvt. Ltd., Level 3, Neo Vikram, New Link Road, Above Audi Show Room, Andheri West, Mumbai, 400058

Associated companies

Contrik AG

Steinackerstrasse 35, 8902 Urdorf, Switzerland T +41 44 736 50 10, contrik@contrik.ch

H. Adam GmbH

Felix-Wankel-Straße 1, 85221 Dachau, Germany T +49 08131 28 08-0, info@adam-gmbh.de

