

15

1502 03

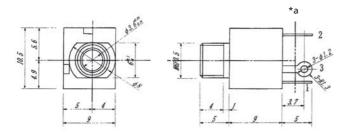
Jack connectors

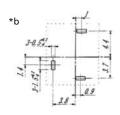


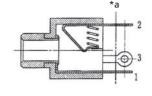
Jack chassis socket acc. to JIS C 6560 JC35J2B, 3.5 mm, 2 poles/mono, straight/upright version, with break contact and solder eyes, for printed circuit boards, for back side mounting



15 1502 03









- *a cutting line
- *b printed circuit board layout, components side view

Environmental conditions

Temperature range -20 °C/+70 °C

Materials

Insulating body PC GF, V-2 according to UL94
Contact spring CuZn, nickel-plated/silver-plated

Mechanical data

Electrical data (at Tamb 20 °C)

Contact resistance ≤ 20 mΩ Rated current 1 A Rated voltage 34 V AC/DC Rated impulse voltage 500 V/60 s Insulation resistance ≥ 100 MΩ

Associated products

Counterparts

☑ WKLS 2

2 of 3 09/2023



1502 03

Designation	Pole Number	PU (Pieces)	MDQ (Pieces)
1502 03	2	500	500

Packaging: in bulk, in a cardboard box or a plastic bag