IEC Appliance Inlet C20, Screw-on Mounting, Front Side, Solder or Quick-connect Terminal, IP4 0 or IP 54



4798

C20

70° C

#### See below:

**Approvals and Compliances** 

### **Description**

- Screw-on mounting from front side
- Appliance Inlet, Pin temperature 70 °C, Protection class I
- V-Lock notch standard
- Safety of electrical appliances for household and similar purposes.
   Meets the requirements for appliances in unattended use. This includes the enhanced requirements of glow wire tests acc. to IEC 60695-2-11 or -12 & -13.
- Solder terminals or quick connect terminals

#### References

Alternative: version with line filter C20F; 5130

#### Weblinks

pdf data sheet, html datasheet, General Product Information, Distributor-Stock-Check, Accessories, Detailed request for product, Landing Page

| _   |         |       |      |
|-----|---------|-------|------|
| 101 | hn      | IC 2  | Data |
| 160 | JI II I | IICai | Dala |

| Ratings IEC                       | 16A / 250 VAC; 50 Hz   |
|-----------------------------------|--|
| Ratings UL/CSA                    | 20A / 250 VAC; 60 Hz   |
| Dielectric Strength               | > 2.2 kVAC between L-N<br>> 4 kVAC between L/N-PE<br>(1 min/50 Hz) |
| Allowable Operation Temperature   | -25 °C to 70 °C  |
| IP-Protection                     | from front side IP40 or IP54 acc. to IEC 60529                     |
| Protection against electric shock | Suitable for appliances with protection class I acc. to IEC 61140  |
| Terminal                          | Solder terminals or quick connect terminals                        |
| Panel Thickness S                 | Screw: max 8 mm Mounting screw torque max 0.3 Nm                   |
| Material: Housing                 | Thermoplastic, black, UL 94V-0                                     |
|                                   |  |

| appliance inlet/-outlet | C20 acc. to IEC 60320-1,                 |
|-------------------------|--|
|                         | UL 60320-1, CSA C22.2 no. 60320-1        |
|                         | (for cold conditions) pin-temperature 70 |
|                         | °C, 16A, Protection Class I              |
|                         |  |

## **Approvals and Compliances**

Detailed information on product approvals, code requirements, usage instructions and detailed test conditions can be looked up in Details about Approvals

SCHURTER products are designed for use in industrial environments. They have approvals from independent testing bodies according to national and international standards. Products with specific characteristics and requirements such as required in the automotive sector according to IATF 16949, medical technology according to ISO 13485 or in the aerospace industry can be offered exclusively with customer-specific, individual agreements by SCHURTER.

## **Approvals**

The approval mark is used by the testing authorities to certify compliance with the safety requirements placed on electronic products. Approval Reference Type: 4798

| Approval Logo   | Certificates  | Certification Body | Description                              |
|-----------------|---------------|--------------------|--|
| <b>EX</b> 10    | VDE Approvals | VDE                | Certificate Number: 40020659             |
| c <b>AL</b> °us | UL Approvals  | UL                 | UL File Number: E96454                   |
| <b>(W)</b>      | CCC Approvals | CCC                | CCC Certificate Number: 2012010204576578 |

## **Product standards**

Product standards that are referenced

| Organization | Design                | Standard              | Description   |
|--------------|-----------------------|-----------------------|---|
| <u>IEC</u>   | Designed according to | IEC 60320-1           | Appliance couplers for household and similar general purposes         |
| (UL)         | Designed according to | UL 60320-1            | Standard for Attachment Plugs and Receptacles                         |
| CSA<br>Group | Designed according to | CSA C22.2 no. 60320-1 | General Use Receptacles, Attachment Plugs, and Similar Wiring Devices |

## **Application standards**

Application standards where the product can be used

| Organization | Design                         | Standard     | Description  |
|--------------|--------------------------------|--------------|--|
| <u>IEC</u>   | Designed for applications acc. | IEC/UL 60950 | IEC 60950-1 includes the basic requirements for the safety of information technology equipment.  |
| <u>IEC</u>   | Designed for applications acc. | IEC 60335-1  | Safety of electrical appliances for household and similar purposes. Meets the requirements for appliances in unattended use. This includes the enhanced requirements of glow wire tests acc. to IEC 60695-2-11 or -12 & -13. |

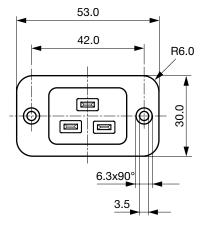
## Compliances

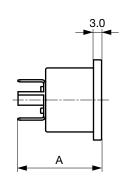
The product complies with following Guide Lines

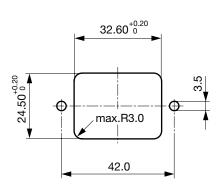
| The product compiles with following Guide Lines |                              |             |  |  |  |
|---|------------------------------|-------------|--|--|--|
| Identification                                  | Details                      | Initiator   | Description  |  |  |
| C€  | CE declaration of conformity | SCHURTER AG | The CE marking declares that the product complies with the applicable requirements laid down in the harmonisation of Community legislation on its affixing in accordance with EU Regulation 765/2008.                        |  |  |
| ROHS  | RoHS                         | SCHURTER AG | Directive RoHS 2011/65/EU, Amendment (EU) 2015/863   |  |  |
| <b>©</b>  | China RoHS                   | SCHURTER AG | The law SJ / T 11363-2006 (China RoHS) has been in force since 1 March 2007. It is similar to the EU directive RoHS.   |  |  |
| REACH   | REACH                        | SCHURTER AG | On 1 June 2007, Regulation (EC) No 1907/2006 on the Registration,<br>Evaluation, Authorization and Restriction of Chemicals 1 (abbreviated as<br>"REACH") entered into force.  |  |  |
| <b>V</b> -Lock                                  | Landing Page V-Lock          | SCHURTER AG | V-Lock system are based on a matching plug-dose combination. The connector is equipped with a notch intended for use with the latching cordset. The cord latching system prevents against accidental removal of the cordset. |  |  |
| 00  | White paper Glow wire test   | SCHURTER AG | Meets the requirements of IEC 60335-1 for appliances in unattended use. This includes the enhanced requirements of glow wire tests acc. to IEC 60695-2-11 or -12 &-13.   |  |  |

## Dimensions [mm]

4798







A = 32.0 mm; quick-connect terminals 6.3 x 0.8 mm A = 30.4 mm; quick-connect terminals 4.8 x 0.8 mm

A = 29.0 mm: solder terminals

## **All Variants**

| Panel mounting | Panel Thickness s [mm] | Terminal                             | IP Protection Class Front Side | Order Number |
|----------------|------------------------|--------------------------------------|--------------------------------|--------------|
| Screw          | -                      | Quick connect terminals 6.3 x 0.8 mm | IP40                           | 4798.9000    |
| Screw          | -                      | Solder terminals                     | IP40                           | 4798.9200    |

Most Popular.

Availability for all products can be searched real-time:https://www.schurter.com/en/Stock-Check/Stock-Check-SCHURTER

Packaging unit

100 Pcs

#### **Accessories**

## Description



Wire Harness Wire harness for SCHURTER products



Assorted Covers Rear Cover

0859.0047



Cord retaining kits Cord retaining strain relief

4700.0010 Countersunk, K

## **Mating Outlets/Connectors**

## Category / Description



## Connector Overview complete

| 4795, Mounting: Power Cord, Cable Connector: IEC C19                | 4795  |
|---|-------|
| 4790, Mounting: Power Cord, Screw Connector: IEC C19                | 4790  |
| 0104U, Mounting: Power Supply Cord, Screw clamps Connector: IEC C19 | 0104U |

Connector further types to 4798

## **Mating Outlets/Connectors shuttered**



Power Cord Overview complete

VAC19KS, Overview, V-Lock cord retaining, diverse Connector IEC C19, diverse, black

VAC19KS

Power Cord further types to 4798

# **Mouser Electronics**

**Authorized Distributor** 

Click to View Pricing, Inventory, Delivery & Lifecycle Information:

## Schurter:

4798.9000 4798.9200 4798.91 4798.9100 4798.9000.21