Shock-Safe Fuseholder, 5 x 20 mm, Fingergrip



250 VAC \cdot 2.5 W/6.3 A (VDE) \cdot 500 VAC/DC \cdot 10 A (UL/CSA)

See below: Approvals and Compliances

Weblinks

Description

- Screw type fuse carrier

Technical Data

lecinical Data	
Shock-Safe Category	PC1
Fuse-Link	5 x 20 mm
Mounting	Panel mount, Front Side
Attachment	Fixing Nut
Terminal	Solder / Quick-Connect 2.8 x 0.5 mm
Rated Voltage	250 VAC (VDE), 500 VAC/DC (UL/CSA)
Rated current	6.3 A (VDE), 10 A (UL/CSA)
Rated Power Acceptance IEC	2.5W / 6.3A @ Ta 23°C
	Admissible power acceptance at higher
	ambient temperature see derating cur-
	ves
Degree of Protection	IP42
Protection Class	Suitable for appliances with protection
	class I acc. to IEC 61140
Admissible Ambient Air Temp.	-25 °C to 85 °C
Climatic Category	25/085/21 acc. to IEC 60068-1
Material: Socket	Thermoset, black, UL 94V-0
Material: Cap	Thermoplastic
Material: Terminals	Copper alloy, tin-plated
Unit Weight	6.1 g / 4.6 g
Storage Conditions	0 °C to 60 °C, max. 70% r.h.
Product Marking	Type, Rated Voltage, Rated current,
	Certification marks

Iron
Soldering Profile
350 °C / 3 sec acc. to IEC 60068-2-20,
Test Ta, method 2
350°C / 10sec acc. to IEC 60068-2-20,
Test Tb, method 2
≤ 10 mΩ at 100 mA
> 1 kV between life parts
(50Hz: 1 min)
> 4 kV between life parts
\geq 20 M Ω between life parts
(1000 VDC: 1 min)
II acc. to IEC 60664-1
2 acc. to IEC 60664-1
max 1.2Nm
max 3mm

pdf data sheet, html datasheet, General Product Information, Distributor-Stock-Check, Accessories, Detailed request for product, Microsite

Approvals and Compliances

Detailed information on product approvals, code requirements, usage instructions and detailed test conditions can be looked up in Details about Approvals

SCHURTER products are designed for use in industrial environments. They have approvals from independent testing bodies according to national and international standards. Products with specific characteristics and requirements such as required in the automotive sector according to IATF 16949, medical technology according to ISO 13485 or in the aerospace industry can be offered exclusively with customer-specific, individual agreements by SCHURTER.

Approvals

The approval mark is used by the testing authorities to certify compliance with the safety requirements placed on electronic products. Approval Reference Type: FEP

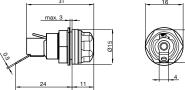
Approval Logo	Certificates	Certification Body	Description
<u>NE</u>	VDE Approvals	VDE	VDE Certificate Number: 40043890
c FL [°] us	UL Approvals	UL	UL File Number: E39328

Organization	Design	Standard	Description	
IEC	Designed according to	IEC 60127-6	Miniature fuses. Part 6. Fuse-holders for miniature fuse-links	
۹L	Designed according to	UL 4248-1	Fuseholder general requirements	
CSA Group	Designed according to	CSA C22.2 no. 4248.1	Fuseholder general requirements	
Application sta	ndards			
Application standa	ards where the product can be used			
Organization	Design	Standard	Description	
IEC	Designed for applications acc.	IEC/UL 62368-1	IEC 62368-1 includes the basic requirements for safety of audio, video, information technology and office equipment.	
IEC,	Designed for applications acc.	IEC 60335-1	Safety of electrical appliances for household and similar purposes. Meets the requirements for appliances in unattended use. This includes the enhanced requirements of glow wire tests acc. to IEC 60695-2-11 or -12 & -13.	
	blies with following Guide Lines			
Identification	Details	Initiator	Description	
CE	CE declaration of conformity	SCHURTER AG	The CE marking declares that the product complies with the applicable requirements laid down in the harmonisation of Community legislation on its affixing in accordance with EU Regulation 765/2008.	
RoHS	RoHS	SCHURTER AG	Directive RoHS 2011/65/EU, Amendment (EU) 2015/863	
0	China RoHS	SCHURTER AG	The law SJ / T 11363-2006 (China RoHS) has been in force since 1 Marc 2007. It is similar to the EU directive RoHS.	
REACH	REACH	SCHURTER AG	On 1 June 2007, Regulation (EC) No 1907/2006 on the Registration, Evaluation, Authorization and Restriction of Chemicals 1 (abbreviated as "REACH") entered into force.	
00	White Paper Glow wire test	SCHURTER AG	Meets the requirements of IEC 60335-1 for appliances in unattended use. This includes the enhanced requirements of glow wire tests acc. to IEC 60695-2-11 or -12 &-13.	

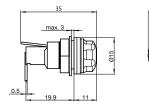
Dimension [mm]

FEP 0031.1001

-35 mm

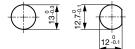




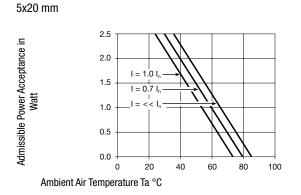




FEP 0031.1071



Derating Curves



All Variants

Holder	Сар	Terminal	Position End-Terminal	Degree of Pro- tection	Order Number
•	Fingergrip	Solder 4.0 x 0.5 mm	30° to Fuse Axis	IP42	0031.1001
٠	Fingergrip	Quick-Connect 2.8 x 0.5 mm	90° to Fuse Axis	IP42	0031.1071

Availability for all products can be searched real-time:https://www.schurter.com/en/Stock-Check/Stock-Check-SCHURTER

Packaging Unit

Bulk (100 pcs.)

Accessories

Description



Nut for fuse holder Mounting accessories for fuse holder

17.03.2021