

### Current Sense / Low Frequency Transformers

## C S E 1 8 6 L

#### **Description:**

Triad's low frequency current sense transformers are designed to monitor current from 0.1 to 10 ampere at frequencies from 50 Hz to 400 Hz

Electrical Specifications at 25° C: Turns ratio: Primary to sense 1: 166 Suggested burden resistor:  $60\Omega$ 

Typical output: See response curve below

Primary DCR:  $2.0 \text{ m}\Omega$  maximum Sense DCR:  $23 \Omega$  maximum

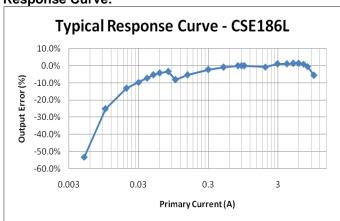
Operating Temperature: -30°C to 95°C Storage Temperature: -50°C to 125°C Maximum input: 10Arms, 0-240VAC circuit

Maximum output voltage: 4.0Vrms. Burden resistor value must be selected

to not exceed this voltage.

Energy Time (E.T.): 30000V µS Max

#### **Response Curve:**



#### **Construction:**


These transformers are provided with Recognized Component electrical insulation system (OBJY2), Class 130 (B), designated "B3". Products are designed, built and 100% tested for a hi-pot of 2500V, winding to winding and 1250V, winding to core.

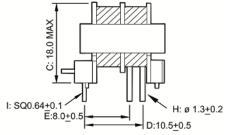
#### **Agency Files:**

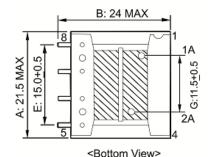
UL file E50476 – Electrical Insulation Systems, Class "B3", 130C UL file E205349 – Component, Instrument Transformer (XODW2)

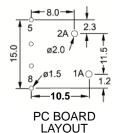
**RoHS Compliance:** As of manufacturing date February 2016, all standard products meet the requirements of 2015/863/EU, known as the RoHS 3 initiative.

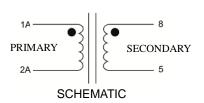
\*Upon printing, this document is considered "uncontrolled". Please contact Triad Magnetics website for the most current version. For soldering and washing information please see http://www.triadmagnetics.com/faq.html











# **Mouser Electronics**

**Authorized Distributor** 

Click to View Pricing, Inventory, Delivery & Lifecycle Information:

Triad Magnetics: