BUSSMANN SERIES

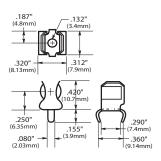
1AXXXX

PCB Fuse-clips for ATC/ATM Blade, 5 mm, 1/4" & 13/32" diameter fuses

For 1/4" diameter fuses

End stops

1A1119 Family Angled-In leads Dimensions - in (mm)

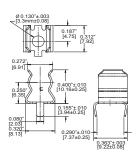


RoHS

Catalog	Clip	
number ^{1,3}	material ²	Finish
1A1119-04-F	R Cu clad steel	Bright tin
1A1119-05	Cu clad steel	Silver
1A1119-10-F	R Cartridge brass	Bright tin

Without end stops

1A1120 Family Angled-in leads Dimensions - in (mm)

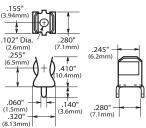




RoHS

Catalog	Clip	
number ^{1,3}	material ²	Finish
1A1120-05	Cu clad steel	Silver
1A1120-06-R	Cu clad steel	Bright tin
1A1120-09-F	R Cartridge brass	Bright tin

1A1907 Family Straight leads Dimensions - in (mm)

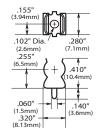




Catalog	Clip	
number ^{1,3}	material ²	Finish
1A1907-02-R	Cartridge brass	Bright dipped
1A1907-03-R	Cu clad steel	Bright tin
1A1907-05	Cu clad steel	Silver
1A1907-06-R	Cartridge brass	Bright tin

UL recognized file number: E14853

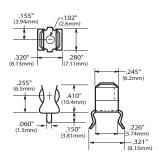
1A3398 Straight leads Dimensions - in (mm)





	Catalog number ^{1,3}	Clip material ²	Finish
	1A3398-07-R	Cartridge brass	Bright tin
280"			

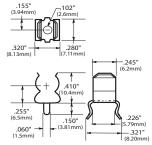
1A4534 Family Angled out leads Dimensions - in (mm)



	RoHS
OI.	

Catalog	Clip	
number ^{1,3}	material ²	Finish
1A4534-01-F	Cu clad steel	Bright tin
1A4534-06-	R Cartridge brass	Bright tin

1A4533 Family Angled out leads Dimensions - in (mm)



RoHS	

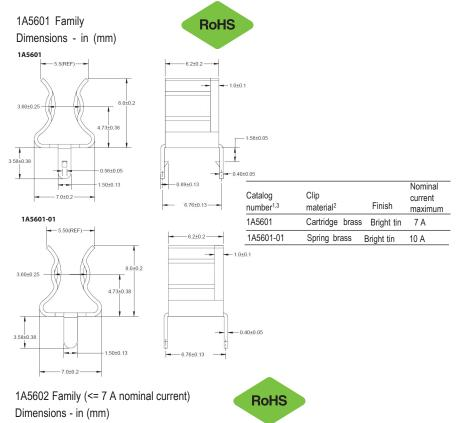
Catalog	Clip	
number ^{1,3}	material ²	Finish
1A4533-01-R	Cu clad steel	Bright tin
1A4533-06-R	Cartridge brass	Bright tin

Notes:

- 1. All part numbers shown are RoHS
- 2. Add -BK prefix to part number for bulk packaging



For 5 mm diameter fuses



Catalog

number^{1,3}

1A5602

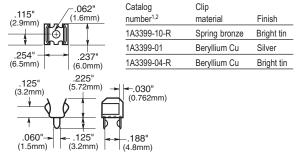
.140" (3.56mm) Clip

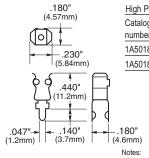
material2

Cartridge brass

1A3399 and 1A5018 Family With straight leads Dimensions - in (mm)







 High Profile

 Catalog number¹²
 Clip material
 Finish

 1A5018-10-R
 Spring bronze
 Bright tin

 1A5018-07
 Spring bronze
 Silver

All part numbers shown are RoHS compliant

2. Add -BK prefix to part number for bulk

For 13/32" diameter fuses

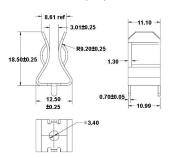
.500" (12.70mi

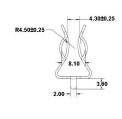
.216" -(5.48mm)

1A3400 Family
With end stops & straight leads
Dimensions - in (mm)

.093" .36mm)

> LEGS TO FIT IN .052" (1.3mm) DIA. HOLES ON CENTER

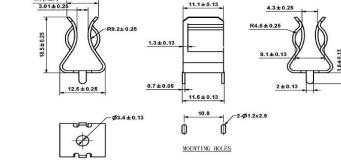






Finish

Bright tin



1A3400-12

BK-1A3400-09

Specifications: Catalog Clip

Catalog Clip
number^{1,2} material Finish
BK-1A3400-09-R Cartridge brass Bright tin
1A3400-12-R Cartridge brass Bright tin

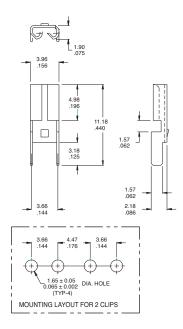
UL recognized file number: E14853

Notes:

- All part numbers shown are RoHS compliant
- 2. Add -BK prefix to part number for bulk packaging

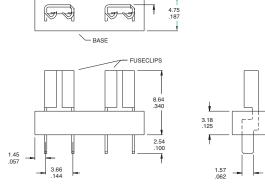
PCB Fuse-clips for ATC/ATM Blade, 5 mm, 1/4" & 13/32" diameter fuses

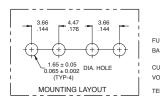
ATM Fuses 1A5778 Family Dimensions - mm (in)



MATERIAL: BRASS, NICKEL PLATED, .30 THICK

1A5779 Family





SPECIFICATIONS

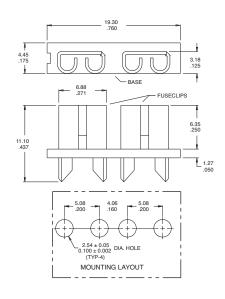
FUSECLIPS	BRASS, NICKEL PLATED
BASE MATERIAL	GLASS FILLED NYLON, UL RATED 94V-0
CURRENT RATING	15 AMPS
VOLTAGE RATING	500V AC
TEMPERATURE RATING	-50°C TO 145°C -58°F TO 292°F

ATC Fuses (0 to 20 Amps) 1A5600 Family Dimensions - in (mm)



	talog Clip mber mate	rial Finish
.295" (7.49mm)	5600 Cartr brass	
330" (8.38mm) (1.35mm)		
.150" (200" (5.08mm)		
.100		

1A5780 Family Dimensions - mm (in)

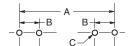


SPECIFICATIONS

0. 2011 1071110110		
FUSECLIPS	BRASS, NICKEL PLATED	
BASE MATERIAL	GLASS FILLED NYLON, UL RATED 94V-0	
CURRENT RATING	15 AMPS	
VOLTAGE RATING	500V AC	
TEMPERATURE RATING	-50°C TO 145°C -58°F 292°F	

Fuse clip catalog numbers

Recommended pad layout dimensions - in (mm)



Dimensions

				Α			ATC	ATM			
Catalog	7/8"	1"	11/4"	13/8"	11/2"				В	С	Board
number	(22.2mm)	(25.4mm)	(31.8mm)	(34.93mm)	(38.10mm)	20mm	_	_	Tabs	(4 holes)	thickness
1A5778-	_	_			_	_	_	0.464" (11.79)	0.144" (3.66)	0.065"±0.002" (1.65±0.05)	0.062" (1.57)
1A5779-	_	_			_	_	_	0.464" (11.79)	0.144" (3.66)	0.065"±.002" (1.65±.05)	0.062" (1.57)
1A5780-	_	_			_	_	0.560 (14.22)	_	0.200" (5.08)	0.100"±0.002" (2.54±0.05)	0.062" (1.57)
1A3398-	1.00"	1.125"	1.375"	_	_	_	_	_	0.295"-0.305"	0.067"070"	0.093"
1A1907-	(25.40)	(28.58)	(34.920)						(7.49-7.75)	(1.70-1.78)	(2.36)
1A1119-	1.00" (25.40)	1.125" (28.58)	1.375" (34.92)	-	_	_	_	_	0.295"-0.305" (7.49-7.75)	0.093"±0.002" (2.36±0.05)	0.062" to 0.125" (1.57to3.18)
1A1120-	1.00" (25.40)	1.125" (28.58)	1.375" (34.920)	-	-	_	_	_	0.295"-0.305" (7.49-7.75)	0.093"±0.002" (2.36±0.05)	0.062" to 0.125" (1.57 to 3.18)
1A3399-	_	_			_	0.875" (22.23)	_	_	0.200" (5.08)	0.067"070" (1.70-1.78)	093" (2.36)
1A3400-	_	_		1.50" (38.10)	1.625"— (41.28)		_	_	0.405" (10.29)	0.091"095" (2.31-2.41)	0.125" (3.18)
1A4533-	1.00" (25.40)	1.125" (28.58)	1.375" (34.920)	_	_	_	_	_	0.300" (7.62)	0.067"070" (1.70-1.78)	0.062" (1.57)
1A4534-	1.00" (25.40)	1.125" (28.58)	1.375" (34.920)	_	_	_	_	_	0.300" (7.62)	0.067"070" (1.70-1.78)	0.062" (1.57)
1A5018-	_	_			_	0.820"±0.015" (20.80±0.38)	_	_	0.180" (4.6)	0.053"002" (1.35-0.05)	0.093" (2.36)
1A5600-	_	_			_	_	_	_	0.200" (5.08)	0.062"±0.003" (1.57±0.077)	0.125"max. (3.18)
1A5601-	_	-			_	0.820"±0.015" (20.80±0.38)	_	_	0.266" (6.76)	0.067"±0.003" (1.70±0.074)	0.062" (1.57)
1A5602-	_	_			_	_	_	_	0.220" (5.588)		0.125"max. (3.175)

Life Support Policy: Eaton does not authorize the use of any of its products for use in life support devices or systems without the express written approval of an officer of the Company. Life support systems are devices which support or sustain life, and whose failure to perform, when properly used in accordance with instructions for use provided in the labeling, can be reasonably expected to result in significant injury to the user.

It is the responsibility of the end user to verify suitability of the fuse clip in the end application. Application testing is strongly recommended.

Eaton reserves the right, without notice, to change design or construction of any products and to discontinue or limit distribution of any products. Eaton also reserves the right to change or update, without notice, any technical information contained in this bulletin.

Eaton

Electronics Division

1000 Eaton Boulevard Cleveland, OH 44122 United States Eaton.com/electronics

© 2021 Eaton All Rights Reserved Printed in USA Publication No. 2131 PCN-21016 August 2021

Eaton is a registered trademark.

All other trademarks are property of their respective owners.

Follow us on social media to get the latest product and support information.













Mouser Electronics

Authorized Distributor

Click to View Pricing, Inventory, Delivery & Lifecycle Information:

Eaton:

BK/1A4534-06 BK/1A5601 BK/1A5600 BK/1A5602 BK/1A1119-02 BK/1A1119-03 BK/1A1119-05 BK/1A1119-01 BK/1A1119-09 BK/1A1119-10 BK/1A5018-07 BK/1A5018-10 BK/1A1120-05 BK/1A1120-09 BK/1A1120-06 BK/1A1120-02 BK/1A4533-06 BK/1A4533-01 BK/1A3398-07 BK/1A4534-06-R BK/1A4534-01-R BK/1A4533-06-R BK/1A4533-01-R BK/1A5018-10-R BK/1A3399-12-R BK/1A3399-10-R BK/1A3399-04-R BK/1A3398-07-R BK/1A1907-06-R BK/1A1907-02-R BK/1A1907-03-R BK/1A1120-09-R BK/1A1120-06-R BK/1A1119-09-R BK/1A1119-03-R BK/1A1120-10-R BK/1A5600-01 BK/1A3400-09 BK/1A3400-10 BK/1A3400-11 BK/1A3399-12 IA1119-04-R IA1120-09-R BK-1A5601-01 IA1907-03-R BK/1A5778 BK/1A5779 BK/1A5780 BK/1A5601-01 BK/1A3400-12-R