

Features

- · Ultra Low Capacitance
- Ultra Low Operating Voltage
- · Low Clamping Voltage
- · Halogen Free Available Upon Request By Adding Suffix "-HF"
- · Epoxy Meets UL 94 V-0 Flammability Rating
- · Moisture Sensitivity Level 1
- Lead Free Finish/RoHS Compliant ("P" Suffix Designates RoHS Compliant. See Ordering Information)

Maximum Ratings

- Operating Junction Temperature Range: -55°C to +125°C
- Storage Temperature Range: -55°C to +150°C

MCC Part Number	Device Marking
ESDSLC3V3LB	3L

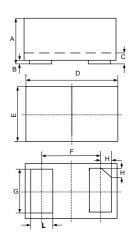
IEC61000-4-2(ESD)	Air Contact	±20KV ±25KV
IEC61000-4-4 (EFT) @5/50ns		40A
IEC61000-4-5(Surge) @8/20us	I _{PP}	5A
Peak pulse power(tp=8/20us)	P _{PP}	100W

Internal Structure



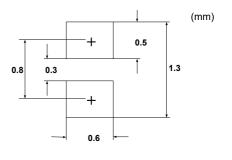
ESD Protection Device

DFN1006-2



DIMENSIONS					
DIM INCHES		MM		NOTE	
DIIVI	MIN	MAX	MIN	MAX	NOTE
Α	0.018	0.022	0.45	0.55	
В	0.000	0.002	0.00	0.05	
С	0.005	0.007	0.12	0.18	
D	0.037	0.041	0.95	1.05	
Е	0.022	0.026	0.55	0.65	
F	0.0)26	0.6	650	TYP.
G	0.018	0.022	0.45	0.55	
Н	0.003	0.007	0.07	0.17	
Ĺ	0.008	0.012	0.20	0.30	

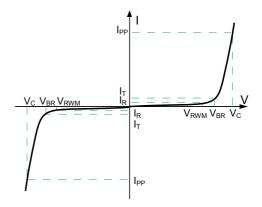
SUGGESTED SOLDER PAD LAYOUT





ELECTRICAL CHARACTERISTICS (T_A = 25°C unless otherwise noted)

Symbol	Parameter		
I _{PP}	Maximum Reverse Peak Pulse Current		
V _C	Clamping Voltage @ I _{PP}		
V _{RWM}	Working Peak Reverse Voltage		
I _R	Maximum Reverse Leakage Current @ V _{RWM}		
V_{BR}	Breakdown Voltage @ I _T		
I _T	Test Current		
С	Capacitance @V _R =0 and f =1MHz		

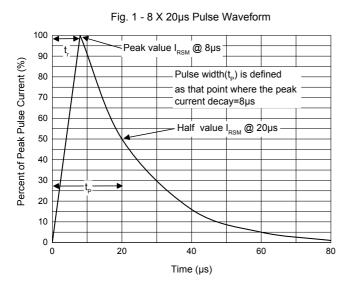


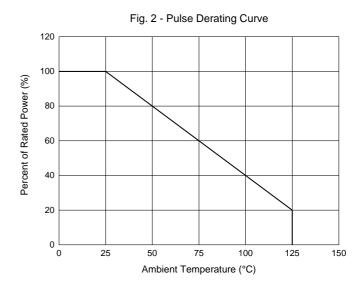
Electrical Characteristics per line @ 25°C (Unless Otherwise Specified)

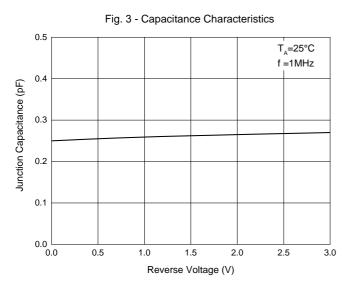
Parameter	Symbol	Conditions	Min.	Тур.	Max.	Units
Reverse Working Voltage	V_{RWM}				3.3	V
Reverse Breakdown Voltage	V_{BR}	I _T =1mA	5			V
Reverse Leakage Current	I _R	V _{RWM} =3.3V			0.05	μA
Clamping Voltage	V _C	I _{PP} =1A, t _P =8/20μs			10	V
Clamping Voltage	V _C	I _{PP} =5A, t _P =8/20μs			20	V
Junction Capacitance	CJ	$V_R = 0V, f = 1MHz$		0.25	0.3	pF

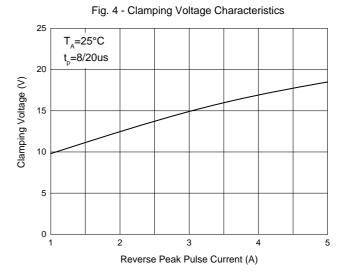


Curve Characteristics











Ordering Information

Device	Packing
Part Number-TP	Tape&Reel: 10Kpcs/Reel

Note: Adding "-HF" suffix for halogen free, eg. Part Number-TP-HF

IMPORTANT NOTICE

Micro Commercial Components Corp. reserves the right to make changes without further notice to any product herein to make corrections, modifications, enhancements, improvements, or other changes. **Micro Commercial Components Corp**. does not assume any liability arising out of the application or use of any product described herein; neither does it convey any license under its patent rights, nor the rights of others. The user of products in such applications shall assume all risks of such use and will agree to hold **Micro Commercial Components Corp**, and all the companies whose products are represented on our website, harmless against all damages.

LIFE SUPPORT

MCC's products are not authorized for use as critical components in life support devices or systems without the express written approval of Micro Commercial Components Corporation.

CUSTOMER AWARENESS

Counterfeiting of semiconductor parts is a growing problem in the industry. Micro Commercial Components (MCC) is taking strong measures to protect ourselves and our customers from the proliferation of counterfeit parts. MCC strongly encourages customers to purchase MCC parts either directly from MCC or from Authorized MCC Distributors who are listed by country on our web page cited below. Products customers buy either from MCC directly or from Authorized MCC Distributors are genuine parts, have full traceability, meet MCC's quality standards for handling and storage. MCC will not provide any warranty coverage or other assistance for parts bought from Unauthorized Sources. MCC is committed to combat this global problem and encourage our customers to do their part in stopping this practice by buying direct or from authorized distributors.

Rev.3-1-01012019 4/4 MCCSEMI.COM

Mouser Electronics

Authorized Distributor

Click to View Pricing, Inventory, Delivery & Lifecycle Information:

Micro Commercial Components (MCC): ESDSLC3V3LB-TP