

# FZ3 Card - Deep Learning Accelerator Card

- ➤ Xilinx Zyng UltraScale+ ZU3EG MPSoC based on 1.2 GHz Quad Arm Cortex-A53 and 600MHz Dual Cortex-R5 Cores
- ➤ 4GB DDR4 SDRAM (64-bit, 2400MHz)
- > 8GB eMMC Flash, 32MB QSPI Flash, 32KB EEPROM
- USB 2.0, USB 3.0, Gigabit Ethernet, TF, DisplayPort (DP), PCIe, MIPI-CSI, BT1120, USB-UART, JTAG...
- Computing Power up to 1.2TOPS, MobileNet up to 100FPS
- Ready-to-Run PetaLinux 2020.1
- Supports Xilinx Vitis Software Development Platform
- Supports Baidu's PaddlePaddle Deep Learning AI Framework



Figure 1-1 FZ3 Card

The FZ3 Card is a powerful deep learning accelerator card based on Xilinx Zynq UltraScale+ ZU3EG MPSoC which features a 1.2 GHz quad-core ARM Cortex-A53 64-bit application processor, a 600MHz dual-core real-time ARM Cortex-R5 processor, a Mali400 embedded GPU and rich FPGA fabric. Besides, it integrates 4GB DDR4, 8GB eMMC, 32MB QSPI Flash and 32KB EEPROM as well as many peripherals including USB 2.0, USB 3.0, Gigabit Ethernet, TF, DisplayPort (DP), PCIe interface, MIPI-CSI, BT1120 camera, USB-UART, JTAG, IO expansion interfaces, etc. The rich resources enable users to integrate intelligent hardware easily.

The FZ3 Card is able to run PetaLinux 2020.1 and provided complete BSP. It can support Xilinx Vitis Software development platform. It can also support PaddlePaddle deep learning AI framework which is fully compatible to use Baidu Brain's AI development tools like EasyDL, AI Studio and EasyEdge to enable developers and engineers to quickly leverage Baidu-proven technology or deploy self-defined models, enabling faster deployment. Typical applications are AI camera, AI computing device, robotics, intelligent car, intelligent electronic scale, patrol UAV and other embedded intelligent applications.

MYIR provides **FZ3 Kit** which contains the **FZ3 Card** with installed radiator and some necessary accessories including one power adaptor, one 16GB TF card, one mini USB cable and one mini DP to HDMI cable. It helps users start their development rapidly when getting the kit out-of-box right away.



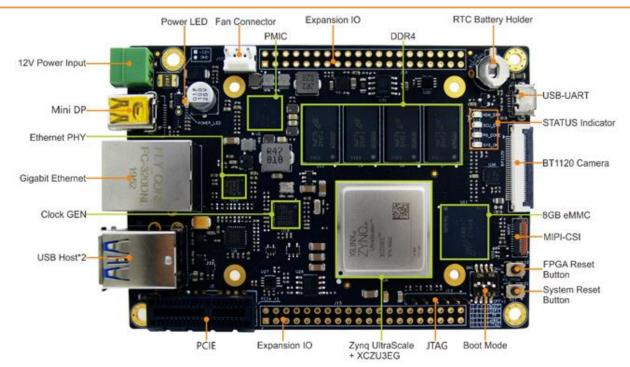


Figure 1-2 FZ3 Card Top View




Figure 1-3 FZ3 Card Bottom View



Figure 1-4 FZ3 Kit

# **Hardware Specification**

Zynq® UltraScale+™ MPSoC devices provide 64-bit processor scalability while combining real-time control with soft and hard engines for graphics, video, waveform, and packet processing. Built on a common real-time processor and programmable logic equipped platform, three distinct variants include dual application processor (CG) devices, quad application processor and GPU (EG) devices, and video codec (EV) devices.

	CG Devices	EG Devices	EV Devices
Application Processor	Dual-core ARM® Cortex™-A53 MPCore™ up to 1.3GHz	Quad-core ARM Cortex-A53 MPCore up to 1.5GHz	Quad-core ARM Cortex-A53 MPCore up to 1.5GHz
Real-Time Processor	Dual-core ARM Cortex-R5 MPCore up to <b>533MHz</b>	Dual-core ARM Cortex-R5 MPCore up to <b>600MHz</b>	Dual-core ARM Cortex-R5 MPCore up to <b>600MHz</b>
Graphics Processor		Mali™-400 MP2	Mali™-400 MP2
Video Codec			H.264 / H.265
Programmable Logic	103K–600K System Logic Cells	103K–1143K System Logic Cells	192K–504K System Logic Cells
Applications	Sensor Processing & Fusion     Motor Control     Low-cost Ultrasound     Traffic Engineering	<ul> <li>Flight Navigation</li> <li>Missile &amp; Munitions</li> <li>Military Construction</li> <li>Secure Solutions</li> <li>Networking</li> <li>Cloud Computing Security</li> <li>Data Center</li> <li>Machine Vision</li> <li>Medical Endoscopy</li> </ul>	Situational Awareness     Surveillance/Reconnaissance     Smart Vision     Image Manipulation     Graphic Overlay     Human Machine Interface     Automotive ADAS     Video Processing     Interactive Display

Figure 1-5 Zynq UltraScale+ MPSoCs

The Zynq UltraScale+ family provides footprint compatibility to enable users to migrate designs from one device to another. Any two packages with the same footprint identifier code (last letter and number sequence) are footprint compatible. MYIR is using the **XCZU3EG-1SFVC784I** MPSoC for FZ3 CARD by default, the C784 package covers the widest footprint compatibilities that enable users to select devices among CG, EG and EV.




Figure 1-6 Zynq® UltraScale+™ MPSoC Device Migration Table



The main features for the XCZU2CG, XCZU3CG, XCZU3EG, XCZU4EV and XCZU5EV MPSoC devices are summarized as below.

Device	XCZU2CG	XCZU3CG	XCZU3EG	XCZU4EV	XCZU5EV	
Logic cells (k)	103	154	154	192	256	
CLB Flip-Flops (K)	94	141	141	176	234	
CLB LUTs (K)	47	71	71	88	117	
Block RAM (Mb)	5.3	7.6	7.6	4.5	5.1	
UltraRAM (Mb)	-	-	-	13.5	18.0	
DSP Slices	240	360	360	728	1,248	
GTX transceivers	PS-GTR4x (6Gb/s)	PS-GTR4x (6Gb/s)	PS-GTR4x (6Gb/s)	PS-GTR4x (6Gb/s), GTH4x (16.3Gb/s)	PS-GTR4x (6Gb/s), GTH4x (16.3Gb/s)	
Processor Units	Processor Units					
Application Processor Unit	Dual-core ARM® Cortex™-A53 MPCore™ up to 1.3GHz		Quad-core ARM® Cortex™-A53 MPCore™ up to 1.5GHz			
Memory w/ECC	L1 Cache 32KB I / D per core, L2 Cache 1MB, on-chip Memory 256KB					
Real-Time Processor Unit	Dual-core ARM Cortex-R5 MPCore™ up to 600MHz					
Memory w/ECC	L1 Cache 32KB I / D per core, Tightly Coupled Memory 128KB per core					
Graphics Processing Unit	- Mali™-400 MP2 up to 667MHz			667MHz		
Video Codec	-			H.264 / H.265		
Memory L2 Cache	64KB					
External Memory, Connectivity, Integrated Block Functionality						
Dynamic Memory Interface	x32/x64: DDR4, LPDDR4, DDR3, DDR3L, LPDDR3 with ECC					
Static Memory Interfaces	NAND, 2x Quad-SPI					
High-Speed Connectivity	PCIe® Gen2 x4, 2x USB3.0, SATA 3.1, DisplayPort, 4x Tri-mode Gigabit Ethernet					
General Connectivity	2 x USB 2.0, 2 x SD/SDIO, 2 x UART, 2 x CAN 2.0B, 2 x I2C, 2 x SPI, 4 x 32b GPIO					
Power Management	Full / Low / PL / Battery Power Domains					
Security	RSA, AES, and SHA					
AMS - System Monitor	10-bit, 1MSPS – Temperature and Voltage Monitor					

Table 1-1 MPSoC device selection guide



The FZ3 Deep Learning Accelerator Card takes full advantages of the Xilinx Zynq UltraScale+ ZU3EG MPSoC. The main features are listed in below table.

Item	Features	
	Xilinx Zynq UltraScale+ XCZU3EG-1SFVC784I (ZU3EG, 784 Pin Package) MPSoC	
	- 1.2 GHz 64 bit Quad-core ARM® Cortex™-A53	
SoC	- 600MHz Dual-core ARM® Cortex™-R5 processor	
	- ARM Mali™-400MP Graphics Processor	
	- 16nm FinFET+ FPGA fabric	
Memory	4GB DDR4 SDRAM (64bit, 2400MHz)	
	8GB eMMC	
Charac	32MB QSPI Flash	
Storage	32KB EEPROM	
	TF card interface	
	1 x PCIe 2.1 interface (1-lane)	
C	1 x 10/100/1000Mbps Ethernet	
Communications	1 x USB 3.0 Host, 1 x USB 2.0 Host	
	1 x USB-UART debug interface	
Display	1 x Mini DisplayPort (DP), 4K/30fps, 2-lane	
Camera	1 x MIPI-CSI, FPC_25PIN 4-lane	
	1 x BT1120, FPC_32PIN 16-bit	
11 1/0	Brought out via two 2.54mm pitch 2x20-pin IO Expansion Interfaces	
User I/O	2 x USB2.0 Host, 1 x CAN, 1 x RS485, 4 x PS_MIO, PL_IO (12 pairs x HD_IO, 8 pairs x HP_IO)	
Dimensions	100mm x 70mm (12-layer PCB design)	
Power supply	DC 12V/2A	
Working Temp.	-45~85 Celsius	
	1 x 2.54mm pitch 6-pin JTAG interface	
Others	2 x Buttons (1x FPGA Reset, 1 x System Reset)	
	5 x LEDs (1 x Power LED, Status_LED: 2 x RED, 2 x Green)	
Software	Supports PetaLinux, Provided with PaddlePaddle deep learning AI framework	
	Evaluation and Prototyping for XCZU3EG Zynq UltraScale+ MPSoC	
	AI Camera	
	AI Computing Box	
Target Applications	AI Robot	
	Smart car	
	Intelligent electronic scale	
	Patrol UAV	

Table 1-2 Features of FZ3 Card



# **Software Features**

The **FZ3 Card** is able to run **PetaLinux 2020.1** and provided with complete BSP. The features are as following:

Item	Features	Description	Source code provided
Tool chains	gcc8.3.0	gcc version 8.3.0	
1001 Chains	gcc 9.2.0	aarch64-none-elf-gcc version 9.2.0	
Bootloader	boot.bin	First boot program including FSBL and u-boot2020.01	Yes
Linux Kernel	Linux 5.4.0	Customized kernel for FZ3 Card	Yes
	USB2.0/3.0 Host	USB2.0/3.0 Host driver	Yes
	Ethernet	Gigabit Ethernet driver	Yes
	MMC/SD/TF	MMC/SD/TF card driver	Yes
	Qspi flash	Qspi flash driver	Yes
	CAN	CAN driver	Yes
	DP	DP driver	Yes
	I2C	I2C driver	Yes
	UART	UART driver	Yes
	Watchdog	Watchdog driver	Yes
	GPIO	GPIO driver	Yes
	LED	LED driver	Yes
	Button	Button driver	Yes
	MIPI	MIPI camera driver	Yes
	LED	LED example	Yes
	CAN	CAN example	Yes
Application	Net	Socket example	Yes
	QT-Camera	MIPI Camera example	Yes
File system	Ramdisk	Ramdisk system image	
	Rootfs	Buildroot making including Qt	Yes
		Supports Xilinx Petalinux2020.1 development tool.	
Petalinux	Petalinux2020.1	MYIR provides complete BSP for the FZ3 card.	
		Supports Xilinx Vitis Software Development Platform	

Table 1-3 Features of Linux BSP of FZ3 Card



The <u>FZ3 Card</u> supports <u>PaddlePaddle</u> deep learning AI framework which is fully compatible to use Baidu Brain's AI development tools like EasyDL, AI Studio and EasyEdge to enable developers and engineers to quickly leverage Baidu-proven technology or deploy self-defined models, enabling faster deployment.



Figure 1-7 Baidu Brain's AI Development Tools

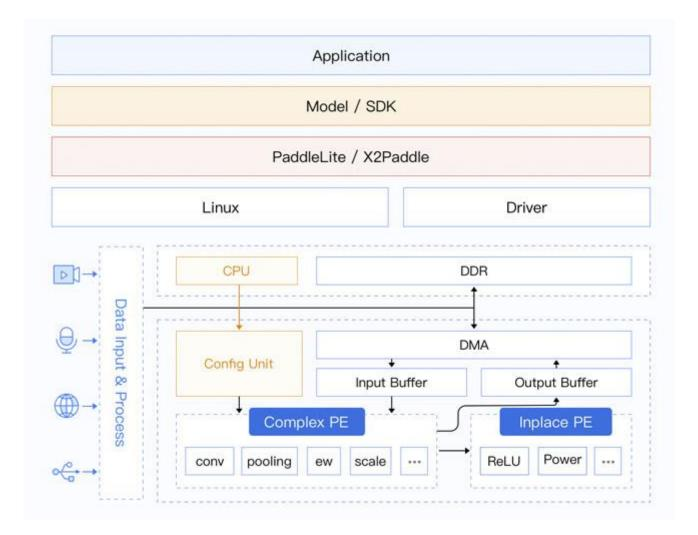


Figure 1-8 Software Architecture of FZ3 Card

#### **Dimension Chart**

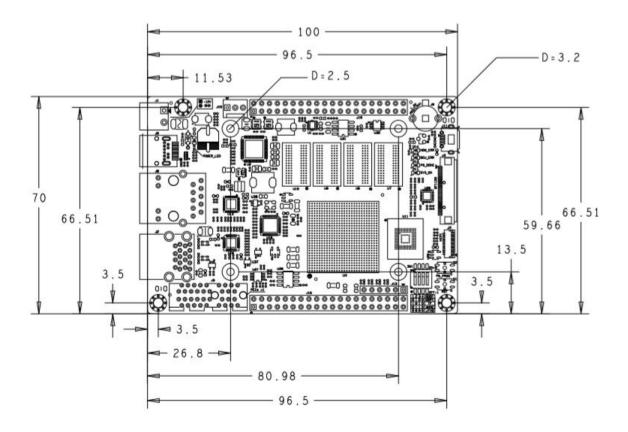


Figure 1-9 Dimension Chart of FZ3 Card

# **Order Information**

Item		Packing List
FZ3 Card (Part No.: MYS-ZU3EG-8E4D-EDGE)	<b>A</b>	FZ3 Deep Learning Accelerator Card (without any accessories, only production recommended)
	>	One FZ3 Card (Installed with active heatsink)
	>	One 12V/2A Power Adapter
FZ3 Kit	>	One Mini USB Cable
(Part No.: MYS-ZU3EG-8E4D-EDGE-K2)	>	One 16GB TF Card
	>	One Mini DP to HDMI Cable

Note: Please contact MYIR to get development resources (including documentations and software BSP) download link after placing your order.



#### **MYIR Tech Limited**

Room 04, 6th Floor, Building No.2, Fada Road, Yunli Smart Park, Bantian,

Longgang District, Shenzhen, Guangdong, China 518129

E-mail: sales@myirtech.com Phone: +86-755-22984836 Fax: +86-755-25532724

Website: http://www.myirtech.com

# **Mouser Electronics**

**Authorized Distributor** 

Click to View Pricing, Inventory, Delivery & Lifecycle Information:

MYIR Tech:

MYS-ZU3EG-8E4D-EDGE-K2