

MLF2012C180KT000 RoHS Reach Halogen Free Pb Free

Applications	Commercial Grade
Feature	No Directivity Multilayer Multilayer Shield Magnetic Shield Ferrite Core
Series Type	MLF
Status	Production
Brand	TDK



Size		
Length(L)	2.00mm ±0.20mm	
Width(W)	1.25mm ±0.20mm	
Thickness Height	1.25mm ±0.20mm	
Recommended Land Pattern (A)	0.80mm Nom.	
Recommended Land Pattern (B)	1.00mm Nom.	
Recommended Land Pattern (C)	1.20mm Nom.	

Electrical Characteristics		
Inductance	18μH ±10% at 1MHz	
Rated Current (L Change) [Typ.]		
Rated Current (L Change) [Max.]	5mA	
Rated Current (Temperature Rise) [Typ.]		
Rated Current (Temperature Rise) [Max.]		
DC Resistance [Typ.]	380mΩ	
DC Resistance [Max.]	800mΩ	
Self Resonant Frequency [Min.]	20MHz	
Self Resonant Frequency [Typ.]	38MHz	
Q [Min.]	30 at 1MHz	
Q [Typ.]	45 at 1MHz	

Other		
Operating Temp. Range (Including Self-Temp. Rise)	-40 to 85°C	
Caldarian Mathad	Reflow	
Soldering Method	Iron Soldering	
AEC-Q200	NO	
Packing	Embossed (Plastic)Taping [180mm Reel]	
Package Quantity	2000pcs	
Weight	0.014g	

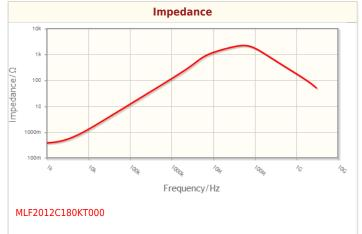
[!] Images are for reference only and show exemplary products.

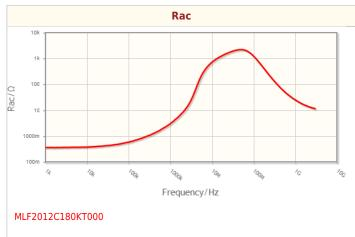
[!] This PDF document was created based on the data listed on the TDK Corporation website.

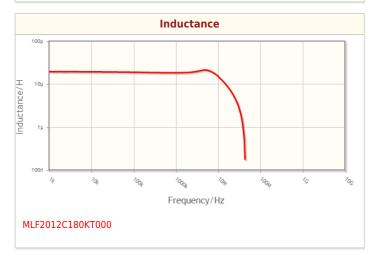
 $^{! \ \}mbox{All specifications}$ are subject to change without notice.

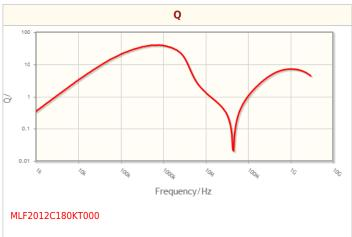
RoHS Reach Halogen Free Pb Free

Characteristic Graphs(This is reference data, and does not guarantee the products characteristics.)









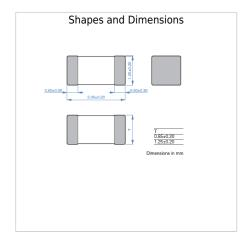
[!] Images are for reference only and show exemplary products.


[!] This PDF document was created based on the data listed on the TDK Corporation website.

[!] All specifications are subject to change without notice.

RoHS Reach Halogen Free Pb Free

Associated Images





[!] Images are for reference only and show exemplary products.

[!] This PDF document was created based on the data listed on the TDK Corporation website.

 $^{! \ \}mbox{All specifications}$ are subject to change without notice.