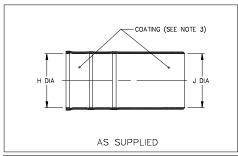
Thermofit Molded Parts Specification Control Drawing Limited Distribution

Part Number : 202D1XX-25/225 Description : Boot, Straight, With Lips

NOTES

- 1. All dimensions are in $\frac{\text{incres}}{[\text{millimeters}]}$
- 2. Dimensions appearing in table are as follows:
 - a As Supplied
 - b After Unrestricted Recovery
- Coating is optional. As supplied dimensions appearing in table are for uncoated parts. When coating is added, entry diameters will be reduced by .06 max.

 On sizes 202D121 thru 202D153 parts only have 2 lips.



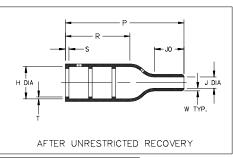


TABLE OF DIMENSIONS											
PART	н		J		Р	R	s	Т	JO	w	
NUMBER	Min	Max	Mîn	Max	±10%	Ref	Ref	Ref	±10%	±20%	
	a	ь	a	ь	ь	ь	ь	ь	ь	ь	
202D121-25/225	.92	.41	.92	.22	1.50	.83	.12	.04	.40	.07	
	[23,3]	[10,5]	[23,3]	[5,6]	[38,1]	[21,1]	[3,0]	[1,0]	[10,2]	[1,78]	
202D132-25/225	1.12	.56	1.12	.26	2.16	1.09	. <u>12</u>	.04	.65	.07	
	[28,4]	[14,3]	[28,4]	[6,6]	[54.9]	[27.7]	[3,0]	[1,0]	[16,5]	[1,78]	
202D142-25/225	1.22	.70	1.22	.28	2.63	1.39	. <u>12</u>	. <u>04</u>	.70	.08	
	[31,0]	[17,8]	[31,0]	[7,2]	[66,8]	[35,3]	[3,0]	[1,0]	[17,8]	[2,03]	
202D153-25/225	1.42	.88	1.42	. <u>33</u>	3.15	1.63	.12	.04	.82	<u>.08</u>	
	[36,0]	[22,4]	[36,0]	[8,4]	[80,0]	[41,4]	[3,0]	[1,0]	[20,8]	[2,03]	
202D163-25/225	1.68	1.11	1.68	.39	4.08	2.22	.12	. <u>065</u>	.97	.09	
	[42,7]	[28,2]	[42,7]	[9,9]	[103,6]	[56,4]	[3,0]	[1,65]	[24,6]	[2,29]	
202D174-25/225	2.04	1.38	2.04	.62	<u>5.13</u>	2.54	.12	. <u>065</u>	1.56	.13	
	[51,8]	[35,1]	[51,8]	[15,8]	[130,3]	[64,5]	[3,0]	[1,65]	[39,6]	[3,3]	
202D185-25/225	2.60	1.75	2.60	.80	6.50	3.31	.12	. <u>08</u>	1.90	.16	
	[66,0]	[44,5]	[66,0]	[20,4]	[165,1]	[84,1]	[3,0]	[2,0]	[48,3]	[4,06]	
202D196-25/225	3.22	2.27	3.22	1.00	7.00	3.75	.12	. <u>08</u>	1.88	<u>.16</u>	
	[81,7]	[57,6]	[81,7]	[25,4]	[177 ,8]	[95,3]	[3,0]	[2,0]	[47,8]	[4,06]	

Revision: B Date: 4/21/99

Part Number : 202D1XX-25/225


Part Number : 202D1XX-25/225

Description: Boot, Straight, With Lips

Description: Boot, Straight, With Lips

Thermofit Molded Parts Specification Control Drawing Limited Distribution

COMPATABILITY CHART										
MATERIAL DASH NO.	MATERIAL DESCRIPTION	RT SPEC	COATING SLASH NO.	COATING S NO.	COATING DESCRIPTION					
-25	Elastomer, Fluid Resistant	RT-1325	/225	S-1206	Adhesive					



THIS DRAWING IS SUBJECT TO CHANGE WITHOUT NOTICE; CONSULT YOUR NEAREST FIELD REPRESENTATIVE FOR CURRENT REVISION

Raychem

RAYCHEM CORPORATION 300 CONSTITUTION DRIVE MENLO PARK, CALIFORNIA 94025

Part Number : Revision: B 202D1XX-25/225 Date: 4/21/99 Description: Boot, Straight, With Lips

CAD FILE MP99083

Mouser Electronics

Authorized Distributor

Click to View Pricing, Inventory, Delivery & Lifecycle Information:

<u>TE Connectivity</u>: 202D121-25/225-0