



DESK CASES



The OKW desk case range covers many different fields of application. In laboratories or in industry. As a control panel for control functions. Or as intercom equipment.

Choose a case that will fully meet your specific requirements concerning tilt and size of the control panel.

Easy and time-saving mounting of PCBs with moulded support pillars.

The rear section is raised giving space for easy installation of cable grommets and plug connectors.

We perform low-cost machining of the aluminium front panels according to your specific requirements.



MODIFICATIONS AS PER CUSTOMER'S REQUIREMENTS

See pages 216-219.

DESK CASE 138



DESIGN

Two-part case with closed top. Control area recessed by 0.8 mm.

Fastening pillars for PCBs or keyboards in the top and base.

Case parts are assembled by 4 self-tapping screws.





Suitable for numerical keypads and membrane keyboards.

STANDARD COLOURS

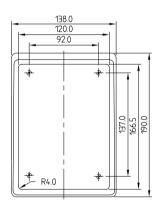
Off-white, RAL 9002. Black, RAL 9005. Please refer to colour chart on page 220.

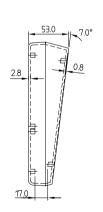
SPECIAL COLOURS

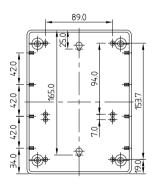
Any desired colour.

MATERIAL

ABS (UL 94 HB). Also available in other materials on request. Please refer to the specifications on pages 221-223.







Outside dim. in mm			Colour	Part No.
W	D	H		
138	190	53 / 32	off-white	A 05 14 007
138	190	53 / 32	black	A 05 14 009



DESK CASE 190, 190F, 190H

Wide range of applications as desk-top cases. Fine textured surface.

STANDARD COLOURS

DESK CASE 190: Off-white, RAL 9002. Black, RAL 9005. DESK CASE 190 F / H: Top part off-white, RAL 9002, base part pebble grey, RAL 7032. Please refer to colour chart on page 220.


SPECIAL COLOURS

Any desired colour.

MATERIAL

ABS (UL 94 HB). Also available in other materials on request. Please refer to the specifications on pages 221-223.





DESIGN

Two-part case, range of 3 different versions. Screw pillars in the base part and guide ridges for horizontal and vertical mounting of PCBs. Front panel as accessory. Case parts are assembled by 4 self-tapping screws.

VERSION I

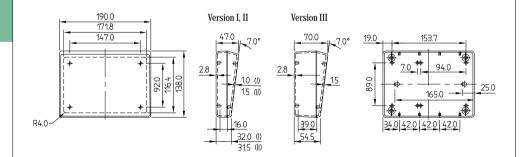
DESK CASE 190 With closed top part. Control area recessed by 1.0 mm.

VERSION II

DESK CASE 190 F Top prepared for front panel mounting. Flat base.

VERSION III

DESK CASE 190 H Top for front panel mounting. Higher base.



Part No.		utsid				
	W		D	H		
A 05 19 007	190 19	90	138	47/32	off-white	
A 05 19 009	19	90	138	47/32	black	MODIFICATIONS
A 90 86 265	190 F 19	90	138	47 / 31,5	off-white / pebble grey	AS PER
A 90 86 365	190 H 19	90	138	70 / 54,5	off-white / pebble grey	CUSTOMER'S
	ACCESSORIES	5	REQUIREMENTS			
	Article	Ve	ersion (for	desk cases	190 F and H only)	
A 91 86 001	Front panel matt anodized aluminium 16				m 161,5 x 106 x 1,5 mm (screws supplied with case)	See pages 216-219.

DESK CASE 220

DESIGN

Two-part case. Matt anodized aluminium front panel available as accessory. Fastening pillars with brass bushes (M3) for mounting PCBs in the base. Raised rear area to accommodate plugs.

ASSEMBLY

Case parts are assembled by 4 threaded screws.





For measuring and control equipment. With space for large assemblies.

STANDARD COLOURS

Top part off-white, RAL 9002, base part pebble grey, RAL 7032. Please refer to colour chart

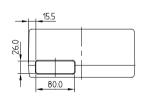
SPECIAL COLOURS

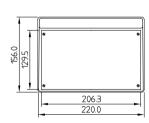
on page 220.

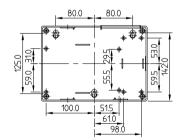
Any desired colour.

MATERIAL

High-impact polystyrene (UL 94 HB). Also available in other materials on request. Please refer to the specifications on pages 221-223.







MODIFICATIONS AS PER CUSTOMER'S REQUIREMENTS

	_	_	٠	• •	-		_	•	٠
See	pa	ıge	s	2	16	-21	9.		

CASE			
Outsid	e dim. in	mm	Colour-combination
W	D	H	
220	156	100 / 52	off-white / pebble grey
ACCE	SSORIE	2	

Article Version

Front panel matt anodized aluminium 205,5 x 129,4 x 1,5 mm (screws supplied with case) Part No.



COMBI DESK CASE F/H

Flat, modern styling. Versatile in use.

Particularly applicable for control equipment and mounting of keyboards.

Version with attachment for digital readouts, measuring equipment, encoders etc.


STANDARD COLOURS

Top part off-white, RAL 9002, base part pebble grey, RAL 7032.

Please refer to colour chart on page 220.

MATERIAL

High-impact polystyrene (UL 94 HB). Also available in other materials on request. Please refer to the specifications on pages 221-223.




DESIGN

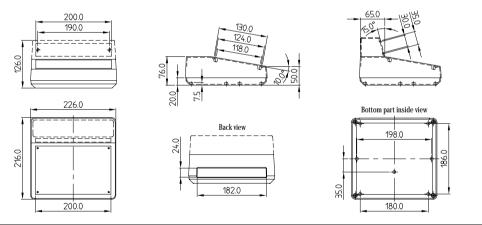
Case with matt anodized aluminium front panel. The base part has fastening pillars with inserts M3 for the mounting of PCBs. Raised panel at the rear for cable grommets and plug mounting.

ASSEMBLY

Case parts are assembled by 4 threaded screws. The attachment will snap into the top of the assembly.







	CASE						
Part No.	Version	Outside dim. in mm			Colour-combination		
		W	D	H			
A 90 84 165	F	228	216	76 / 50	off-white / pebble grey		
A 90 85 165	H	228	216	126 / 50	off-white / pebble grey		
	ACCESSOR	IES					
	Article		Version				
A 91 84 001	Front panel		matt anodized aluminium 200 x 130 x 1,5 mm (screws supplied with case)				
A 91 85 001	Front panel		matt anodized aluminium 200 x 35 x 1,5 mm (screws supplied with case)				

MODIFICATIONS AS PER CUSTOMER'S REQUIREMENTS See pages 216-219.