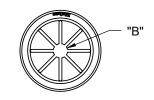
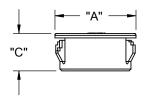
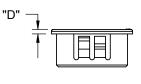
PART NO.	MAX PANEL THICKNESS	HOLE DIA.	HEAD DIAMETER "A"±.020	TO ACCOMMODATE BUNDLE DIA. "B" REF	OVERALL HEIGHT "C"±.010	"D"
PGSD-1		.500±.002 [12.7±0.05]	.600 [15.2]	.312 [7.9]		
PGSD-2	.062 [1.57]	.625±.002 [15.9±0.05]	.729 [18.5]	.437 [11.1]	.250 [6.4]	.063 [1.6]
PGSD-3		.750±.002 [19.05±0.05]	.844 [21.4]	.500 [12.7]	.250 [6.4]	
PGSD-4		.875±.002 [22.2±0.05]	.937 [23.8]	.560 [14.2]		
PGSD-5		.500±.002 [12.7±0.05]	.600 [15.2]	.312 [7.9]	.385 [9.8]	.041 [1]
PGSD-6		.625±.002 [15.9±0.05]	.729 [18.5]	.437 [11.1]	.406 [10.3]	.063 [1.6]
PGSD-7	.125 [3.2]	.750±.002 [19.05±0.05]	.844 [21.4]	.500 [12.7]	.390 [9.9]	.047 [1.2]
PGSD-8		.875±.002 [22.2±0.05]	.937 [23.8]	.560 [14.2]		
PGSD-9		1.000±.002 [25.4±0.05]	1.063 [27]	.750 [19.1]	.453 [11.5]	.063 [1.6]
PGSD-10		1.375±.002 [34.9±0.05]	1.490 [37.8]	1.000 [25.4]		
PGSD-11		1.500±.002 [38.1±0.05]	1.609 [40.9]	1.062 [27]	.450 [11.43]	.059 [1.5]













NOTES:

- 1. MATERIAL: NYLON 6/6 UL 94 V-2 (RMS-01)
- 2. COLOR: BLACK.
- COLOR WHITE AVAILABLE BY SPECIAL ORDER ONLY.
- 3. PARTS MAY APPEAR WITH ONE OR TWO LOCKING MECHANISMS PER SIDE.
- 4. ALTERNATE UNITS FOR REFERENCE ONLY.

			WEBBED SNAP IN GROMMET						⊕ E=∃ DWG IN		
			CREATED USING SOLIDWORKS FILE #: PGSD			DWN: S.K.	APP: S.K.		FINAL		
			TOLERANCES UNLESS NOTED	SHEET:	1 OF 1	SHEET SIZE: A	DT: 03/05/08	CHKD: S.J.		PART#	PRINT TYPE
			.XX=±.010 .XXX=±.005	RE: RICHCO, INC.		RICHCO, INC.		CE	EE TABLE	TYPE	
RELEASED FOR PRODUCTION	SK	02/24/09	FRAC.=±1/64				ENG@RICHCO-INC.COM		OE	E IADLE	(CA)
DESCRIPTION	DN ENGR. D.		ANG.=±1°			(773) 539-4060				-	

Mouser Electronics

Authorized Distributor

Click to View Pricing, Inventory, Delivery & Lifecycle Information:

Essentra:

PGSD-11 PGSD-6 PGSD-1 PGSD-10 PGSD-2 PGSD-3 PGSD-4 PGSD-5