# 3mm (T1) Package Discrete LED GREEN, Ultra Bright



#### 3SUGC-X

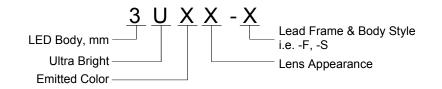
- Industry Standard 3mm (T1) Package
- RoHS Compliant
- Water Clear Lens
- Available in Flange (F) and Shouldered (S) Lead Frame styles
- Up to 300 mcd Luminous Intensity at 20 mA
- Ideal for Back Lighting, Status Indication, and Display
- Recommended for Bivar Flexible Light Pipe assemblies



Bivar 3mm T1 Package Ultra Bright LED is ideal for those applications where intensive ambient lighting exists such as Back Lighting, Signage, and Sunlight Readable applications. Bivar offers water clear LED lens for maximum light output. The Flanged LED is ideal for Panel Mount Clip & Ring assemblies. The Shouldered Lead frame LED is ideal for vertical spacer assemblies without lead bends and also has a built in strain relief feature which is ideal for right angle holder assemblies that require lead bends.

| Part Number | Material | Emitted Color | Peak. Wavelength<br>λp(nm) TYP. | Lens Appearance | Viewing Angle |  |  |
|-------------|----------|---------------|---------------------------------|-----------------|---------------|--|--|
| 3SUGC-F     | AlGaInP  | GREEN         | 570nm                           | Water Clear     | 20°           |  |  |
| 3SUGC-S     | AlGainF  | GREEN         | 5701111                         | Water Clear     | 30°           |  |  |

#### **Part Number Designation**



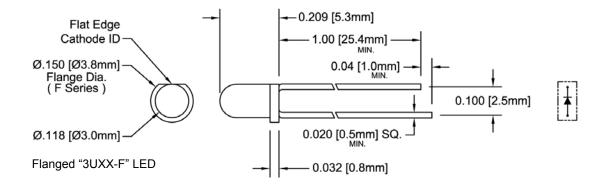


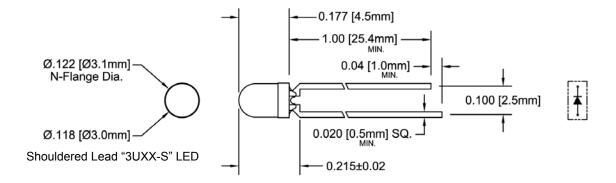
Bivar reserves the right to make changes at any time without notice.



ぐだだだだだだだだだだだだだだだだ

# **Outline Dimensions**





| Recommended Mounting                      |
|---|
| Hole Size = $\emptyset.032^{+.003}_{002}$ |

**Outline Drawings Notes:** 

- 1. All dimensions are in inches [millimeters].
- 2. Standard tolerance:  $\pm 0.010$ " unless otherwise noted.
- 3. Tolerance of overall epoxy outline:  $\pm 0.020"$  unless otherwise noted. 4. Epoxy meniscus may extend to 0.060" max.

Bivar reserves the right to make changes at any time without notice



# **Absolute Maximum Ratings**

 $T_A = 25^{\circ}C$  unless otherwise noted

| Power Dissipation  | 100 mW       |  |  |  |  |
|--|--------------|--|--|--|--|
| Forward Current ( DC )   | 30 mA        |  |  |  |  |
| Peak Forward Current <sup>1</sup>  | 150 mA       |  |  |  |  |
| Reverse Voltage  | 5 V          |  |  |  |  |
| Operating Temperature Range  | -25 ~ +85°C  |  |  |  |  |
| Storage Temperature Range  | -30 ~ +100°C |  |  |  |  |
| Lead Soldering Temperature ( 3 mm from the base of the epoxy bulb ) $^2$ | 260°C        |  |  |  |  |
| Nates 4, 40% Duty Quela Dulas Width < 0.4 mass                           |              |  |  |  |  |

Notes: 1. 10% Duty Cycle, Pulse Width  $\leq$  0.1 msec. 2. Solder time less than 5 seconds at temperature extreme.

# **Electrical / Optical Characteristics**

 $T_A = 25^{\circ}C \& I_F = 20 \text{ mA}$  unless otherwise noted

| Part Number | Forward<br>Voltage (V) <sup>1</sup> |         | Recommend<br>Forward<br>Current (mA) |     | Reverse<br>Current<br>(µA) | Dominant<br>Wavelength (nm) <sup>2</sup> |     | Luminous<br>Intensity Iv (mcd) |     |     | Viewing<br>Angle<br>2 O ½<br>(deg) |     |     |     |
|-------------|-------------------------------------|---------|--------------------------------------|-----|----------------------------|--|-----|--------------------------------|-----|-----|------------------------------------|-----|-----|-----|
|             | MIN                                 | TYP     | MAX                                  | MIN | TYP                        | MAX                                      | MAX | MIN                            | TYP | MAX | MIN                                | TYP | MAX | TYP |
| 3SUGC-F     | /                                   | 2.1 2.4 | 2.4                                  | /   | 20                         | /  | 100 | /                              | /   | /   | /                                  | 300 | /   | 20  |
| 3SUGC-S     |                                     |         | 2.4                                  |     |                            |  |     | /                              | /   | /   | /                                  | 300 | /   | 30  |

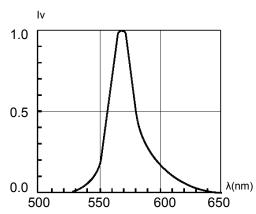
Notes: 1. Tolerance of forward voltage : ±0.05V. 2. Tolerance of dominant wavelength : ±1.0nm.

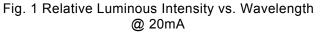
Bivar reserves the right to make changes at any time without notice.



# **Typical Electrical / Optical Characteristics**

 $T_A = 25^{\circ}C$  unless otherwise noted





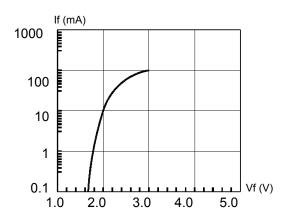
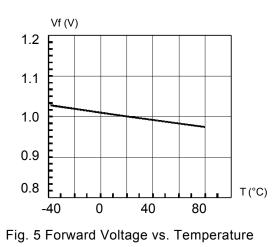


Fig. 3 Forward Current vs. Forward Voltage



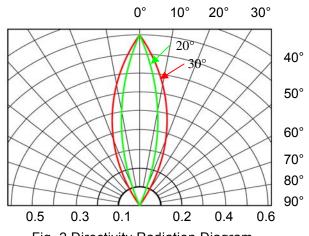


Fig. 2 Directivity Radiation Diagram

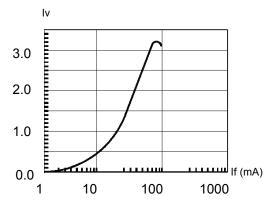
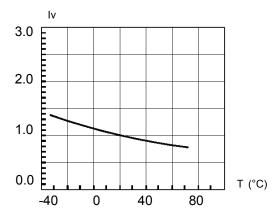
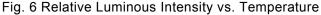


Fig. 4 Relative Luminous Intensity vs. Forward Current Normalize @ 20 mA

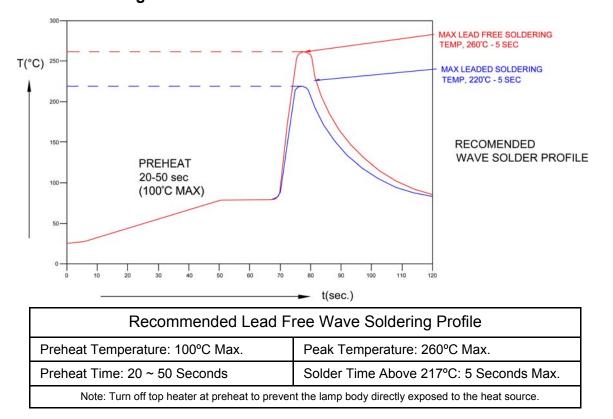




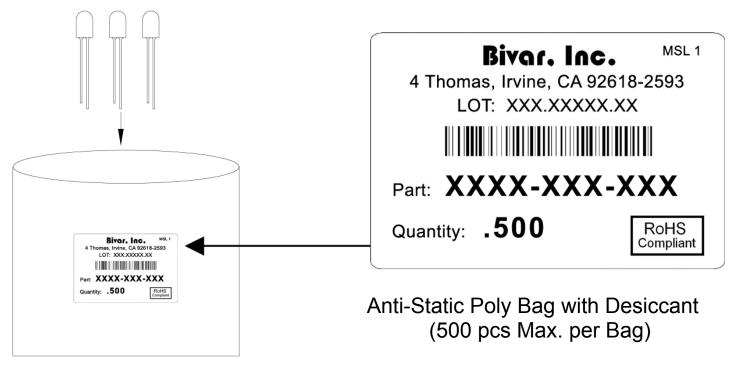
ivar reserves the right to make changes at any time without notice.



#### **Recommended Soldering Conditions**



#### Packaging and Labeling Plan



Bivar reserves the right to make changes at any time without notice.

### **Mouser Electronics**

Authorized Distributor

Click to View Pricing, Inventory, Delivery & Lifecycle Information:

BIVAR: 3SUGC-F 3SUGC-S