

APPROVAL SHEET

RFBLN Series – 2520(1008)- RoHS Compliance

MULTILAYER CERAMIC BALUN TRANSFORMER

Halogens Free Product

430 ~ 510 MHz Working Frequency

P/N: RFBLN2520090YC3T10

*Contents in this sheet are subject to change without prior notice.

FEATURES

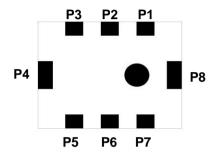
- 1. Miniature footprint: 2.50 X 2.00 X 0.95 mm³
- 2. Low Insertion Loss
- 3. LTCC process

APPLICATIONS

1. 430~510 MHz working frequency

CONSTRUCTION

Top view



PIN	Connection	PIN	Connection
1	Unbalance port	5	DC Feed
2	GND	6	Balance port
3	NC	7	Balance port
4	GND	8	GND

DIMENSIONS

Figure	Symbol	Dimension (mm)
L	L	2.5 ± 0.20
	W	2.0 ± 0.20
Top view ≥	Т	0.95 ± 0.15
	Α	0.50 ± 0.15
Side view Side view	В	0.30 ± 0.15
	С	0.30 ± 0.15
Pottom visus	D	0.60 ± 0.15
Bottom view	E	0.25 ± 0.15
	F	0.25 ± 0.15
	G	0.50 ± 0.15



ELECTRICAL CHARACTERISTICS

RFBLN2520090YC3T10	Specification		
Frequency range	430 ~ 510 MHz		
Insertion Loss	1.5 dB max. at +25 $^{\circ}$ C 1.7 dB max. at -40 ~ +85 $^{\circ}$ C		
Attenuation	40 dB min. @ 860~1020 MHz		
Attenuation	45 dB min. @ 1290~1530 MHz		
Phase Difference	180° ± 10°		
Amplitude balance	2 dB max.		
VSWR	2.0 max.		
Impedance	50 Ω		
Impedance (Balance) Conjugate matching to TI CC1310			
Moisture sensitivity levels	LEVEL 1 (Refer to : IPC/JEDEC J-STD-020)		

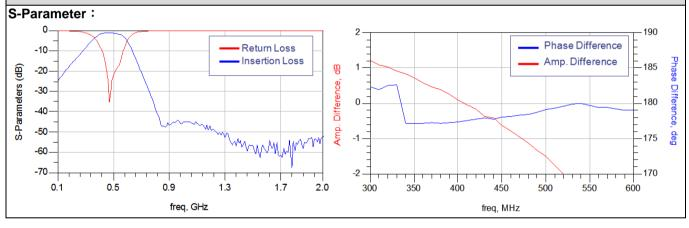
Operating & Storage Condition (Component)

Operation Temperature Range: -40 \sim +85 $^{\circ}$ C Storage Temperature Range: -40 \sim +85 $^{\circ}$ C

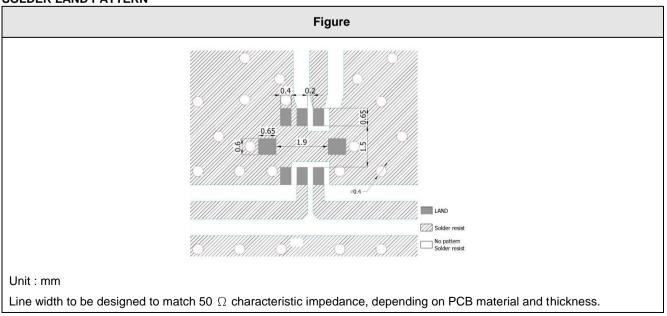
Storage Condition before Soldering (Included packaging material)

Storage Temperature Range: $+5 \sim +40$ °C Humidity: 30 to 70% relative humidity

TYPICAL ELECTRICAL PERFORMANCE



SOLDER LAND PATTERN





RELIABILITY TEST

Test item	Test condition / Test method	Specification
Solderability	*Solder bath temperature : 235 ± 5°C	At least 95% of a surface of each terminal
JIS C 0050-4.6	*Immersion time : 2 \pm 0.5 sec	electrode must be covered by fresh solder.
JESD22-B102D	Solder : Sn3Ag0.5Cu for lead-free	
Leaching (Resistance to dissolution of metallization) IEC 60068-2-58	*Solder bath temperature : $260 \pm 5^{\circ}\text{C}$ *Leaching immersion time : $30 \pm 0.5 \text{ sec}$ Solder : SN63A	Loss of metallization on the edges of each electrode shall not exceed 25%.
Resistance to soldering heat JIS C 0050-5.4	*Preheating temperature : 120~150℃, 1 minute.	No mechanical damage. Electrical specification shall satisfy the
	*Solder temperature : 270±5°C *Immersion time : 10±1 sec Solder : Sn3Ag0.5Cu for lead-free Measurement to be made after keeping at room temperature for 24±2 hrs	descriptions in electrical characteristics under the operational temperature range within -40 ~ 85°C. Loss of metallization on the edges of each electrode shall not exceed 25%.
Drop Test JIS C 0044 Customer's specification.	*Height: 75 cm *Test Surface: Rigid surface of concrete or steel. *Times: 6 surfaces for each units; 2 times for each side.	No mechanical damage. Electrical specification shall satisfy the descriptions in electrical characteristics under the operational temperature range within -40 ~ 85°C.
Vibration JIS C 0040	*Frequency: 10Hz~55Hz~10Hz(1min) *Total amplitude: 1.5mm *Test times: 6hrs.(Two hrs each in three mutually perpendicular directions)	No mechanical damage. Electrical specification shall satisfy the descriptions in electrical characteristics under the operational temperature range within -40 ~ 85°C.
Adhesive Strength of Termination JIS C 0051- 7.4.3	*Pressurizing force : 5N(≤0603) ; 10N(>0603) *Test time : 10±1 sec	No remarkable damage or removal of the termination.
Bending test JIS C 0051- 7.4.1	The middle part of substrate shall be pressurized by means of the pressurizing rod at a rate of about 1 mm/s per second until the deflection becomes 1mm/s and then pressure shall be maintained for 5±1 sec. Measurement to be made after keeping at room temperature for 24±2 hours	No mechanical damage. Electrical specification shall satisfy the descriptions in electrical characteristics under the operational temperature range within -40 ~ 85°C.

7 pprovar oncot		
Temperature cycle JIS C 0025	 30±3 minutes at -40°C±3°C, 10~15 minutes at room temperature, 30±3 minutes at +85°C±3°C, 10~15 minutes at room temperature, Total 100 continuous cycles Measurement to be made after keeping at room temperature for 24±2 hrs 	No mechanical damage. Electrical specification shall satisfy the descriptions in electrical characteristics under the operational temperature range within -40 ~ 85°C.
High temperature JIS C 0021	*Temperature: 85°C±2°C *Test duration: 1000+24/-0 hours Measurement to be made after keeping at room temperature for 24±2 hrs	No mechanical damage. Electrical specification shall satisfy the descriptions in electrical characteristics under the operational temperature range within -40 ~ 85°C.
Humidity (steady conditions) JIS C 0022	*Humidity: 90% to 95% R.H. *Temperature: 40±2°C *Time: 1000+24/-0 hrs. Measurement to be made after keeping at room temperature for 24±2 hrs % 500hrs measuring the first data then 1000hrs data	No mechanical damage. Electrical specification shall satisfy the descriptions in electrical characteristics under the operational temperature range within -40 ~ 85°C.
Low temperature JIS C 0020	*Temperature : -40°C±2°C *Test duration : 1000+24/-0 hours Measurement to be made after keeping at room temperature for 24±2 hrs	No mechanical damage. Electrical specification shall satisfy the descriptions in electrical characteristics under the operational temperature range within -40 ~ 85°C.

SOLDERING CONDITION

Typical examples of soldering processes that provide reliable joints without any damage are given in Fig 2,

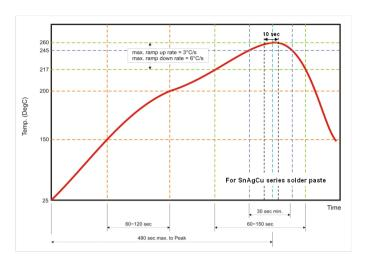


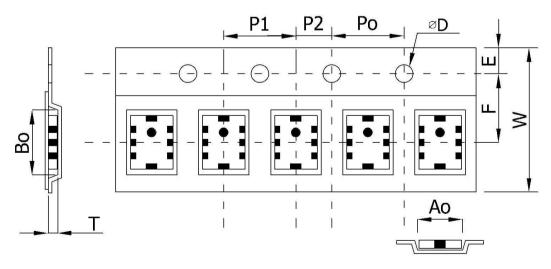
Fig 2. Infrared soldering profile

ORDERING CODE

RF	BLN	252009	0	Υ	C3T10
Walsin	Product Code	Dimension code	Unit of	Application	Specification
RF device	BLN: BALUN	Per 2 digits of Length,	dimension	Y: 430~510 MHz	Design code
		Width, Thickness:	0 : 0.1 mm		
		e.g. :	1 : 1.0 mm		
		252009 =			
		Length 25,			
		Width 20,			
		Thickness 09			

Minimum Ordering Quantity: 2000 pcs per reel.

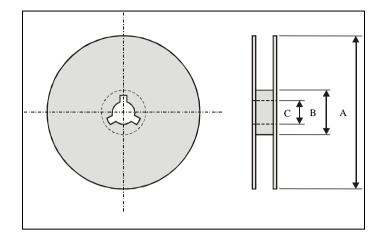
PACKAGING



Plastic Tape specifications (unit :mm)

Index	Ao	Во	ΦD	T	W
Dimension (mm)	2.27 ± 0.05	2.74 ± 0.05	1.5± 0.1	1.18± 0.05	8.00 ± 0.10
Index	Е	F	Po	P1	P2
Dimension (mm)	1.75 ± 0.10	3.50 ± 0.05	4.00 ± 010	4.00 ± 0.10	2.00 ± 0.05

Reel dimensions



Index	Α	В	С
Dimension (mm)	Ф178.0	Ф60.0	Ф13.0

Taping Quantity:2000 pieces per 7" reel

CAUTION OF HANDLING

Limitation of Applications

Please contact us before using our products for the applications listed below which require especially high reliability for the prevention of defects, which might directly cause damage to the third party's life, body or property.

- (1) Aircraft equipment
- (2) Aerospace equipment
- (3) Undersea equipment
- (4) Medical equipment
- (5) Disaster prevention / crime prevention equipment
- (6) Traffic signal equipment
- (7) Transportation equipment (vehicles, trains, ships, etc.)
- (8) Applications of similar complexity and /or reliability requirements to the applications listed in the above.

Storage condition

- (1) Products should be used in 6 months from the day of WALSIN outgoing inspection.
- (2) Storage environment condition.
 - Products should be storage in the warehouse on the following conditions.

■ Temperature : +5 to +40°C

Humidity : 30 to 70% relative humidity

- Don't keep products in corrosive gases such as sulfur. Chlorine gas or acid or it may cause oxidization of electrode, resulting in poor solderability.
- Products should be storage on the palette for the prevention of the influence from humidity, dust and son on.
- Products should be storage in the warehouse without heat shock, vibration, direct sunlight and so on.
- Products should be storage under the airtight packaged condition.

Mouser Electronics

Authorized Distributor

Click to View Pricing, Inventory, Delivery & Lifecycle Information:

Walsin:

RFBLN2520090YC3T10